# 2012-2014

# Official Rules of the BCA Pool League



# **OUR GOAL**

TO CREATE AND IMPROVE OPPORTUNITIES FOR POOL PLAYERS OF ALL ABILITIES THROUGH FAIR GOVERNANCE AND EQUITABLE POLICIES.

Effective June 1, 2012 BCA Pool League 2041 Pabco Road Henderson, NV 89011 (702) 719-7665

www.playbca.com

Copyright 2012 BCA Pool League

# A Message from Mark Griffin

Welcome to the 2012-2014 edition of the Official Rules of the BCA Pool League (BCAPL).

Our organization has received widespread praise for having the most detailed and clear set of rules in the industry. Comments from players, officials and league operators are overwhelmingly in favor of our approach to presenting rules that guarantee consistency in enforcement throughout all league competition and tournaments. Mike Shamos, resident rules guru for Billiards Digest and one of pool's most respected individuals, wrote:

"The Official Rules of the BCA Pool League are the most extensive set of rules in history, and for the first time they are accompanied by interpretive decisions. The "Applied Rulings" section deserves serious study. It is of course impossible to write a rule set that deals with every conceivable happenstance. Even the USGA rules don't try to do that. referees and tournament directors must be guided by interpretations so they can make intelligent rulings when new situations arise. I'm not declaring their rules to be perfect, but they try to be. The rules themselves and their interpretations have been given a great deal of thought, and the reasoning behind them is not hidden but is right there on the page. They're also based on a great deal of experience with problems that surfaced in actual league situations. They don't make the mistake of sacrificing the integrity of the game just to keep down the number of disputes that arise, which is a flaw endemic to league rules generally. \_I have the feeling that because of their logic the BCAPL rules just may become the dominant rules of the game."

We are very flattered by Mr. Shamos' remarks, and hope that you will also see the merit of our product. Remember, this is your book. There are over 60,000 players and league operators – without you, there would not be a BCAPL. Thanks to each of you for your loyalty and support!

Mark Griffin CEO Cue Sports International / BCA Pool League

# **TABLE OF CONTENTS**

| TABLE OF CONTENTS  | ECS                    |
|--|------------------------|
| EQUIPMENT SPECIFICATIONS1                                | EQUIPMENT<br>AND SPECS |
| DEFINITIONS AND DIAGRAMS5                                | DEFS &                 |
| GENERAL RULES18  | GENERAL<br>RULES       |
| 8-BALL37   | 8-BALL                 |
| 9-BALL41   | 9-BALL                 |
| 10-BALL44  | 10-BALL                |
| ONE POCKET47   | ONE                    |
| 14.1 CONTINUOUS50  | 14.1                   |
| BANK POOL55  | BANK                   |
| WHEELCHAIR RULES58                                       | WHEELCHAIR<br>RULES    |
| REFERES, EVENT OFFICIALS, AND ADMINISTRATIVE AUTHORITY60 | REFEREES               |
| APPLIED RULINGS67  | APPLIED<br>RULINGS     |
| TABLE OF VIOLATIONS AND FOULS103                         | ABLE OF<br>FOULS       |
| TOURNAMENT RESULTS104                                    | TOURNEY T              |

# **Editor's Notes and Acknowledgements**

Changes in the text that are significant rule changes from the 2010-2011 edition are shaded. New Applied Rulings are also shaded. Other changes in wording from previous editions have been made to improve clarity. Those changes are not highlighted since they do not affect the substance or intent of the previous edition.

The notation "(AR p. xx)" appears after rules that have Applied Rulings associated with them. The page number is where you will find the Applied Ruling.

The editors would like to express their thanks to Mark Griffin for his support, and to the players, league operators and referees whose comments and contributions throughout the past year are reflected in the ongoing evolution of the BCAPL Rules.

We encourage all of you to continue to offer comments and suggestions. The best way to have your voice heard is to send a detailed e-mail to Bill Stock at bill@playcsipool.com. Please use "Rules Comments" as your subject line. Because of the volume of correspondence, please do not offer your comments by phone.

# **Editor**

Bill Stock, BCAPL Rules Administrator and Director of Referees

# **Technical Editors**

Buddy Eick, BCAPL National Head Referee and Director of Referee Training Ken Shuman, (Title), BCAPL National Senior Referee

To maintain a gender-neutral presentation, the singular possessive pronoun forms "their", "they" and "them" are used throughout the rules.

# **BCAPL Statement of Principles**

These are principles that the BCAPL believes in, promotes, and uses to develop The Official Rules of the BCA Pool League. They are published here to help players, officials and administrators understand what the BCAPL believes comprises the spirit of the game. They are general statements and are not part of the rules themselves. However, if a situation occurs for which there is not specific guidance in the BCAPL rules, Administrative Authorities may look to these principles to assist them in making an appropriate decision.

- > Every player, referee, event official, tournament director and league operator should have the freedom of open and equal access to the BCAPL Rules, Applied Rulings and event regulations.
- Despite the "player responsibility" clause of Rule 1-1, it is more important that the game be decided by the players' pool-playing ability than by their knowledge of the rules. Therefore, upon request and within the guidelines of the rules, referees will assist players whenever asked, including helping players understand the rules and their application. However, players' ignorance of the rules is never a defense against any penalties that they may incur under them.
- ➤ The BCAPL rules are for every player, regardless of talent, skill, experience or knowledge. Whether you are a first-time player or a seasoned professional, if you learn the BCAPL rules and follow them faithfully, they will help guide you to an enjoyable and fair experience. Similarly, no player may use their stature, level of experience, or knowledge to claim, impose, or gain an unfair advantage by improperly manipulating, circumventing or evading the BCAPL rules or event regulations.
- We believe that the rules can never be too detailed, and that they should cover as many situations as possible. The BCAPL will make every attempt to provide as much information as possible to help ensure the uniform and consistent enforcement of the rules.
- ➤ BCAPL referees are enforcers of rules not legislators. No BCAPL referee makes any final policy decisions regarding the content or effect of the BCAPL Rules. All official interpretations and Applied Rulings are made by the BCAPL National Office and are solely their responsibility. In unusual situations, referees, whenever possible, must first look to the Administrative Authority for guidance before making a ruling. (See BCAPL Rules 9-5-3 and 9-5-4.)
- > There are some significant differences between <u>The Official Rules of the BCA Pool League</u> and other sets of billiards rules. Those differences are not accidental or unintended. It is improper to use any other set of rules as a reference or as guidance in reaching a resolution to any situation in BCAPL play.
- Players should not be penalized under the rules for situations or events over which they have absolutely no control.
- Luck is an inherent part of all sports, games and competition. It is neither possible nor desirable to use the rules to legislate all luck out of the game.

# A Note about Sportsmanship and Communication

Good sportsmanship lies at the heart of any endeavor involving competition. In many games of pocket billiards, players meet on the table in a contest that takes place in an environment that is unique in sports in one significant aspect - players are often required to tell each other exactly what is about to happen and what their intentions are *before* they act.

Any experienced referee or tournament director will tell you that many of the problems they have faced involving controversy between players could have been prevented if the players had been communicating effectively. Far too many disputes involve nothing more than whether or not a safety was declared or which pocket or ball was called.

The difficulty can often be traced to players who simply do not practice good and polite communication at the table. We designed The BCAPL rules to reduce the number of disputes. However, it is impossible to control the issue completely with rules and referees. The solution lies with you – the players.

We encourage you to dedicate yourself to open, friendly and polite communication during your match:

- > When you are at the table, pay attention to how your shot appears. If you think there is a chance that your opponent might not understand your intentions, please call the shot.
- When you do call shots, please do so clearly. It is preferable to face your opponent and make eye contact. If you do call a shot by gesture, make a clear and definite motion indicating both ball and pocket.
- When you are in the chair, you should pay attention to the game and to your opponent. Communication is a two way street! If your opponent is telling you what they intend to do, listen carefully and clearly acknowledge that you understand. If you do not understand, get clarification.
- > Do not let personality conflicts affect your efforts at communication. It does not matter how you feel about your opponent you must always commit yourself to open and civil conversation and communication during your match.

Remember that your opponent has the right to know what you are doing while you are at the table. If you do not want to stop and answer questions, you can prevent that by communicating freely and clearly. As the person in the chair, you must remember that while you have the right to know what the shooter is attempting, you cannot interrupt them after they are down on a shot. If you sense a situation developing in which you might have a question, try to ask it early. At the same time, remember that you cannot use the requirement of communication in an unsportsmanlike manner. You should know what a clearly obvious shot is. Do not ask unnecessary questions in such a situation. See Applied Ruling 1-16 for guidance.

When playing call shot games, remember that shots defined as not obvious, and safeties,

<u>must</u> be explicitly called. **There are no exceptions under any circumstances**, regardless of how simple or obvious the shot may appear. There may be other types of shots that must be called as well, depending on the circumstances. Also, please be sure to communicate clearly with your opponent when playing a safety. The Rules and Applied Rulings have additional guidance for calling shots and safeties.

Good communication is simply good sportsmanship, which is required of all players. Please practice it faithfully and consistently. It will make the game more enjoyable for all of us.

# Significant Content Changes for the 2012-2014 Edition

**Equipment Specifications.** The restriction on use of phenolic tips for breaking has been temporarily removed. Section for mechanical bridges added.

**Definition of Obvious Shot.** Definition of "Not Obvious" expanded.

**Definition of Pocketed Ball** and **Applied Ruling – Pocketed Ball, Situation 1.** Final position of a ball touching both the bed of table and ball(s) in a full pocket is determined by the referee.

Rule 1-3. Penalties changed for some sections. Re-ordered to group items by penalty.

**Rule 1-7.** End of game defined, provides for application of unsportsmanlike conduct penalties after end of game or match.

**Rule 1-8 and 9-3.** Penalty for foul occurring between games specified. In team play, any member of offended team may call practice foul on opponent even if the opponent is involved in a game.

Rule 1-9. Penalty for violation specified.

Rule 1-15. Shot clock pauses for administrative stoppage, referee discretion to reset.

Rule 1-16. Prohibition against conditional statements added, penalty clarified.

**Rule 1-17.** New material concerning communication and responsibilities for calling safeties. Equal responsibility added to the player in the chair.

Rule 1-21. Accelerated penalty provided in case of willful pattern of fouls.

Rule 1-23 and 1-41. Rule 1-23 title expanded. Restrictions on who may call fouls expanded and clarified, coaching rules related to calling fouls clarified.

Rule 1-40. Penalty for deflecting cue ball on the break specified.

Rule 1-42. Responsibility of non-shooting player expanded and clarified.

Rule 1-45. Expands behavior identified as unsportsmanlike conduct. Allows accelerated progression of penalties.

Rule 1-47. Deleted requirement that a ball be suspended above bed of table before the rule takes effect.

**Rule 2-3-3.** The options for the offended player following an illegal break have changed. Accepting the table in position, or taking ball in hand if a foul also occurs, is no longer an option. The game cannot proceed until a legal break occurs by one player or the other.

Rule 2-8. Procedures for calling safeties changed and moved to General Rules 1-17 and

1-42.

Rule 4-2. 10-Ball rack: mandatory positions for 2-ball and 3-ball.

**Rule 4-6 and 4-7.** Safety play deleted from 10-Ball. After extensive and comprehensive analysis, it was determined that no strategic reason for calling a safety exists in light of the "opponent's option" provision of Rule 4-8. The change does not affect the intent of the 10-Ball rules, or the progress or strategy of the game. It is noted in this section to avoid confusion because of the complete deletion.

Rule 9-3. Expanded guidance for players and officials when faced with an uncertain judgment situation is now provided.

Rule 9-4. New guidance for referee's concerning when they may approach the table.

Applied Ruling 1-3 Situation 2. Ruling reversed.

Applied Ruling 1-9. Players using quick style must allow opponent time to request information.

Applied Ruling 1-23. Foul for picking up cue ball when not authorized described.

Applied Ruling 1-33 Situation 6. Ruling on initial motion of cue ball clarified.

Many new Applied Rulings have been added, and the Applied Ruling section should be entirely reviewed. Among the most significant are for the definitions of "Obvious Shot".

The list above contains the most significant changes, but may not be comprehensive. We recommend that you thoroughly review the General Rules, specific game rules, and the Applied Rulings to ensure that you have the best possible understanding of them.

# Significant Editorial Changes for the 2012-2014 Edition

The following changes were made to improve clarity or eliminate redundancy. No significant change in the content or intent of the rules occurred concerning these changes. New information is highlighted in the body of the rules. Minor editorial changes and information that has been simply relocated are not highlighted.

**Diagrams 1 through 8.** The diagrams are now embedded in the rules.

**Definition of Ball in Hand.** Second sentence eliminated – the information is already in Rule 1-36.

Definition of Referee Presiding. Added.

Rules 1-16 and 1-17. Re-numbered to 1-15 and 1-16.

Rule 1-16-2. Penalty for calling more than one ball clarified.

**Rule 1-17-2 and Applied Ruling 1.17.** Applied Ruling 1-17 Situation 4 moved to new Rule 1-17-2.

Rule 1-19. Information from Applied Ruling 1-19 Situation 6 moved to new paragraph 5.

Rule 1-31. Deleted; information merged with rule 1-19-1.

viii

Rule 1-40. Re-written and simplified for clarity.

Rule 9-4-2. Added.

Applied Ruling – "Push Shot". Clarification of terminology added.

Applied Ruling - "Illegally Pocketed Ball". Deleted – redundant.

Applied Ruling 1.19, Situation 6. Expanded, diagram added.

Applied Ruling 1.19, Situation 7. Clarifies Rules 1-19-2-a and 1-19-2-b.

Applied Ruling 1.19, Situation 8. Added.

Applied Ruling 1-30/1-32. Rewritten for clarity.

Applied Ruling 1.45. Rewritten for clarity, with new Situation 1.

# **EQUIPMENT SPECIFICATIONS**

Shaded text highlights equipment specifications that are significantly changed or new in the 2012 edition.

Table specifications (paragraphs 1-7) apply to BCAPL National Tournaments. Although they are not mandatory for other tournaments or league play, it is suggested that they be adhered to whenever possible. Paragraphs 8-10 apply to all BCAPL play.

1. Table Size and Playing Surface (Figure ES-1). The BCAPL recognizes three sizes of tables and playing surfaces as regulation (all  $\pm \frac{1}{16}$ "):

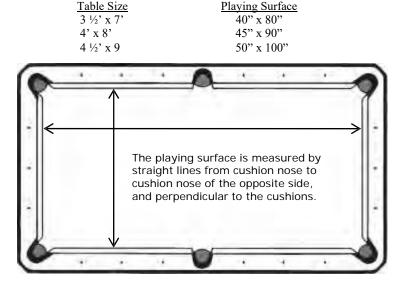


Figure ES-1

- 2. Table Bed Height: the height of the top of the playing surface measured from the floor will be 30", ±1/2".
- 3. Cushions. The height of the cushion nose measured from the playing surface will be  $1^{29}/_{64}$ ",  $+^1/_{64}$ " or  $-^1/_{32}$ ".
- 4. Diamonds. The center of all diamonds will be  $3^{11}/_{16}$ " from the cushion nose (no tolerance).
- 5. Pocket Openings. Corner pockets:  $4\frac{1}{2}$ ",  $\pm^{1}/_{16}$ ". Side pockets: 5",  $\pm^{1}/_{16}$ ". The BCAPL measures pocket openings by the "gate method" rather than the traditional method of measuring between the tips of the cushions. If a ball entering the mouth of a pocket

# PMENT

### OFFICIAL RULES OF THE BCA POOL LEAGUE

contacts the cushion within the mouth, it does so at a point well below the cushion nose. The gate method provides a more accurate measurement of a pocket opening based on the true action of a ball entering the mouth of the pocket.

An easy and proper way to measure a pocket using the gate method is shown in Figure ES-2. Using two new striped balls, place the balls in the mouth of the pocket with the stripes facing up and lined up. Set them so that each ball touches the vertical cut of the cushion and so that a line extending across the mouth of the pocket from cushion tip to cushion tip bisects the stripes lengthwise. Note that the balls do not touch the tips of the cushion, but instead contact the cushion at a point below the tip.



Figure ES-2

When properly placed in corner pockets the balls will:

- ➤ be just touching each other a pocket opening of exactly 4½", or;
- $\triangleright$  have a gap of up to  $^{1}/_{16}$ " between them (tolerance to  $^{49}/_{16}$ "), or;
- $\succ$  require slight compression into the cushions to place as described (tolerance to  $4^7/_{16}$ ").

If the gap between the balls is more than  $^{1}/_{16}$ " or the pocket opening is too narrow to place them easily as described, the pocket opening does not meet BCAPL specifications.

When properly placed in side pockets the balls should have a gap of  $\frac{1}{2}$ " between them. If the gap is less than  $\frac{7}{16}$ " or more than  $\frac{9}{16}$ ", the pocket opening does not meet BCAPL specifications.

6. Pocket Cushion Angles (Figure ES-3). The horizontal interior angles of the cushions at the pockets will be  $141^{\circ} \pm 1^{\circ}$  at a corner pocket and  $100^{\circ} \pm 1^{\circ}$  at a side pocket. The vertical cushion angle within the mouth of all pockets will be between  $12^{\circ}$  and  $15^{\circ}$ .

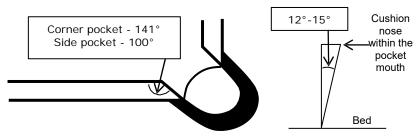


Figure ES-3

7. Pocket Shelf Depth (Figure ES-4). The BCAPL measures shelf depth in relation to the dimensions of a ball. Figure ES-4 shows how shelf depth is determined.

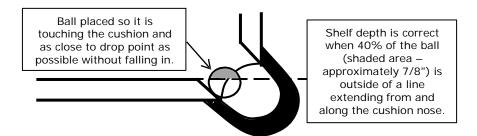


Figure ES-4

8. Balls. All balls will have a diameter of  $2\frac{1}{4}$ "  $\pm$  .005". The weight of the balls will be between  $5\frac{1}{2}$  and 6 ounces, but all object balls used in any match must be of equal weight. Slight variations in the weight of the cue ball with respect to the object balls may occur depending on the type of the cue ball.

# 9. Cues

- a. The width of the cue tip must not exceed 14 millimeters. There is no minimum width.
- b. The weight of the cue must not exceed 25 ounces. There is no minimum weight.
- c. The length of the cue must be at least 40 inches. There is no maximum length.
- d. The cue tip must be composed of leather, fibrous, or pliable material. (*Remainder deleted*).

Note: Pending further research and review, the BCAPL has temporarily rescinded the prohibition of the use of phenolic tips for break shots. However, the restriction is subject to re-introduction before the expiration of this edition. League Operators and League Managers will be contacted if any further rules modifications regarding phenolic tips are made.

# 10. Mechanical Bridges

The primary consideration for determining the whether a mechanical bridge is legal is that it supports the cue, as opposed to elevating the bridge hand above the bed of the table or significantly enhancing the stability of the hand holding the bridge.

The particular construction of the bridge is not relevant as long as it does no more than support the cue, and does not damage the table or other equipment. Items that are not considered disqualifying include, but are not limited to:

The overall size, or the height of grooves above the bed of the table;

- whether there is a handle, sliding extensions, wheels, or accommodations to straddle balls;
- the shape of grooves;
- the shape of grooves;
   whether the grooves have linings or mechanisms to retain the cue in the groove.

If the above information is not sufficient to determine to whether a particular bridge design is considered legal, please contact the BCAPL National office, and include a picture of the bridge in use on a table with your communication. (AR p. 67)

# OFFICIAL RULES OF

# **DEFINITIONS**

This section contains definitions to help you understand and play by the BCAPL Rules.

Shaded text highlights definitions or diagrams that are significantly changed or new in the 2012 edition.

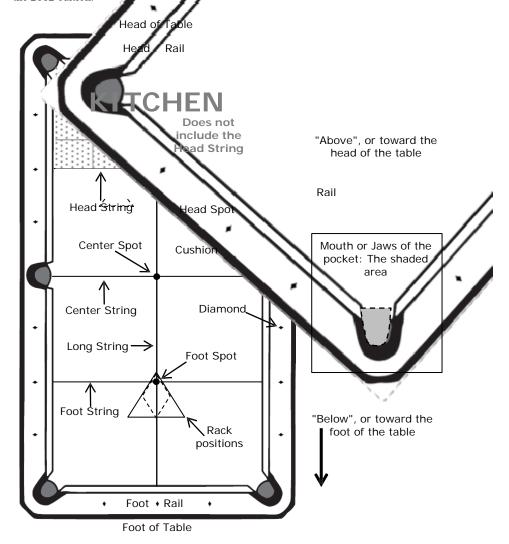


Diagram 1 – The Table

# Above

The direction moving from any point on the table toward the head of the table. When referring to the head string, above the head string is also referred to as "behind the head string", "behind the line", or "in the kitchen". (See Diagram 1, p. 5).

# **Administrative Authority**

Persons or organizations, other than referees, that have responsibility for the administration of BCAPL events. Examples include, but are not limited to:

- a. the BCAPL National Office;
- officials of BCAPL sanctioned or sponsored regional, state or local associations;
- c. tournament directors and event officials;
- any person designated by any of the above to exercise administrative authority.

With the exception of settling protests, administrative authority primarily concerns matters other than the game itself. Examples include, but are not limited to: event organization, drawing and maintaining brackets and schedules, dress codes, eligibility, event venue management, finances and prize distribution, referee management, etc.

# Apex

The position of the front ball of the rack.

# **Ball in Hand**

When the cue ball may be placed anywhere on the bed of the table. Also referred to as "cue ball in hand".

# Ball in Hand Behind the Head String

When the cue ball may be placed anywhere behind the head string on the bed of the table. Also referred to as "ball in hand behind the line".

# **Ball in Play**

A ball that, during a game, is on the bed of the table, in motion on or over the table, or falling into a pocket.

# **Bank Shot**

A shot in which the called ball, before being pocketed, contacts one or more cushions attached to a rail not adjacent to the called pocket. Incidental contact with a cushion

attached to a rail adjacent to a called pocket does not constitute a bank shot. (AR p. 68)

# Base of the Ball

The point at which the ball touches the bed of the table (see Diagram 7, p. 30).

# Bed of the Table

The cloth-covered playing surface within the cushions of the table. The cloth-covered tops of the cushions are not part of the bed.

# **Behind the Head String**

The area of the bed of the table between the head string and the head cushion. Also referred to as "the kitchen" or "behind the line". The area behind the head string does not include the head string.

# Behind the Line

See "Behind the Head String"

### Below

The direction moving from any point on the table toward the foot of the table (see Diagram 1, p. 5).

# **Break Cue**

A cue used primarily for, and usually designed for, break shots.

# **Break Shot**

The first shot of a game.

# **Break Box**

When specified by Administrative Authority, a marked or designated area of the kitchen in which the cue ball must be placed for the break shot.

# Butt

The end of a cue opposite the tip.

# **Call Shot Game**

Game in which the specific game rules require the player, in advance of each shot, to designate the ball to be pocketed and the pocket into which it will be made.

In a call shot game: the object ball the player designates to be pocketed.

# **Called Pocket**

In a call shot game, the pocket the player designates for the called ball.

# DEFS &

# **Carom Shot**

A shot in which the cue ball, before contacting the called ball, first contacts one or more other balls. (AR p. 68)

# **Center Spot**

The point at which the long string and center string intersect (see Diagram 1, p. 5).

# **Center String**

A line along the bed of the table, aligned between the centers of the side pockets (see Diagram 1, p. 5).

# **Combination Shot**

- 1. A shot in which the cue ball first contacts a ball other than the called ball, followed by that ball then contacting the called ball or other object ball(s) which then contact the called ball. (AR p. 68)
- 2. A shot in which the called ball contacts another ball that is blocking the called ball's path to the called pocket, and the blocking ball is pocketed in the called pocket before the called ball. (AR p. 68)

# Cue

A device, usually wooden and tapered, used to strike the cue ball.

# **Cue Ball**

The ball that must be legally struck with the cue tip during a shot. Usually a predominately white ball, sometimes marked with various small circles, logos, or dots.

# Cue Tip

A piece of leather, fibrous, or pliable material, attached to the shaft end of the cue along its long axis, which contacts the cue ball during a stroke.

# Called Ball

A strip of cloth-covered rubber that borders the inside of the rail (see Diagram 1, p. 5).

### Diamonds

Inlays or markings on the rails used for references or target points (see Diagram 1, p. 5).

# **Disturbed Ball**

A ball that has been accidentally touched or moved by the player's body, clothing or equipment.

### **Double Hit**

- 1. When the cue tip strikes the cue ball more than once on a single stroke.
- 2. When any part of the cue unintentionally contacts the cue ball after the cue ball's initial contact with an object ball. (AR p. 83, 84)

# Down on the Shot

Having settled completely into a shooting position with a bridge established and pre-shot practice strokes, if any, imminent or in progress. (AR p. 76)

### **Event**

A match, game, series of matches or games, league schedule or tournament conducted under the authority of a national, regional, state or local administrative body that is either BCAPL owned, sanctioned or sponsored, or that is being played under BCAPL rules.

### **Event Venue**

- 1. All areas in which tables specified for play or practice are located; all hallways, lobbies, or other public spaces adjacent to those areas.
- 2. Other spaces designated by Administrative Authority.

# Ferrule

A piece of protective material at the end of the cue shaft, onto which the cue tip is attached.

# **Foot Cushion**

The cushion attached to the foot rail.

The end of the table at which the balls are racked (see Diagram 1, p. 5).

# **Foot Spot**

The point at which the long string and the foot string intersect (see Diagram 1, p. 5).

# DEFS & DIAGRAMS

# **Foot String**

A line along the bed of the table, aligned between the second diamonds of the long rails as counted from the foot of the table (see Diagram 1, p. 5).

# **Forgotten Balls**

Balls that were not spotted as required when available.

### Foul

Any violation of the rules of play as defined in the General Rules or specific game rules.

# Foul Shot or Foul Stroke

A shot or stroke on which a foul occurs.

# Frozen Ball

A ball that is touching another ball or a cushion. If loose strands or fibers of cloth extend from a cushion and contact a ball, that does not constitute that ball being frozen to the cushion.

# **Good Hit**

A term used by referees when calling a shot.

# **Head Cushion**

The cushion attached to the head rail.

# **Head of Table**

The end of the table from which the opening break is performed (see Diagram 1, p. 5).

# **Head Spot**

The point where the head string and long string intersect (see Diagram 1, p. 5).

# FreatostFable

A line along the bed of the table, aligned between the second diamonds of the long rails as counted from the head of the table. The area behind the head string does not include the head string (see Diagram 1, p. 5).

# Hit

The action of the cue ball with respect to its contact with object balls.

# Illegal Break

A break shot that does not meet the break requirements as defined by specific game rules or is in violation of Rule 1-40-a. (AR p. 70)

# Illegal Object Ball

An object ball other than a legal object ball as defined by specific game rules.

# **Illegally Pocketed Ball**

An object ball is illegally pocketed when:

- a. a foul is committed on the shot in which the ball was pocketed;
- in call shot games, a called ball goes into a pocket other than the called pocket;
- c. it is defined as illegally pocketed by specific game rules.

# **Impeding Ball**

An object ball that prevents the cue ball from traveling a straight line to the first object ball with which contact is attempted. An impeding ball may be a legal or an illegal object ball.

# Inning

A turn at the table by a player.

# Jaws

See "Mouth of Pocket"

# Jump Cue

A cue used primarily for, and usually designed for, jump shots.

A cue used primarily for, and usually designed for, both jump and break shots, usually having a portion of the butt designed for removal while jumping.

Jump Shot

Intentionally causing the cue ball, because of a downward stroke, to rebound off the bed of the table in order to jump the cue ball over an impeding ball.

# Jumped Ball

A ball that:

- comes to rest other than on the bed of the table or in a pocket;
- contacts any object that is not part of the table (chalk, light fixture, player, floor, etc.);

A ball is not a jumped ball if it leaves the bed of the table and returns there without contacting anything that is not part of the table.

# **Kick Shot**

A shot in which the cue ball, before contacting the called ball, contacts one or more cushions attached to a rail not adjacent to the called pocket. Incidental contact with a cushion attached to a rail adjacent to a called pocket does not constitute a kick shot. (AR p. 68)

# **Kiss Shot**

A shot in which the called ball glances off another object ball before being pocketed. (AR p. 68)

# Kitchen

The area of the table between the head string and the head cushion. Also referred to as the area "behind the line" or "behind the head string". The kitchen does not include the head string (see Diagram 1, p. 5).

# Lag for Break

A procedure to determine which player breaks.

# Legal Break

A break shot which meets the requirements of specific game rules. (AR p. 70)

# Lugar-Bigelt Bun

An object ball with which first contact by the cue ball is required or legal under specific game rules.

# **Legal Shot**

A shot that does not result in a foul.

# Legal Stroke

Forward motion of the cue resulting in the cue tip striking the cue ball for only the momentary time customarily associated with a normal shot. "Forward" means relative to the cue itself, along the long axis of the cue and away from the butt, and has no relevance to any part of the table or any relationship to the player or any part of their body (see Diagrams 2. Also see Rule 1-18 and Diagram 4. p. 25).




Diagram 2 – Long Axis of the Cue

# **Legally Pocketed**

When an object ball is pocketed on a legal shot and in accordance with specific game rules.

# Long Rack Game

A game that uses a complete set of fifteen object balls.

# **Long String**

A line along the bed of the table, aligned between the center diamond of the head rail and the center diamond of the foot rail (see Diagram 1, p. 5).

# Massé Shot

- 1. A shot in which extreme spin is applied to the cue ball by elevating the butt of the cue.
- 2. A shot in which any attempt is made to curve the cue ball around an impeding object ball, regardless of the degree of elevation of the cue or amount of curve.

A grooved device, usually mounted on a handle, which provides support for the shaft of the cue.

Miscue

A stroke that unintentionally results in faulty cue tip contact with the cue ball (such as the cue tip sliding off the cue ball, or the ferrule or shaft contacting the cue ball). Often accompanied by a sharp sound not usually associated with a normal stroke.

### Mouth of Pocket

The area of the bed of the table between the pocket and a line between the noses of the cushions near the pocket where they change direction (see Diagram 1, p. 5). Also referred to as the "jaws".

# Not Obvious (see "Obvious shot")

# **Object Ball**

A ball other than the cue ball.

# **Obvious Shot** (AR p. 71, 79)

A shot in which the non-shooting player has no doubt as to, or does not question, the called ball and the called pocket. The following types of shots are exceptions and are defined as being "not obvious":

- a. bank shots;
- b. kick shots
- combination shots; c.
- shots that include caroms, kisses or cushion contacts that are not d. incidental:
- any shot judged as not obvious by the referee.

# On a Foul

When a player fouls, they are said to be "on" a foul until they execute a legal shot. If a player has successive fouls, they are said to be on the number of successive fouls they have.

# On the Hill

Needing only one more game to win the match.

# Mechanical Bridge

In 8-Ball: when groups have not been established.

# **Playing Cue**

The cue used for most shots (as opposed to a break cue or a jump cue).

# **Pocketed Ball**

A ball that drops off the bed of the table into a pocket and remains there. A ball that rebounds from a pocket back onto the table bed is not a pocketed ball. (*Remainder deleted*). (AR p. 70)

### **Position of Ball**

When a ball is resting on the bed of the table, its position is determined by its base. (see Diagram 7, p. 30).

# **Provided Equipment**

Equipment other than that which the player brings to a match, borrows, or purchases from other players, spectators or vendors during a match.

# **Push-out**

In 9-Ball and 10-Ball: a shot, declared in advance and immediately following a legal break, in which Rule 1-19 does not apply.

# **Push Shot**

A shot in which the cue tip maintains contact with the cue ball longer than the momentary contact allowed for a legal stroke. (AR p. 71)

# Rack

- 1. A device used for gathering the balls into the formation required at the beginning of the game or rack. Also referred to as a "triangle".
- 2. The formation of the object balls at the beginning of the game.

# Rail

The top surfaces of the table, not covered by cloth, from which the cushions protrude. There are four rails on a pool table: the head rail, the foot rail, and two side rails. (see Diagram 1, p. 5).

# **Referee Presiding**

When a referee stays at the table for the duration of a match or other extended period.

# Regulations

Procedures established by the Administrative Authority that usually do not directly affect the play of the game on the table, and are primarily administrative in nature. Examples include dress codes, eligibility, breaking order, bracket procedures, team coaching procedures, etc.

# Restoration

When a disturbed ball is returned to its original position.

# Safety

A shot that, depending on specific game rules, may end a player's inning. Also referred to as "Safe", or "Just a shot". (AR p. 71)

# **Sanctioned Event**

Any league or tournament play that is officially recognized by the BCAPL.

# Scratch

- 1. When the cue ball is pocketed on a shot.
- 2. When the cue ball touches any pocketed ball or obstruction in a pocket, regardless of whether the cue ball remains pocketed. (AR p. 70)

# Shaft

The end of the cue to which the cue tip is attached.

# **Short Rack Game**

A game that uses a rack of less than fifteen object balls.

# Shot

All events related to the motion of the balls from the time the cue tip contacts the cue ball until all of the balls have come to rest.

# **Shot Clock**

A timing device used to measure the time limit a player has to take a shot. The device must have the functions of a stopwatch including start, stop, and reset. If the device has

audio functions, they must be disabled.

# Simultaneous Hit

- 1. When the cue ball first strikes more than one object ball at the same time.
- 2. When it cannot be determined which object ball the cue ball struck first.

# Stroke

The motion of the cue from the time it begins its forward motion, through the time the cue tip strikes the cue ball, and any further follow-through motion of the cue.

# **Successive Fouls**

Fouls committed on consecutive shots by the same player (also referred to as "consecutive fouls").

# **Table in Position**

The position of the balls on the table as they lie.

# Triangle

See "Rack".

### **RULES SECTION 1**

# **GENERAL RULES**

Shaded text highlights rules that are either new or that have significant changes.

These rules apply to all BCAPL tournaments, league play, and other BCAPL events. Unless clearly contradicted or suspended by specific game rules, the General Rules apply to all games.

# 1-1 Player Responsibility

- 1. You are responsible for knowing the rules, applied rulings, regulations, and schedules that pertain to any BCAPL event you enter. You are also responsible for cooperating with all referees and event officials, and for accurately providing all requested information concerning your participation in the event to referees and event officials when asked to do so.
- 2. Event officials and referees will provide information as required by the rules to the best of their ability and knowledge. However, Rule 1-1 takes precedence and the ultimate responsibility for knowing the correct information still rests with you. You may still incur penalties if you commit a foul or violate the rules as a result of incorrect information provided to you by an event official or referee. (AR p. 93)

# 1-2 Acceptance of Provided Equipment

- 1. Once your match begins, you accept all provided equipment as standard and legal. After a match has begun, only a referee or event official may declare the equipment defective or unsuitable for play. If the equipment is declared unsuitable for play, all games previously played on that equipment will be counted. (AR p. 72)
- 2. During a match, it is a foul if you attempt to modify provided equipment without the permission of a referee or event official. The foul occurs immediately upon the attempt, regardless of whether a stroke or shot is attempted. (AR p. 72)

# 1-3 Use of Equipment

The BCAPL reserves the right to prohibit any equipment it deems untested or inappropriate, or that has not been evaluated by the BCAPL National Office.

- 1. You are responsible for all equipment and accessory items you bring to the table (AR p. 73). You may not use equipment or accessory items in a manner other than their intended use. Specifically:
  - You may use a billiards glove.
  - b. You may use either a built-in or an add-on cue extender.

GENERAL RULES

the cloth. (AR p. 73).

Penalty for (c): first offense – warning. Second and subsequent offenses – foul.

- d. You may not shoot while using more than two mechanical bridges at any one time. A bridge may only be used to support the cue or another bridge. If two bridges are used, the upper bridge must rest on the head of the lower bridge. (AR p. 67).
- e. You may not shoot while using any item to support or elevate your bridge hand. You may hold chalk in your bridge hand while bridging, but the chalk may not be used to elevate your hand off the table.
  - Penalty for (d-e): foul upon execution of the shot. If no shot is executed then there is no foul.
- f. You may use your cue, held in your hand or not, to help align a shot. You may use your cue and hands to measure angles and distances for bank shots and kick shots. No other cues, bridges or equipment may be used. (AR p. 73).
- g. You may only use your vision to judge whether the cue ball or an object ball would fit through a gap, or to judge what ball the cue ball would contact first. You may not use any ball, cue, rack, or any other equipment or other part of your body as a width-measuring device. (AR p. 73).

Penalty for (f-g): Foul immediately upon the violation, regardless of whether a shot is executed.

- 2. You may not wear any electronic headgear, use any electronic device, or voluntarily impede your hearing during a match. Examples include, but are not limited to:
  - Use of headphones, earphones, or earplugs of any kind, including Bluetooth accessories, whether turned on or not. Hearing aids are permitted.
  - b. Use of cell phones, smart phones, pagers, or music devices. Cell phones may be worn on the belt or kept in pockets, but may not be accessed for messages, information or conversations at any time during a match by singles or scotch doubles players, or during your game in team play. You must turn off all audible ringers and other notification tones while on the event floor. Emergency communications are permitted at any time.

The penalty for the first violation of Rule 1-3-2 during an event is a warning. Each subsequent violation is a foul.

# 1-4 Cue Requirements

- 1. Your cues must meet BCAPL specifications.
- 2. It is a folioli frazzuttak ey oushot wwich all cuprobaid cloth atoit inclesse By GAAR Chapethief cotions of The

cue must be removed from play. (AR p.74)

### 1-5 Start Time of Match

The start time for your match is the scheduled time or the time the match is announced, whichever is later. If you are not present at the table with your equipment within fifteen minutes after the start time, you lose the match by forfeit. (AR p. 75)

# 1-6 Playing Without a Referee

When a referee is not available, the Tournament Director or designated event official will fulfill the duties of the referee.

# 1-7 Beginning and End of Game or Match

- 1. Your match or game begins when the cue tip strikes the cue ball during any stroke on the break shot. (AR p. 75)
- 2. Your match or game ends when the game-winning ball is legally pocketed and all balls on the table have stopped moving. After that time, there can be no fouls involving the game on the table for that game. However, unsportsmanlike conduct immediately after a game or match may be penalized by loss of that game or match, or by other penalty at the referee's discretion. (AR p. 85)

# 1-8 No Practice Allowed During Match

- 1. It is a foul if you practice at any time during your match, including during time-outs and periods of suspended play. "Practice" is defined as any stroke or shot that is not a part of your match, taken on any table at the event venue. (AR p. 75)
- 2. During a match, if the first offense of a practice foul occurs between games there is no penalty applied, but a warning will be issued. For second and subsequent offenses between games during a match, the offended player:
  - a. Is awarded the option to break if it is not their turn to break. If the offended player chooses to take the break, the breaking order for future games is not affected.
  - b. Is awarded ball in hand on the first shot after the break if it is their turn to break. The penalty is not applied if there is a foul on the break.
- 3. In team play, this rule applies to all members of the team that are on the team's roster, whether or not they are playing at the time and whether or not they are listed on the score sheet of the match in progress. Penalties for fouls in team play:
  - a. For violations by a player who is playing a game at the time of the foul: the penalty is applied to that player's table only;
  - b. For violations by a player who is not playing a game at the time of the

# 1-9 Stopping Play

- 1. You may stop play to request the assistance of a referee if you believe that a foul may occur or has occurred, or if you need information concerning the rules. If you desire to stop play, you must notify your opponent and your opponent must acknowledge your request. If it is your opponent's inning, you must notify them before they are down on the shot. It is a foul if you interrupt your opponent after they are down on a shot. (AR p. 76)
- 2. If your opponent requests that play be stopped in order to summon a referee or other event official, you must acknowledge and honor that request. After play has stopped, it is a foul if you take any stroke or shot until a referee authorizes you to shoot.

# 1-10 Suspended Play

Play may be suspended at the referee's discretion. It is a foul if you take any stroke or shot while play is suspended. (AR p.76)

### 1-11 Time-Out

If time-outs are allowed by event regulations, you may only take a time-out during your inning, or when it is your turn to break. Each player is allowed one time-out per match. Time-outs are limited to five minutes. If you exceed your allotted five minutes, or leave the playing area when not authorized to do so, you will forfeit one game for every two-minute period you fail to return to the match. The two-minute period begins once a referee has determined you are not present when you should be. Time-outs are not allowed in team play during BCAPL sanctioned tournaments. (AR p. 74, 75)

# 1-12 Lag for Break

This rule applies if players are required to lag by event regulations.

- 1. The lag begins with each player having ball in hand behind the head string, one to the left of the long string and one to the right. The balls must be of equal size and weight. The players shoot at approximately the same time toward the foot cushion. The ball must contact the foot cushion. When the balls come to rest, the player whose ball is closest to the head cushion wins the lag. The players will lag again if the lag is a tie, or if one player strikes the cue ball after the other player's ball has contacted the foot cushion.
- 2. You lose the lag if your ball:
  - a. does not contact the foot cushion;
  - b. contacts the foot cushion more than once;
  - c. crosses the long string;
  - d. contacts a side cushion;
  - e. is pocketed or jumped off the table; foul: the penalty is applied to all tables assigned to the match. (AR p. 75)

Diagram 3 - Illegal Lag Result

3. The player who wins the lag may either break or require their opponent to break.

# GENERAL RULES

# 1-13 Breaking Subsequent Games of a Match

In matches consisting of multiple games, the Administrative Authority of the event will set the procedure for determining which player or team will break subsequent racks. (AR p. 78)

# 1-14 Racking Procedures

- 1. You must rack for yourself when you are breaking.
- 2. You must rack the balls as tightly as possible. Each ball should touch all balls adjacent to it. (AR p.78)
- 3. After you rack the balls, your opponent may inspect the rack but must not touch any ball. If your opponent is not satisfied with the rack, they may require you to re-rack the balls one time. After one re-rack, if both players cannot agree that the rack is suitable for play a referee must be called. The referee will then rack the balls for that game.
- 4. You should refrain from tapping balls unless necessary. It is preferable to brush the area of the rack and ensure that the spot attached to the cloth, if any, is in good condition.
- 5. If the arrangement of the rack does not meet the requirements of the specific game, it will be corrected without penalty. If your opponent's rack does not meet the requirements and you do not notify them before they break, the game will continue with no penalty.

# 1-15 Shot Clock Procedures

- 1. There is normally no time limit for you to take a shot. However, a referee may implement a shot clock if they judge that you are delaying a match unnecessarily or in an unsportsmanlike manner, or if event officials require that a match proceed at a faster pace. (AR p. 79, 101)
- 2. You may call a referee if you believe your opponent is deliberately or consistently playing at an abnormally slow pace. If, after a reasonable period of observation, the referee judges that slow play is occurring, they will warn the offending player(s). After the warning, if the referee judges that the pace of play remains abnormally slow, they will

place the match on a 45-second shot clock.

- 3. If a shot clock is used, it always applies to all players at that table. Shot clock procedures follow:
  - a. The shot clock does not apply to the first shot after the break in any game.
  - b. During a player's inning, the shot clock starts when the previous shot ends and runs for 45 seconds or until cue tip to cue ball contact begins the next shot. If a player has ball in hand, the shot clock starts when the player has possession of the cue ball and any spotting of balls or racking is finished.
  - c. If they are not already down on the shot when ten seconds remain on the shot clock, the player will receive a ten second warning from the referee (announced as clearly as "ten", loudly enough for the shooter to hear). If the player does not strike the cue ball within ten seconds, it is a foul. (AR p. 79)
  - d. If a player is already down on the shot with ten seconds remaining, no announcement is made. The shot clock will pause at ten seconds and the player may exceed the 45-second limit provided they do not stand up off the shot. However, if the player stands up off the shot, the referee will immediately announce "ten", and the shot clock will resume. If the player does not strike the cue ball within ten seconds, it is foul. (AR p. 79)
  - e. For timing purposes, "down on the shot" means the player is in a customary shooting position as it relates to their bridge hand and grip of the cue, or, if using a mechanical bridge, the bridge has been placed for the shot and the cue placed in the bridge's groove with the player's grip hand on the cue
  - f. Each player is permitted one 45-second extension per rack. If both players are on the hill, each player is permitted two 45-second extensions. To use an extension, the player must verbally announce "extension" to the referee. The referee will then respond with "extension" or, if the player has no extension remaining, "extension not allowed". For extensions, procedures with ten seconds remaining are the same as for other shots.
  - g. The shot clock will pause if play is stopped to summon a referee, and will start again when the referee authorizes the player to shoot. In a game in which a referee is presiding, the shot clock will pause if play must be delayed to allow the referee to take up a position, examine the table, or for any other administrative stoppage. In either case (referee presiding or not), after an administrative stoppage the shot clock may, at the referee's discretion, be reset before authorizing the player to shoot.

# **1-16** Calling Ball and Pocket (AR p. 68, 76, 79)

Rule 1-16 applies only to games designated by specific game rules as Call Shot games.

1. You must designate the called ball and the called pocket before each shot. You may make the designation verbally or by a clear, unambiguous gesture. You are not required

to call obvious shots. You are not required to indicate incidental kisses and caroms, or incidental cushion contacts that do not constitute bank shots or kick shots. Not all kisses, caroms and cushion contacts are incidental. If a dispute arises as to whether a shot was obvious based on such contact, the referee is the sole judge. (AR p. 68, 79)

- 2. You may only call one ball on a shot. If you call more than one ball, or if you use any conditional phrase such as "just in case" concerning more than one ball, your inning ends after the shot regardless of whether you pocket any ball. Any ball pocketed on such a shot is an illegally pocketed ball. Your opponent accepts the table in position. (10-Ball exception: Rule 4-8, Opponent's Option, applies.)
- 3. If you are not certain what shot your opponent is attempting, it is your responsibility to ask. You must ask before your opponent is down on the shot. With the exception of shots defined as not obvious, if you do not ask and a dispute arises as to whether the shot was obvious, the referee is the sole judge.
- 4. You must always call shots that are defined as not obvious. This rule applies regardless of whether or not your opponent asks about the shot, and regardless of how simple or obvious the shot may appear.
- 5. When calling shots defined as not obvious, you are only required to designate the called ball and called pocket. If shooting a combination shot, you do not have to say the word "combination", or state which ball will be struck first or the sequence of balls. When shooting a bank shot or kick shot you do not have to say the word "bank" or "kick" nor specify which cushions will be involved in the shot.
- 6. When the game winning ball is your legal object ball, if you pocket the ball on a shot defined as not obvious but fail to call the shot: your inning ends, the ball is spotted, and the incoming player must accept the table in position. Exception: Rule 1-16-6 does not apply to 8-Ball. (See Rule 2-10-e.)
- 7. If you do not call a shot defined as not obvious and you pocket any ball on such a shot, your inning ends. The incoming player accepts the table in position.
- 8. A shot that was obvious prior to the shot will count for the shooter if the shot inadvertently:
  - a. becomes a bank shot because the called ball did not go directly into the called pocket but instead contacted two or more cushions prior to being pocketed in the called pocket, or;
  - b. becomes a kick shot because the cue ball initially missed the called ball, contacted one or more cushions, and then pocketed the called ball in the called pocket.

# 1-17 Calling a Safety

This rule applies to 8-Ball and 14.1 Continuous.

- 1. If playing a safety, you must communicate with your opponent in a clear and unambiguous manner. Safeties must be called verbally gestures are not sufficient, no matter how clear they may appear.
- 2. The non-shooting player has responsibilities when a safety is called, and should acknowledge a called safety in a clear and unambiguous manner. If a dispute arises as to whether a safety was called, the referee is the sole judge. See Rule 1.42. (AR p. 68)

# 1-18 Legal Stroke

You must use a legal stroke. Any lifting, sideways, or other brushing motion of the cue, such that the force that propels the cue ball does not primarily result from a forward motion of the cue as defined under "Legal Stroke", is a foul (see Diagram 4).



Without applying a substantial forward stroke motion, the player lifts the cue vertically or moves it sideways or at an angle, propelling the cue ball with a brushing motion.

Diagram 4 – Illegal Stroke

# 1-19 Legal Shot (AR p. 81)

- 1. For a shot to be legal, the first ball contacted by the cue ball must be a legal object ball, or simultaneous contact with a legal and illegal object ball may occur. After that contact:
  - a. any object ball must be pocketed, or;
  - b. any object ball or the cue ball must contact a cushion.

It is a foul if one of those requirements is not met.

- 2. If the ball used to meet the cushion contact requirement of Rule 1-19-1-b is declared frozen to a cushion at the beginning of the shot, then that ball must leave the cushion it is frozen to and then:
  - a. contact a cushion other than the one to which it was frozen, or;
  - b. contact another ball before it contacts the cushion to which it was frozen.

5-ball frozen to cushion, cue ball at C1. Cue ball contacts 5-ball at C2, then contacts cushion at C3. 5-ball comes to rest as shown. No other balls are involved in the shot, neither cue ball nor 5-ball contacts any other cushion or ball.



Diagram 5 - Legal Cushion Contact

- 3. The shot described in Diagram 5 meets the requirements of paragraph 1-19-2 and is legal.
- 4. An object ball is not considered frozen to a cushion unless it is declared frozen immediately prior to the shot.
- 5. Contacting a ball frozen to a cushion does not constitute contacting that cushion.

### 1-20 Cue Ball Frozen to Object Ball or Cushion (AR p. 83)

- 1. The cue ball is not considered frozen to an object ball or cushion unless it is declared frozen immediately prior to the shot.
- GENERAL RULES
- 2. If the cue ball is frozen to a legal object ball, it is legal to shoot toward the object ball provided you use a legal stroke.
- 3. If the cue ball is frozen to a cushion, it is legal to shoot the cue ball into the cushion provided you use a legal stroke.
- 4. Despite the legality of the stroke with respect to the cue ball and frozen ball or cushion, the presence of one or more other object balls or a cushion nearby a frozen cue ball or object ball may create the possibility of a violation of Rule 1-30 involving the cue ball and the nearby ball or cushion.
- 5. Shooting the cue ball away from an object ball that is frozen to the cue ball does not constitute contacting that object ball.

#### 1-21 Penalties for Fouls

- 1. If you commit a foul, or otherwise violate the rules, you are penalized according to the General Rules and the specific rules of the game being played.
- 2. Unless otherwise stated in the General Rules or specific game rules, if you commit a foul or otherwise violate the rules: your inning ends and your opponent receives ball in hand.
- 3. Some fouls specify a warning for the first offense during a match. However, if you continually commit such fouls from match to match, it may be considered Unsportsmanlike Conduct and the penalties for the first offense of those fouls may be more severe.

### 1-22 Successive Fouls

This rule applies to 9-Ball, 10-Ball, 14.1 Continuous, and One Pocket.

1. You always begin a game with a successive foul count of zero. When you commit a foul, your successive foul count is one (referred to as "on one foul") and you incur the normal penalty for the foul.

- 2. When you are on one foul, if your next shot is legal, your successive foul count resets to zero. If you fail to make a legal shot, your successive foul count is two (referred to as "on two fouls".) You also incur the normal penalty for the second foul.
- 3. When you are on two fouls, if your next shot is legal, your successive foul count resets to zero. If you fail to make a legal shot, your successive foul count is three and you incur the penalty indicated by specific game rules. After the penalty, your successive foul count resets to zero.
- 4. When your opponent is on two fouls: after your inning ends and before your opponent shoots, you or a referee must warn them that they are on two fouls, and they must acknowledge the warning. If the warning is not issued and they foul on their next shot:
  - a. it is not considered a third successive foul;
  - they incur the normal penalty for a foul, but not the penalty for three successive fouls;
  - c. their foul count remains at two.

# 1-23 Calling Fouls / Fouls Not Called

- 1. A foul may only be called by a player playing in the game or by a referee that has been properly called to the table. See Rule 1.41, Coaching, for more information concerning exceptions in team play. (AR p. 83)
- 2. Any foul not called before the next stroke is taken is considered to have not occurred. The failure to call a foul on any previous shot does not restrict the ability to call a similar foul on any future shot.

# 1-24 Multiple Fouls

If you commit more than one foul during a shot, only the foul that carries the most severe penalty is enforced. However, unsportsmanlike conduct may be penalized in conjunction with any foul or violation. (AR p. 84)

# 1-25 One Foot on the Floor

It is a foul if you do not have at least one foot in contact with the floor when the cue tip strikes the cue ball. Footwear must be worn and be normal with regard to size, shape, and manner of wear.

# 1-26 Balls in Motion

It is a foul if you shoot while any ball in play is in motion. A spinning ball is in motion.

#### 1-27 Scratch

It is a foul if you scratch.

# 1-28 Jumped Balls

It is a foul if you cause any ball to be jumped off the table. (AR p. 84)

### 1-29 Push Shot

It is a foul if you shoot a push shot.

# **1-30 Double Hit (**AR p. 83, 84)

- 1. It is a foul if your cue tip strikes the cue ball more than once on a single shot.
- 2. It is a foul if your cue tip is still in contact with the cue ball when the cue ball strikes an object ball. However, such a stroke may be considered legal if the object ball is legal and cue ball strikes it at a very fine angle. (Remainder deleted no change in intent or content. The material was redundant to Rules 9-1 and 9-2).

#### 1-31 Simultaneous Hit

(Material moved to Rule 1-19-1. No change in content.)

### 1-32 Miscues

A miscue is not a foul. (AR p. 84)

# 1-33 Disturbed Balls (Cue Ball Fouls Only) (AR p. 85, 95)

1. During a game, it is not a foul if you accidentally touch or disturb a single stationary object ball with any part of your body, clothing or equipment, unless the disturbed ball has an effect on the outcome of the shot.

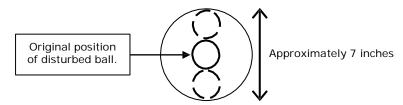


Diagram 6 - Area Originally Occupied by Disturbed Ball

- 2. "Effect on the outcome of the shot" means that either the disturbed ball makes contact with any ball set in motion as a result of the shot, or that the base of any ball set in motion as a result of the shot passes through the area originally occupied by the disturbed ball. That area is defined as a circle approximately seven inches in diameter centered on the position originally occupied by the disturbed ball (see Diagram 6).
- 3. If there is no effect on the outcome of the shot, your opponent has the option to leave

the disturbed ball where it came to rest or to restore it to its original position. If the disturbed ball is to be restored, a referee may restore it, your opponent may restore it, or you may restore it with your opponent's permission. It is a foul if you touch or restore the disturbed ball without your opponent's permission.

- 4. It is a foul if there is an effect on the outcome of the shot. Your opponent has no restoration option.
- 5. If you disturb a single object ball and, in the same shot, commit a foul that is not related to the disturbed ball: you are penalized for the foul, and your opponent has the restoration option for the disturbed ball that was not involved in the foul.
- 6. If a single disturbed ball falls into a pocket with no effect on the outcome of the shot, your opponent has the restoration option. However, if the disturbed ball is designated by specific game rules as the game winning ball, it must be restored. If the game-winning ball is disturbed and falls into a pocket when there is an effect on the outcome of the shot, it is loss of game.
- 7. It is a foul if:
  - a. you disturb the cue ball;
  - b. you disturb more than one object ball;
  - c. a disturbed ball contacts any other ball;
  - d. you disturb a ball that is in motion.

Your opponent has no restoration option. If the game-winning ball is disturbed in conjunction with a violation of (a) through (d) and falls into a pocket, it is loss of game.

# 1-34 Jump Shots and Massé Shots

- 1. Jump shots are legal shots. However, it is a foul if you intentionally cause the cue ball to rise off the bed of the table by "digging under" or "scooping" the cue ball with the cue. If such a motion is unintentional, it is considered a miscue, and not a foul in and of itself. (AR p. 84)
- 2. If you attempt to jump over or massé around an impeding illegal object ball then Rule 1-33, Disturbed Balls, does not apply to the impeding ball for that shot. If the impeding illegal object ball moves during the stroke it is a foul regardless of whether it was moved by your equipment or any part of your body.

# 1-35 Position of Ball

The position of a ball is determined by its base (see Diagram 7).

Diagram 7 – Position of Ball



### 1-36 Shooting with Ball in Hand Behind the Head String (AR p. 89)

- 1. When you have ball in hand behind the head string, it is a foul if the first ball contacted by the cue ball is behind the head string unless, before contacting that ball, you first shoot the cue ball past the head string and it contacts a cushion at a point below the head string.
- 2. It is a foul if, before contacting the first object ball, the first cushion contacted by the cue ball is behind the head string.
- 3. When you have ball in hand behind the head string, it is a foul if you place the ball outside of the kitchen and shoot.

# 1-37 (Reserved for Future Use)

#### 1-38 Ball in Hand Placement

- 1. When you have ball in hand, you may use your hand or any part of your cue, including the tip, to position the cue ball. If you use your cue to place the cue ball, any action that would be a legal stroke will be considered a shot, and must meet the requirements of a legal shot or it is a foul. (AR p. 75, 91)
- 2. Once you have picked up or moved the cue ball to take ball in hand, it remains in hand until it is contacted by the tip on your next stroke. You may place the cue ball, pick it up or move it again, and replace it successive times until you take that stroke. (AR p. 91)
- 3. Immediately after a foul, when you are picking up or moving the cue ball the first time to take ball in hand (as opposed to placing the cue ball or picking it up again for successive placements before the next shot), the provisions of Rule 1-33-1 apply to touching or disturbing a single object ball with the cue ball or your hand. You may request that a referee pick the cue ball up for you immediately after a foul. (AR p. 91)
- 4. When placing or moving the cue ball, it is a if you touch or disturb any object ball with the cue ball or your hand that holds the cue ball. Your "hand" is defined as including the wrist up to a point where a wristwatch would normally be worn. Your opponent has no restoration option.

# 1-39 Marking the Table

It is a foul if you intentionally mark the table in any way to assist you in executing any shot or future shot. Marking includes the deliberate placement of chalk or any other object at a specific point on a rail or cushion to aid the alignment of a shot, or placing any mark on any part of the table. The foul occurs at the moment you mark the table, regardless of whether you remove the mark or whether a shot is taken.

#### 1-40 Deliberate Foul

During a game, it is a deliberate foul if you commit any of the following acts. In addition to the penalties under the General Rules and specific game rules, you incur additional penalties as indicated, and upon the first violation you will receive a mandatory warning that second and subsequent violations of the same sub-section during the match will be penalized by loss of game. (Exception: see Rule 6.17 for penalties in 14.1 Continuous.)

- a. <u>Deflecting cue ball on a break shot</u>: After a stroke on a break shot, including a miscue, it is a deliberate foul if you intentionally touch or deflect the cue ball. The break is illegal, regardless of whether the cue ball contacts the rack, or whether specific game rules for break shots are met. Your opponent may either re-rack and break or require you to re-rack and break again.
- b. <u>Cue ball:</u> It is a deliberate foul if you intentionally:
  - strike, move or deflect the cue ball with anything other than your cue tip (except when you have ball in hand);
  - pick up or contact the cue ball with your hand while it or any other ball is in motion;
  - end your inning by picking up the cue ball, or by refusing to shoot (AR p. 91);
  - 4) cause the cue ball to move by contacting or moving any part of the table in any way. (AR p. 91)
- c. <u>Object balls:</u> It is a deliberate foul if you intentionally stop or deflect any object ball that is in motion, or intentionally move any stationary object ball that is in play by any method other than a legal shot, including by intentionally contacting or moving any part of the table in any way. (AR p. 85)
  - Penalties First violation of (c): your opponent may have the object ball restored (if it was stationary), pocketed or left in its position after the foul. However, it is loss of game if it is the game-winning ball, if any deflected object ball contacts any other ball, or if more than one ball is moved.
- d. <u>Placing hand in pocket:</u> It is a deliberate foul if you catch any ball that is falling into a pocket, or place your hand into a pocket while any ball in play is in motion near that pocket. (AR p. 91)
  - First violation of (d): if the cue ball, ball in hand. If an object ball, your

# ENERAL RULES

#### OFFICIAL RULES OF THE BCA POOL LEAGUE

opponent may have the ball placed along the lip of the pocket, pocketed, or left in position. However, it is loss of game if the ball involved is the game winning ball. (8-Ball exception for first violation: if the 8-ball is involved and it is the break shot, it is not loss of game).

### 1-41 Coaching

- 1. During your match, it is a foul if you ask for, or intentionally receive, assistance in planning or executing any shot.
- 2. It is a foul if you receive unsolicited assistance from a spectator associated with you (e.g., spouse/partner, relative, teammate). "Assistance" includes being alerted to an opponent's foul.
- 3. If you are not aware of an opponent's foul, and you are alerted to the foul by unsolicited information from a spectator not associated with you, the foul is not enforceable but you do not incur any additional penalty.

Exception: In scotch doubles or team play, a violation of Rule 1.8, No Practice Allowed During Match, may be called on any member of the opponent's team by any member of the offended team, regardless of whether they or the offending player are at the table or involved in a game. Other modifications of this Rule 1-41 concerning team or doubles play may be made by the Administrative Authority.

- 4. Any spectator not associated with you who offers any significant unsolicited assistance to you, whether verbal or non-verbal, will be warned against further interruptions or removed from the area.
- 5. The Administrative Authority of the event may modify this rule for team or doubles play. (AR p. 92)

# 1-42 Non-Shooting Player Requirement

- 1. It is unsportsmanlike conduct if you intentionally distract your opponent or interfere with their play.  $(AR\ p.\ 76,\ 92,\ 93)$
- 2. The non-shooting player has an obligation to pay attention to the game on the table, which includes clearly and unambiguously acknowledging called shots and safeties. In the event of a dispute over whether a shot or safety was properly called, the referee is the sole judge.
- 3. The non-shooting player may, at their option, provide information to you concerning the game on the table (e.g., who has which group in 8-Ball, or whether they committed a foul), but there is no requirement for them to do so. Rule 1.1 takes precedence, and you are required to know the situation.

If, as the non-shooting player, you do provide information to your opponent, you must do so in good faith and, to the best of your ability, provide correct information. The non-shooting player is not protected by Rule 1-1-2 from giving incorrect information, and

may incur penalties by giving incorrect information. (AR p. 92)

#### 1-43 Concession of Game

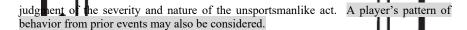
- 1. You must not concede any game at any time for any reason. "Concede" means that, as a result of any verbal or non-verbal action, you lead your opponent to believe that you are awarding them the game before its normal conclusion on the table. Before a game has ended, you must refrain from making any statements such as "good game", etc., or any other verbal inference that the game is over or that your opponent is certain or likely to win. You must also refrain from any similar non-verbal action, such as putting away your cue or accessory items, beginning to mark a score sheet, changing clothes, retrieving or juggling coins or tokens, etc. Whether or not you have conceded a game is determined solely by the referee's judgment.
- 2. If you concede a game, in addition to losing that game you will receive a mandatory warning against further concessions. A second violation results in the loss of the conceded game and an additional deduction of one game from your score (if you have zero games, your score would be "minus one game") and a final mandatory warning. A third violation results in loss of match. In team play, any member of the team may commit the second or third violations. (AR p. 92)
- 3. In the absence of any act by your opponent judged to be a concession under Rule 1-43-1, you must not assume that your opponent has conceded the game. If you disturb the table in such a situation, then you are charged with a concession violation. (AR p. 92)
- 4. If you disturb the position of the table in an act that presumes the game is over before it is actually over, such as gathering balls together to rack the next game, you lose the game. (AR p. 92)

### 1-44 Concession of Match

When your opponent is on the hill, if you make a motion to unscrew your playing cue during your opponent's inning you lose the match. (AR p. 93)

# 1-45 Unsportsmanlike Conduct (AR p. 93)

- 1. You must not commit any act that is unsportsmanlike in nature. This includes, but is not limited to: actions that are embarrassing, disruptive, or detrimental to other players, spectators, referees, event officials, or the sport in general, or any act that makes a travesty of the game. Offering to gamble with opponents or spectators during your match is specifically defined as unsportsmanlike conduct.
- 2. You are responsible for your actions at all times while you are present at the event venue, whether playing or not.
- 3. You may be penalized for unsportsmanlike conduct with or without warning. Penalties for unsportsmanlike conduct are at the discretion of the referee or other designated event officials, and may vary based upon the referee's or event official's



- 4. A foul with a specified progression of penalties may have a more serious penalty applied early in the progression if it is committed willfully or in an unsportsmanlike manner, or if it is committed intentionally in consecutive matches.
- 5. Unsportsmanlike conduct warnings and penalties carry forward and are cumulative during the entire event.
- 6. I isqual fication from any BCAPL event for unsportsmanlike conduct will result in forfe ture of any prize money, trophy, or award won by that player or team In addition, any championship recognition will not be entered in the official records of the even

# 1-46 Spotting Balls

1. Falls to be spotted are placed on the long string with the number facing to A single ball striaced on the foot spot. If more than one ball is to be spotted, they are placed on the long string in ascending numerical order, beginning on the foot spot and moving toward the foot of the table (see Diagram 8).

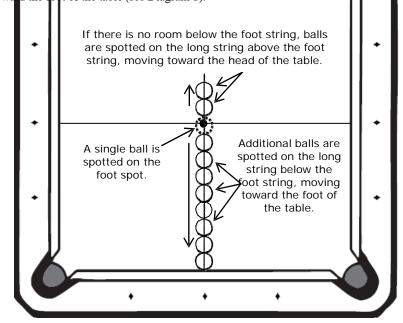


Diagram 8 - Spotting Balls

2. If other balls interfere with spotting, the ball(s) to be spotted will be placed on the long string below the foot spot, but as close as possible to the foot spot, without moving the

interfering balls. If there is no space available on the long string below the foot spot, they will be placed on the long string above the foot spot, but as close as possible to the foot spot, without moving the interfering balls (see Diagram 9).

Balls would be spotted beginning here if there was no room below the foot string.

The first ball would be spotted here.

Additional balls spotted as shown.

Diagram 9 – Spotting Balls with Interfering Balls

3. Whenever possible, spotted balls will be placed frozen to interfering object balls or other spotted balls. If the cue ball is the interfering ball, the spotted ball will be placed as closely as possible to the cue ball without being frozen to it. (AR p. 95)

### 1-47 Jawed Balls

If balls are wedged in the mouth of a pocket, a referee will inspect them and judge whether, if they were free to fall directly downward, the balls would come to rest on the bed of the table or in the pocket. The referee will then place the balls in the positions as judged and play will continue. (Suspended in air above bed of table clause deleted.)

### 1-48 Non-Player Interference

If balls move because of the action of a non-player or other influence beyond the control of the players, a referee will restore the balls as nearly as possible to their original positions and play will continue. If the interference occurs during your shot and has an effect on the outcome of the shot, you shoot again. In either case, if the referee judges that restoration is not possible, the game will be replayed with the player who broke the game breaking again. Balls moved under such circumstances do not meet the definition of disturbed balls and Rule 1-33 does not apply. (AR p. 95)

#### 1-49 **Balls Settling or Moving**

- 1. If a ball settles or otherwise moves by itself, it will remain in the position it assumed and play continues. It is not a foul if a ball settles or otherwise moves by itself as you are shooting. If a ball that you are shooting at settles while you are shooting but does not fall into a pocket, the result of the shot stands.
- 2. If a ball that is frozen to the cue ball moves as the cue ball leaves its original position on a shot, whether or not it was moved by the cue ball or settled on its own is determined
- 3. If a ball is hanging on the lip of a pocket and falls into that pocket by itself after being stationary for five seconds or longer, it will be replaced as closely as position it was in prior to falling. play have stopped moving. Whether the shooter remains at the table does not affect the five-second period.
- 4. If a hanging ball drops into a pocket by itself as you are shooting, the ruling depends on the ensuing action of the balls:
  - If no ball passes through the area originally occupied by the hanging ball, it is restored and play will continue.
  - If the cue ball, before contacting another ball, passes through the area originally occupied by the hanging ball and, without contacting any other balls, either scratches or remains on the table, both the cue ball and the object ball are restored to their prior positions and you shoot again. (AR p. 95)
  - If the shot is legal and any ball passes through the area originally occupied by the hanging ball, including the cue ball with or without scratching, and any other balls are contacted by such a ball at any point during the shot, a referee will attempt to restore the position prior to the shot and you shoot again. If restoration is not possible, the game will be replayed with the player who broke the game breaking again. (AR p. 95)
  - If the shot is illegal because the cue ball first contacts an illegal object ball before it or any other ball passes through the area originally occupied by the hanging ball, it is a foul. The incoming player accepts the object balls in position. If the hanging ball is designated by specific game rules as the game winning ball it must be restored, otherwise it is not restored.

# **RULES SECTION 2**

# 8-BALL

### 2-1 The Game

8-Ball is a call shot game played with a que ball and fifteen object balls numbered 1 through 15. Each player or team has a group of seven balls: the solid colored balls numbered 1 through 7, or the striped balls numbered 9 through 15. The 8-ball is the game winning ball. The object of the same is for you to pocket your entire group of balls and then legally pocket the 8-ball. The game is played by two players or two teams.

### 2-2 8-Ball Rack

The balls are racked as follows (see Figure 2-1):

- a. in a triangle with the apex ball on the foot spot (AR p. 78);
- b. the rows behind the apex are parallel to the foot string;
- c. the 8-ball is in the middle of w of three balls;
- d. the remaining balls are placed at random, except that the ball at each rear corner of the rack must be of a different group from the other rear corner (left/right orientation those two balls does not matter). (AR p. 96)

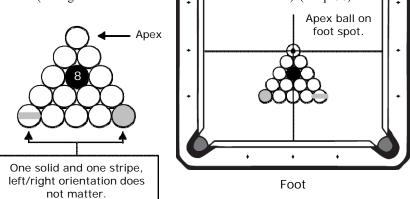


Figure 2-1

# 2-3 Break Requirements

1. You begin the break with ball in hand behind the head string. The break is not a called shot, and you may not call a ball or a safety on the break. There is no requirement for the cue ball to contact any particular ball first. You must legally pocket a ball or cause at least four object balls to contact one or more cushions or it is an illegal break. If you legally pocket a ball, you continue to shoot. If you do not legally pocket a ball or you commit a foul, your inning ends. (AR p. 96)

- 2. If you intend to break softly, you must notify your opponent and allow them the opportunity to call a referee to watch your break. . If you fail to notify your opponent you will receive a mandatory warning on the first offense. Second and subsequent offenses are fouls.
- 3. If your break is illegal, with or without a foul, your inning ends. Your opponent may:
  - re-rack the balls and break;
  - require you to re-rack the balls and break again;
  - (deleted); c.
  - d. (deleted).

The game cannot continue until there is a legal break. If the break is illegal and there is also a foul on the illegal break, the illegal break takes precedence and you must choose either option (a) or (b) above.

- 4. If you foul on a legal break and do not pocket the 8-ball, your inning ends and any other pocketed object balls remain pocketed. Your opponent receives ball in hand.
- 5. In all cases on the break, jumped object balls other than the 8-ball are not returned to the table except in the case of a re-rack. If the 8-ball is jumped it is spotted.

#### 2-4 8-Ball Pocketed on the Break (AR p. 96)

- 1. If you pocket the 8-ball on the break and do not foul, you may:
  - have the 8-ball spotted and accept the table in position;
  - re-rack the balls and break again.
- 2. If you pocket the 8-ball on the break and foul, your inning ends. Your opponent may:
  - have the 8-ball spotted and take ball in hand;
  - re-rack the balls and break. b.
- 3. If the 8-ball is pocketed on the break, and it is not noticed until after another shot has been taken, the game will be replayed with the player who broke the game breaking again.

#### 2-5 Table Open After the Break

The table is always open on the shot after the break and remains open until groups are established. When the table is open, all object balls except the 8-ball are legal object balls. For combination shots, a ball of one group may be contacted first to pocket a ball of the other group. The 8-ball may be part of such a combination if it is not the first ball contacted by the cue ball.

# 2-6 Establishing Groups

- 1. Groups are established when the first object ball is legally pocketed on a shot after the break. The player legally pocketing the first ball is assigned that group, and the opponent is assigned the other group. You cannot establish a group on a safety. (AR p. 97)
- 2. If all balls of either group are pocketed on the break or illegally pocketed before groups are established, either player may legally shoot the 8-ball during their inning. You win the game if you legally pocket the 8-ball on such a shot.
- 3. Once they are established, groups can never change for the remainder of that game. If a player shoots the wrong group and no foul is called before the next shot and the player continues to shoot at that group, or if at any time during the game it is discovered by either player or a referee that the players are shooting the wrong groups, the game will be replayed with the player who broke the game breaking again.

# 2-7 Continuing Play

- 1. Once groups are established, play continues with each player having their group as legal object balls. Balls in your opponents' group and the 8-ball are illegal object balls. When it is your inning, you continue to shoot as long as you legally pocket a ball on each shot. Object balls pocketed in addition to the called ball remain pocketed. Your inning ends if you do not legally pocket a ball.
- 2. Jumped object balls and illegally pocketed balls are not returned to the table but do count in favor of the player with that group.

### 2-8 Safety Play

Rule 2.8 has been re-written with the procedures for calling a safety removed. The procedures for calling a safety and the players' responsibilities concerning calling a safety have been modified and moved to Rule 1.17 and Rule 1.42.

Prior to any shot except the break, you may declare a safety. On a safety, your inning ends after the shot regardless of whether you pocket any ball. If you do not declare a safety and you pocket a ball on an obvious shot, your inning continues and you must shoot again. A safety must meet the requirements of Rule 1.19, Legal Shot, or it is a foul. (AR p. 71, 97)

# 2-9 Shooting the 8-Ball

- 1. The 8-ball becomes your legal object ball on your first shot after there are no balls of your group on the table. The player who legally pockets the 8-ball wins the game. (AR p. 97)
- 2. With the exception of the provisions of Rule 2.10, it is not loss of game if you foul when shooting the 8-ball but do not pocket the 8-ball. Your opponent receives ball in hand.

# 2-10 Loss of Game

You lose the game if:

- a. you illegally pocket the 8-ball; (AR p. 97)
- b. you jump the 8-ball off the table on any shot other than the break;
- c. you pocket the 8-ball on the same shot as the last ball of your group;
- d. you violate any General Rule that requires loss of game as a penalty;
- e. you pocket the 8-ball on a shot defined as not obvious that you do not call (Rule 1-16-6 does not apply to 8-Ball);
- f. you commit a foul under Rule 1-33-4 or 1-33-7 and the 8-ball falls into a pocket.

# 2-11 Stalemate

If a referee judges that the table is in a position such that any attempt to pocket or move a ball will result in loss of game on that shot, or that the game is not progressing because the position of the table has not significantly changed through three consecutive innings by each player, the referee will declare a stalemate and the game will be replayed with the player who broke the game breaking again. (AR p. 97)

### **RULES SECTION 3**

# 9-BALL

# 3-1 The Game

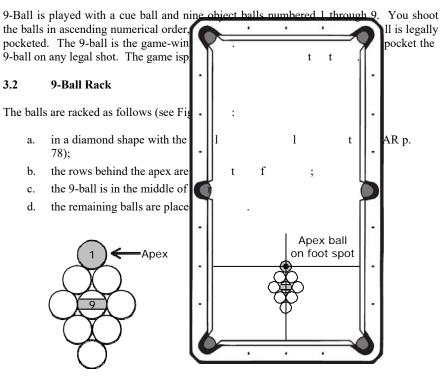


Figure 3-1

# 3-3 Break Requirements

- 1. You begin the break with ball in hand behind the head string. The cue ball must contact the 1-ball before any other ball or cushion or it is a foul. You must either pocket a ball or cause at least four object balls to contact one or more cushions, or it is a foul.
- 2. Jumped object balls other than the 9-ball are not returned to the table. If the 9-ball is jumped, it is spotted.
- 3. If you legally pocket a ball, you continue to shoot. Your inning ends if you do not pocket a ball or if you foul. If you legally pocket the 9-ball on the break, you win the game. If you foul on the break and pocket the 9-ball, it is spotted.

### 3-4 Push-out After the Break

- 1. If there was no foul on the break, the player taking the first shot after the break has the option to shoot a push-out. On a push-out:
  - you must notify your opponent before the shot and your opponent must acknowledge your intention;
  - the cue ball does not have to contact the lowest numbered ball first, or any object ball at all;
  - c. no ball has to contact a cushion
  - d. all other rules and fouls still apply.
- 2. Any object balls except the 9-ball that are pocketed on a push-out remain pocketed. If the 9-ball is pocketed it is spotted.
- 3. After a push-out without a foul, your opponent may:
  - a. accept the table in position and shoot;
  - b. require you to shoot again with the table in position.

If you push-out and foul, your opponent receives ball in hand.

# 3-5 Continuing Play

- 1. After the break (and push-out, if one occurs), play continues as follows:
  - a. the lowest numbered ball on the table must be the first object ball contacted by the cue ball or it is a foul;
  - b. if you legally pocket any ball your inning must continue;
  - c. the 9-ball is spotted if it is illegally pocketed or if it is jumped (AR p. 97);
  - d. other jumped object balls and illegally pocketed balls are not returned to the table.
- 2. When it is your inning, you must continue to shoot as long as you legally pocket a ball on each shot. Your inning ends if you do not legally pocket a ball.
- 3. The game is won by the player who legally pockets the 9-ball.

# 3-6 Three Successive Fouls

You lose the game if you commit three successive fouls in one game.

### 3-7 Stalemate

If a referee judges that the game is not progressing because the position of the table has not significantly changed through three consecutive innings by each player, the referee



will declare a stale mate and the game will be replayed with the player who broke the game breaking again. (AR p. 97)

### **RULES SECTION 4**

# 10-BALL

### 4-1 The Game

10-Ball is a call shot game played with a cue ball and ten object balls numbered 1 through 10. You shoot the balls in ascending numerical order. The 10-ball is the game pocket the 10-ball on any legal sh winning ball. The object of the game is r two teams. break. The game is played by two playe 4-2 10-Ball Rack The balls are racked as follows (see Figure 4 in a triangle shape with the 1-ball as the apex ball on the foot spot (AR the rows behind the apex are parallel to the foot string; b. c. the 10-ball is in the middle of the tow of three balls; the 2-ball and 3-ball are placed on the ends of the last row (left rig orientation does not matter); the remaining balls are placed at random. Apex ball on foot spot Apex Figure 4-1 2-ball and 3-ball, left/right

# 4-3 Break Requirements

orientation does not matter.

1. You begin the break with ball in hand behind the head string. The break is not a called shot, and you may not call a ball on the break. The cue ball must contact the 1-ball before any other ball or cushion, or it is a foul. You must either legally pocket a ball or cause at least four object balls to contact one or more cushions, or it is a foul.

- 2. If you legally pocket a ball, you continue to shoot. Your inning ends if you do not legally pocket a ball or if you foul.
- 3. If you legally pocket the 10-ball on the break, it is spotted and your inning continues.
- 4. Jumped object balls other than the 10-ball are not returned to the table. If the 10-ball is jumped, it is spotted.

### 4-4 Push-out After the Break

- 1. If there was no foul on the break, the player taking the first shot after the break has the option to shoot a push-out. On a push-out:
  - you must notify your opponent before the shot and your opponent must acknowledge your intention;
  - b. the cue ball is not required to contact the lowest numbered ball first, or any object ball at all;
  - c. no ball is required to contact a cushion
  - d. all other rules and fouls still apply.
- 2. Any object balls except the 10-ball that are pocketed on a push-out remain pocketed. If the 10-ball is pocketed it is spotted.
- 3. After a push-out without a foul, your opponent may:
  - c. accept the table in position and shoot;
  - d. require you to shoot again with the table in position.

If you push-out and foul, your opponent receives ball in hand.

### 4-5 Continuing Play

- 1. After the break (and push-out, if one occurs), play continues as follows:
  - a. you must contact the lowest numbered ball on the table first or it is a foul;
  - b. the 10-ball is spotted if it is illegally pocketed or if it is jumped;
  - c. other jumped object balls and illegally pocketed balls are not spotted.
- 2. When it is your inning, you continue to shoot as long as you legally pocket a called ball on each shot. If the called ball is legally pocketed, object balls, other than the 10-ball, pocketed in addition to the called ball remain pocketed. If the 10 ball is pocketed in addition to the called ball, it is spotted. Your inning ends if you do not legally pocket a ball. (AR p. 98)
- 3. The game is won by the player who legally pockets the 10-ball.

# 4-7 Illegally Pocketed Balls

- 1. A ball is illegally pocketed if it is:
  - a. (deleted see explanation p.vii.)
  - b. the called ball and is pocketed in other than the called pocket;
  - not the called ball and is pocketed on a shot in which the called ball is not legally pocketed;
- 2. If the 10-ball is illegally pocketed it is spotted. All other illegally pocketed balls remain pocketed.

# 4-8 Opponent's Option

If you illegally pocket any ball, your opponent has the option to:

- a. accept the table in position, or;
- b. require you to shoot again.

# 4-9 Three Successive Fouls

You lose the game if you commit three successive fouls in one game.

# 4-10 Stalemate

If a referee judges that the game is not progressing because the position of the table has not significantly changed through three consecutive innings by each player, the referee will declare a stalemate and the game will be replayed with the player who broke the game breaking again. (AR p. 97)

0-BALL

# **RULES SECTION 5**

# ONE POCKET 5-1 The Game The game of One Pocket is played with a ue ball and fifteen object balls, humb through 15, using only the two pockets at the foot of the table for scoring (target po ckets). our designated pocket. You win the game if you You score by pocketing object balls in score eight balls before your opponent The game is played by two players loe or two teams. 5-2 The Rack The balls are racked as follows (see Figure in a triangle with the apex to on the foot spot and all balls plan randomly (AR p. 78); the rows behind the apex are parallel to the foot string. Apex ball on foot spot Apex Target pockets

Figure 5-1

# 5-3 Choice of Pocket

Before the opening break of each game, the player breaking must choose one of the corner pockets at the foot of the table as their target pocket for that game. Their opponent must then accept the other corner pocket at the foot of the table as their target pocket for that game.

# 5-4 Break Requirements

- 1. You begin the opening break with cue ball in hand behind the head string. You must:
  - a. legally pocket a ball in your target pocket, or
  - b. cause the cue ball to contact a ball and, after that contact, cause at least one object ball or the cue ball to contact a cushion.

2. It is a foul if you do not meet the opening break requirements.

### 5-5 Breaking Subsequent Games

If a match consists of multiple games, players must alternate breaking subsequent games.

# 5-6 Continuing Play

All object balls are legal. You are not required to call ball and pocket. Legally pocketing a ball entitles you to continue your inning. Your inning ends if you do not legally pocket a ball in your target pocket.

# 5-7 Illegally Pocketed Ball

A ball is illegally pocketed if it is pocketed in other than a target pocket, or if a foul is committed on the shot. Illegally pocketed balls are spotted, but spotting is delayed until the shooter's inning ends. If you legally pocket the last ball remaining on the table but have not yet won the game, all illegally pocketed balls being held for spotting are then spotted at once and your inning continues.

#### 5-8 Scoring

A ball is legally pocketed if it is pocketed in a target pocket on a legal shot.

- a ball legally pocketed ball in your target pocket counts as one ball for you;
- if you foul, any ball pocketed in your target pocket on that shot does not count and must be spotted (AR p. 98);
- a ball pocketed by you in your opponent's target pocket counts for your opponent;
- d. if you commit a foul other than a scratch or jumped cue ball, any ball pocketed in your opponent's target pocket counts for your opponent;
- e. if you scratch or jump the cue ball off the table, any ball pocketed in your opponent's target pocket does not count for your opponent and must be spotted.

# 5-9 Foul Penalty

- 1. For each foul you commit you must spot one of your previously scored balls, reducing your score by one. (AR p. 98)
- 2. If you foul and have no previously scored object balls, you "owe one" for that foul and must spot balls after each scoring inning until all "owed balls" are eliminated.
- 3. After a foul, your opponent accepts the table in position.



# 5-10 Scratch or Jumped Cue Ball

It is a foul if you scratch or jump the cue ball off the table. Your opponent receives ball in hand behind the head string.

# 5-11 Jumped Balls

It is a foul if you jump any object ball off the table. The jumped ball is spotted and you are penalized one ball. Your opponent accepts the cue ball in position.

# 5-12 Deliberately Trapping or Wedging the Cue Ball

It is a foul if you use an illegal stroke to deliberately attempt to trap or wedge the cue ball in the jaw of a pocket. In addition to the one ball penalty for a foul, your opponent receives ball in hand behind the head string.

# 5-13 Three Successive Fouls - Penalty

You lose the game if you commit three successive fouls in one game.

#### 5-14 Spotting Forgotten Balls

If both players agree, forgotten balls may be spotted at any time after they are remembered. If either player objects to the earlier spotting, then any owed balls or illegally pocketed balls are spotted after the end of the next player's inning. However, if the game has not ended and there are no balls left on the table, the forgotten balls must all be spotted immediately.

# 5-15 Jump Shot Requirement

You may only use your playing cue to attempt jump shots.

# 5-16 All Remaining Balls are Behind the Head String with Cue Ball in Hand Behind the Head String

When you have ball in hand behind the head string and all of the remaining object balls are also behind the head string, the object ball nearest the head string may be spotted upon your request. If two or more balls at an equal distance from the head string are nearest the head string, you may choose which ball to spot.

# 5-17 End of Game

The game ends when one player or team has legally pocketed eight balls and does not "owe" any balls. If you pocket a ball that brings your opponent's score to eight balls, you have lost the game unless you scratch or jump the cue ball off the table on the same stroke.

# 14.1 CONTINUOUS

#### The Game 6-1

14.1 Continuous (also referred to as "S ht Pool") is a call shot game played w ball and fifteen object balls numbered g the 15<sup>th</sup> ball the 14 previously pocketed 14 balls of the rack, but before shooting racked, leaving the apex space vacant. After the 14 balls have been racked, you to shoot by attempting to pocket the 15<sup>th</sup> ball while simultaneously breaking out the 14 racked balls so your run may continue. The object of the game is to predetermined point total before your opponent. The game is played by two p two teams.

#### 6-2 The Rack

For the opening break, the balls are racked as follows (see Figure 6-1):

- in a triangle with the apex ball on the foot spot (AR p. 78);
- arallel to the foot string; the rows behind the apex are b.
- on the row at the rear of the rack the 1-ball must be on the corner to y right and the 5-ball must be on the corner to your left;
- all other balls are placed ran

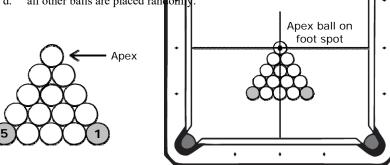


Figure 6-1

#### 6-3 **Opening Break Requirements**

- 1. You begin the opening break with cue ball in hand behind the head string. You must:
  - pocket a called ball in a called pocket or;
  - cause the cue ball to contact an object ball and, after that contact, cause the cue ball and at least two object balls to contact one or more cushions.

2. Failure to meet the opening break requirement is an opening break violation.

### 6-4 Opening Break Violation – Penalty

- 1. If you commit an opening break violation, you are penalized 2 points. Your opponent may:
  - a. accept the table in position, or;
  - b. require you to re-rack all 15 balls and repeat the opening break.

This procedure continues until you meet the opening break requirement or your opponent accepts the table in position.

2. An opening break violation does not count as a foul under the Successive Foul Penalty rule.

### 6-5 Scratch or Foul on Opening Break - Penalty

If you meet the opening break requirement and scratch or foul, it is a one-point penalty. Any pocketed balls are spotted. If you scratch or the cue ball is jumped, your opponent receives cue ball in hand behind the head string with the object balls in position. If you commit a foul other than a scratch or jumped cue ball, your opponent accepts the table in position. The foul counts as the first foul under the Successive Foul Penalty rule.

# 6-6 Scratch or Foul and Opening Break Violation - Penalty

- 1. If you scratch or foul on the opening break and fail to meet the opening break requirement, you are penalized 2 points. Your opponent may:
  - a. take cue ball in hand behind the head string with the table in position, or;
  - b. require you to re-rack all 15 balls and repeat the opening break.
- 2. This situation is penalized as an opening break violation only. You are penalized two points, but the violation does not count as a foul under the Successive Foul Penalty Rule.

### 6-7 Continuing Play

All object balls are legal. Legally pocketing a ball entitles you to continue your inning. Your inning ends if you do not legally pocket a ball.

# 6-8 Subsequent Racks

After you pocket the 14<sup>th</sup> ball of a rack, play stops temporarily while you rack the previously pocketed 14 balls. You rack the balls as before, but with the apex (foot spot) vacant and all balls placed randomly. Your inning then continues. You are not required to shoot at the 15<sup>th</sup> ball. (AR p. 98)

# 6-9 Subsequent Racks - Position and Placement of Cue Ball and 15<sup>th</sup> Object

When you prepare subsequent racks, the positions of the cue ball and the 15<sup>th</sup> object ball determine their placement. Figure 6-2 specifies the required placement of the cue ball and the 15<sup>th</sup> object ball in situations where one or both are in the rack or interfere with the lowering of the triangle or spotting.

| Cue ball lies  15th ball lies  | In the rack or<br>interfering with<br>lowering the triangle | Not in the rack or on<br>the head spot         | On the head spot or<br>interfering with<br>spotting a ball on<br>head spot |
|--|---|--|--|
| In the rack or<br>interfering with<br>lowering the triangle                    | 15th ball: foot spot.<br>Cue ball: in the kitchen           | 15th ball: head spot.<br>Cue ball: in position | 15th ball: center spot.<br>Cue ball: in position                           |
| Pocketed   |   | 15th ball: foot spot<br>Cue ball: in position  |  |
| In the kitchen but not on head the spot  | 15th ball: in position.<br>Cue ball: head spot              |  |  |
| Not in the kitchen or the rack   | 15th ball: in position.<br>Cue ball: in the kitchen         | NO INTER                                       | FERENCE -  |
| On the head spot or<br>interfering with<br>spotting a ball on the<br>head spot | 15th ball: in position.<br>Cue ball: center spot            | BALLS REMAI                                    | N IN POSITION  |

Figure 6-2

# 6-10 Illegally Pocketed Ball

All illegally pocketed balls are spotted. There is no penalty for illegally pocketing a ball. Balls pocketed on a safety are illegally pocketed balls. (AR p. 95)

# 6-11 Safety Play

You may declare a safety at any time during your inning. It is a foul if a safety shot does not meet the requirements of a legal shot. Any object ball pocketed on a safety is spotted. The safety play ends your inning.

# 6-12 Scoring

- 1. Keeping score requires you to maintain two separate tallies a tally for each rack and a running total score for the game. As each individual rack is played, you keep a tally for that rack. At the conclusion of the rack, your individual rack tally is added to your game score, and your rack tally resets to zero prior to beginning the subsequent rack.
- 2. A legally pocketed ball counts as one point. Any object balls pocketed in addition to

the called ball on the same shot also count as one point each.

### 6-13 Foul Penalty

One point is deducted for each shot in which a foul occurs. Your opponent accepts the cue ball in position unless the foul was the result of a scratch, jumped cue ball, deliberate foul or third successive foul.

### 6-14 Deducting Points

If you foul but do not pocket a ball, the penalty for the foul is deducted from your running game total. If you foul and pocket a ball on the same shot, the ball is spotted, it is not scored, and the penalty for the foul is deducted from your running game total. The deduction of penalty points can result in a negative score.

# 6-15 Scratch or Cue Ball Jumped Off Table

A scratch or jumped cue ball is a foul. Your opponent receives ball in hand behind the head string.

#### 6-16 Object Ball Jumped Off Table

A jumped object ball is a foul. The jumped ball is spotted and your opponent accepts the cue ball in position.

# 6-17 Deliberate Foul – Special Penalty

- 1. If you violate Rule 1-40, you are penalized one point for the foul and an additional fifteen points for the deliberate act, for a total of sixteen points. Your opponent may:
  - a. accept the table in position;
  - take cue ball in hand behind the head string with the object balls in position, or;
  - c. require you to re-rack all 15 balls and repeat the opening break.
- 2. A deliberate foul does not count as a foul under the Successive Foul Penalty (Rule 1-22), nor does it reset the successive foul count, if any.

# 6-18 Three Successive Fouls Penalty

- 1. If you commit a third successive foul:
  - a. you are penalized the appropriate point penalty for the foul plus an additional 15 point penalty;
  - b. you must re-rack all 15 balls and meet the opening break requirement;
  - c. the points scored in the rack up to that point are added to the running totals, and the tallies for a new rack begin.

# 6-19 Jump Shot Requirement

Jump shots may only be attempted with your playing cue.

# 6-20 All Remaining Balls Behind the Head String with Cue Ball in Hand Behind the Head String

When you have cue ball in hand behind the head string and all of the remaining object balls are also behind the head string, the object ball nearest the head string may be spotted upon your request. If two or more balls at an equal distance from the head string are nearest the head string, you may choose which ball to spot.

# 6-21 Stalemate

- 1. If a referee judges that the table is in a position such that no progress is being made toward a conclusion, they will announce their decision and each player will play three more innings. After that, if the referee determines there is still no progress they will declare a stalemate.
- 2. If a stalemate is declared, all 15 balls will be racked and the players will lag to determine who will shoot the opening break. The points scored in the stalemated rack are counted and are added to the running total scores and the tallies for a new rack begin. (AR p. 97, 99)

7

### **RULES SECTION 7**

# **BANK POOL**

### 7-1 The Game

1. Bank Pool (also called "Banks") is a call shot game played with fifteen object balls, numbered 1 through 15, plus a cue ball in the long rack game, and any nine object plus a cue ball in the short rack game. plus a cue ball in the short rack game. T coje you are required to play a The object of the game is to score a predetermined number of balls before your opport does. The game is played by two, three, our or five players. Two players may peither a long rack or short rack game. For three, four or five players, the long rack game. is the suggested format. 7-2 The Rack The balls are racked as follows (see Figure in long rack bank pool, in a triangle and placed randomly; in short rack bank pool, in a diamond (shaded area in Figure 7-1) a placed randomly; the apex ball on the foot spot (AR p. 78); the rows behind the apex are parallel the foot string. Apex ball on foot spot Apex Long rack - full triangle Short rack – shaded area only

Figure 7-1

# 7-3 Break Requirements

- 1. You begin the break with cue ball in hand behind the head string. There is no requirement to contact any particular object ball first. You must cause at least four object balls to contact the cushions or it is an illegal break. If any balls are pocketed on the opening break, you continue shooting. Any balls pocketed on the opening break are not scored and are spotted after your inning ends.
- 2. If your break is illegal, your opponent may:
  - a. accept the table in position, or;

re-rack the balls and break.

#### 7-4 **Breaking Subsequent Racks**

If a match consists of multiple games, players must alternate breaking subsequent games.

#### 7-5 **Continuing Play**

All object balls are legal. Your inning continues as long as you legally pocket a ball. Your inning ends if you do not legally pocket a ball.

#### 7-6 Scoring

A legally pocketed ball counts as one ball. Any ball pocketed in addition to the called ball on the same shot does not count and is an illegally pocketed ball.

#### 7-7 **Legally Pocketed Ball**

- 1. A ball is legally pocketed if:
  - it is pocketed as the result of a bank shot;
  - the number of cushions are designated when calling the shot and only that number of cushions are contacted;
  - it is not pocketed as a result of a kiss or carom;
  - it is not contacted by the cue ball more than once.
- 2. Contact with a cushion means that the called ball has made contact with a cushion designated as a part of the called bank shot. Incidental contact with a cushion as the object ball approaches the called pocket is not considered contacting an extra cushion that would disqualify a shot from being legal based on the number of called cushions.

#### 7-8 **Illegally Pocketed Ball**

A ball is illegally pocketed if the shot does not meet the requirements of Rule 7-6, if it is pocketed in addition to the called ball, or if a foul is committed on the shot.

#### 7-9 Jump Shot Requirement

Jump shots may only be attempted with your playing cue.

#### 7-10 **Foul Penalty**

- 1. For each foul you commit you must spot one of your previously scored balls, reducing your score by one. (AR p. 98)
- 2. If you foul and have no previously scored object balls, you "owe" one for that foul and must spot balls after each scoring inning until all "owed balls" are eliminated.

3. Your opponent accepts the cue ball in position, unless there is a scratch or it is jumped off the table.

# 7-11 Scratch or Cue Ball Jumped Off Table

It is a foul if you scratch or jump the cue ball off the table. Your opponent receives ball in hand behind the head string.

# 7-12 Jumped Balls

It is a foul if you jump an object ball off the table. The object ball is spotted and your opponent accepts the cue ball in position.

# 7-13 Illegally Pocketed Balls – Spotting Requirements

All illegally pocketed balls are spotted, but spotting is delayed until the shooter's inning ends. If you score the last ball remaining on the table but have not yet won the game, any illegally pocketed balls being held for spotting are then spotted at once and your inning continues.

### 7.14 Spotting Forgotten Balls

If both players agree, forgotten balls may be spotted at any time after they are remembered. If either player objects to the earlier spotting then any owed balls are spotted after the end of the next player's inning. However, if there are no balls left on the table and the game has not been won, then all forgotten balls must be spotted immediately.

# 7-15 All Remaining Balls are Behind the Head String with Cue Ball in Hand Behind the Head String

When you have cue ball in hand behind the head string and all remaining balls are also behind the head string, the object ball nearest the head string may be spotted upon your request. If two or more balls at an equal distance from the head string are nearest the head string, you may choose which ball to spot.

# 7-16 End of Game

- 1. For two players, the game ends when:
  - in a long rack game, one player has legally pocketed eight balls and does not owe any balls;
  - b. in a short rack game, one player has legally pocketed five balls and does not owe any balls.
- 2. For three, four or five players, the long rack game ends when one player has legally pocketed five, four, or three balls, respectively, and does not owe any balls.

# WHEELCHAIR RULES

### 8-1 Disability Classifications

To be eligible for a wheelchair event you must have a mobility-impaired disability requiring the use of a wheelchair. You may be required to provide a physician's letter to establish your eligibility. BCAPL wheelchair play encompasses two disability classifications:

- a. Wheelchair players who meet the definition of minimal disability and are unable to make and sustain a functional bridge with their non-cueing hand.
- b. All other wheelchair players who meet the definition of minimal disability and are able to make and sustain a functional bridge with their non-cueing hand.

### 8-2 Minimal Disability Defined

The BCAPL defines minimal disability as:

- a. Loss of limb above the ankle;
- b. Decrease of muscle strength in one lower limb of at least 30 points;
- c. Severe mobility problems comparable with handicaps described in Rule 8-1.

# 8-3 Wheelchair Rules of Play (AR p. 99)

- 1. You must remain seated on the cushion or the seat of the wheelchair when playing a shot. You must have at least one cheek on the cushion or seat when you strike the cue ball.
- 2. If you use a cushion, it must remain flat and cover the seat of the wheelchair evenly. The cushion cannot be bunched up on the seat or be straddled by your legs or stumps. You may not sit on the wheel or armrest. The point where your buttocks rest on the seat or cushion must not be higher than 27 inches from the surface on which the wheelchair rolls in its normal operating position.
- 3. Your feet must be kept clear of the floor. Your feet or footplates must not touch the floor when you strike the cue ball. You must not use your legs or stumps as leverage against any part of the table or wheelchair while shooting. It is a foul if you violate any of the provisions of Rule 8-3-1 through 3.
- 4. If you have a classification 8-1-a disability, you may request the referee to assist you with your equipment. You may use any help aids such as cue extensions, special bridges, etc. You may not be assisted when actually shooting. However, another person may hold the bridge but must not help with the actual stroke. If you require assistance to roll around the table, another person may help but must not be touching the wheelchair during

the actual shot.

# **RULES SECTION 8**

- 5. Below-the-knee strapping is permitted to keep your feet on the footplates.
- 6. Strapping above the waist is not permitted except for medical reasons.
- 7. You may not use a standing wheelchair in the standing position.

# **RULES SECTION 9**

# REFEREES, EVENT OFFICIALS, AND ADMINISTRATIVE AUTHORITY

This section provides you with information about the role and responsibilities of the BCAPL referee and other BCAPL event officials. The information in this section carries the same effect as the General Rules, and the procedures described are mandatory and binding on referees and event officials.

A referee's role is to ensure that a level playing field exists for all competitors by maintaining order and enforcing the rules of the game. Their primary responsibility is to serve the needs of the players.

### 9-1 Authority of the BCAPL Referee

- 1. BCAPL referees are the direct representatives of the BCAPL in all matters concerning the conduct of the actual game on the table and the comportment of the players and spectators during BCAPL events.
- 2. A BCAPL referee is the final authority in all matters of judgment. Matters of judgment include whether:
  - a. a stroke or hit was legal or illegal;
  - b. a ball did or did not contact a cushion;
  - c. a ball is frozen to a cushion or another ball;
  - a ball is in a certain position with respect to any rule, such as in or out of the kitchen or rack, winner of a lag, etc.;
  - e. a shot was considered to be obvious (within the constraints of Rule 1-16);
  - f. a position can be restored;
  - g. the position of restored balls is accurate;
  - h. the table was illegally marked;
  - i. the rack is suitable for play;
  - j. equipment or conditions are suitable for play;
  - k. outside interference has occurred;
  - 1. coaching has occurred;
  - m. a player meets dress code requirements;
  - n. a player's conduct is unsportsmanlike.

This list is not necessarily all-inclusive.

3. A BCAPL referee has the authority to:



- a. suspend play;
- b. warn, penalize or disqualify players for rules infractions;
- c. if necessary, request players to take specific actions (AR p. 99);
- request removal of persons other than players who disrupt or interfere with play.
- 4. A referee's authority extends to the entire event venue at any time the referee is in uniform. A BCAPL referee's authority is also held by other event officials, as designated by the Administrative Authority of that event, whether in uniform or not.

#### 9-2 Answering Players' Questions and Assisting Players

- 1. A referee must answer all players' questions regarding the BCAPL Rules, subject to the following guidelines:
  - a. A referee must provide only factual information. Examples include, but are not limited to:
    - (1) how many games are needed to win the match;
    - (2) what the penalty is for a specific rules infraction;
    - (3) what rule would apply if a specific shot were taken.
  - b. A referee must never offer or provide an opinion concerning subjective information that would affect play. Examples include, but are not limited to:
    - (1) whether a legal hit can be made, or what method or type of stroke might be used to execute a shot, unless the matter is specifically referred to in a rule and therefore required to be explained under Rule 9-2-1-a; (AR p. 99)
    - (2) whether a ball will fit through a gap;
    - (3) how the characteristics of the table might affect play.
  - c. If a player, after receiving either factual information or rules information from a referee, changes their mind about how to proceed with their game or what shot to take, the information provided is not considered to have affected play under the provisions of Rule 9-2-1-b.
- 2. For issues concerning the conduct of the game on the table, referees are not permitted to approach a table based on a request from anyone other than the players involved in the game. If you require information from a referee during a match, you must make the request yourself. If a referee determines that such a question asked by a person who is not a player in a match pertains to a match in progress, they will not answer the question, or go to the table unless properly called by a player involved.
- 3. Referees will assist players with equipment as follows:
  - a. they will help players locate and retrieve chalk when it is supplied by the

# Administrative Authority;

- they will retrieve a mechanical bridge upon request, but may not assist the player in the use of the bridge. After the shot, they will take the mechanical bridge from the player upon request.
- If a light fixture is interfering with a player's shot, they may hold it out of the way.

#### 9-3 **Calling Fouls**

- 1. Referees will call fouls as soon as possible after they occur.
- 2. When called to a table, a referee will call all fouls that occur while the referee is at the table.
- 3. When making a ruling, a referee will announce the ruling and, if calling a foul, a brief description of the foul or rule that was violated. Some examples are:

"Good hit"

"Foul - double hit";

"Foul – no cushion after contact";

"Foul – contacted the 3-ball first" (if the 3-ball was an illegal object ball);

"Foul – object ball jumped off table".

When a scratch occurs or if the cue ball is jumped off the table, it is not necessary for the referee to announce a foul or the basis for the foul.

- 4. In the matter of judgment calls as referred to in Rule 9-1, a referee is not responsible for explaining to a player what methods were used to determine a ruling. At their discretion, a referee may briefly describe the violation, but they are not responsible for giving a player a detailed description of how the ruling was determined.
- 5. After calling a foul that results in ball in hand, the referee will pick up or retrieve the cue ball and hand it to the incoming player.
- 6. A referee will not call a foul or penalize a player in a dispute over a shot that was unseen by the referee if the call would have been a judgment call and the referee cannot clearly determine that a foul occurred. However, if the unseen act involves a rules application, then referees and event officials will make every reasonable effort to ensure that the correct and appropriate ruling is made.
- 7. A referee will not call a foul unless, in their judgment, they have clear evidence of a foul. If the referee is not certain of the outcome of a shot or situation, the following guidelines are provided concerning various rules and their Applied Rulings:

| Rule  | When in question, presumption on situation seen |
|-------|---|
| 1-2-2 | No foul.  |

| Rule | When in          | question, presumption on situation seen                                 |
|------|------------------|---|
| Kuic | 1-3              | Equipment is legal.   |
|      | 1-3-c through g  | No foul. Warning to use caution may be issued.                          |
|      | 1-4              | The cue is legal.   |
|      | 1-8              | No foul.  |
|      | 1.11             | Time limits are not exceeded.   |
|      | 1.14             | Rack is acceptable. Warning to use caution may be issued.               |
|      | 1-15             | The shot is executed in time.   |
|      | 1-16, 1-42       | The shot or safety was properly called. Warning to use                  |
|      |                  | care in calling shots and acknowledging calls <i>must</i> be            |
|      |                  | issued to both players.   |
|      | 1-18, 1-19       | The stroke or shot is legal.  |
|      | 1-25             | The foot is in contact with the floor.                                  |
|      | 1-26             | The ball is not in motion.  |
|      | 1-29, 1-30, 1-32 | The shot is legal.  |
|      | 1-33-2           | There is no effect on the outcome of the shot.                          |
|      | 1-39, 1-41, 1-42 | Marking, coaching or interference has not occurred.                     |
|      |                  | Warning to use caution may be issued.                                   |
|      | 1-43, 1-44       | Concession has not occurred.  |
|      | 1-45 penalty     | Issue a more lenient penalty and unequivocal warning                    |
|      |                  | rather than a more severe penalty.                                      |
|      | 2.8, 6.11        | The safety was called. Warning to use care in                           |
|      |                  | calling and acknowledging safeties <i>must</i> be issued to <i>both</i> |
|      |                  | players.  |
|      |                  |   |

To emphasize, the above listed information is intended as guidance for officials, and is irrelevant if the referee is certain in their judgment that a situation has occurred. Once a ruling has been made by an official, players may not use the provisions of this rule to attempt to influence the decision.

8. When a referee is not present, a foul may only be called by a player involved in the game. See Rule 1.41, Coaching, for more detail and for team play exceptions.

# 9-4 Responsibility for Multiple Tables / Referee Presiding

- 1. BCAPL events are usually played with referees having responsibility for more than one table. In that situation, the following procedures apply:
  - a. Referees will not make any calls concerning the game on the table unless they have been properly called to the table by a player involved in the game. Exception: Unsportsmanlike Conduct may be called without having been called to the table.
  - b. When not called to a table, a referee's proximity to a table is not relevant, nor is the number of referees present or the number of tables in play. If a referee observes a foul on a nearby table, they are prohibited from making a call unless play was stopped prior to the act in question and they were properly called to the table.

- "Properly called to the table" means that the player requesting the referee's presence has complied with the requirements of Rule 1-9. If a referee that is summoned by a player observes the player's opponent already down on a shot, the referee will not attempt to interrupt or stop the player, and will not make any call concerning the shot if the player proceeds to shoot. If a dispute ensues after the shot, whether the player who summoned the referee properly notified the opponent whom shot will be determined solely by the judgment of the referee.
- If a referee observes a player about to commit an act that would be a foul, the referee will take no action to alert the player or stop the foul from being committed, regardless of whether they have been properly called to the table. Exception: after the referee has arrived at the table and before the shooter is down on a shot, if the shooter starts to proceed before the referee has authorized them to shoot, the referee will request the shooter to not proceed until authorized. (AR p. 101)
- When approaching a table to stop or suspend play for reasons other than being summoned by a player, a referee will not interrupt a player down on a shot, but rather will wait until that shot is completed before intervening.
- When directed by Administrative Authority, referees may come to the table without having been called in order to enforce items such as dress code or other violations of event regulations.
- 2. After having been properly called to a table, the referee takes over the responsibilities and duties of the non-shooting player, including acknowledging called shots or safeties. The non-shooting player must leave the table while their opponent is shooting, and does not necessarily have the right to occupy any particular position away from the table other than being in the chair.
- 3. When a referee is presiding over a match, the referee will make all calls concerning the match, and no request by the players is necessary. However, players may still request specific information from the referee as necessary.

#### 9-5 Protests, Rules Interpretations, and Final Authority

- 1. You may protest if you feel a referee has incorrectly applied the rules or made an incorrect rules interpretation. You must make your protest both immediately after the decision in question, and prior to the next shot being taken, or it will not be considered. Referees must honor your request, suspend play, and inform their supervisor or the appropriate event official of the protest.
- 2. Matters involving a referee's judgment may not be protested.
- 3. The Tournament Director or other designated event official is the final authority on all protests. They may, and should, consult with the senior referee present and other referees as necessary to gather information relative to the protest and for technical assistance if desired. However, no final decision on any protest may be made by any BCAPL referee while acting in the capacity of a referee.

- 4. Whenever possible, referees faced with unusual situations not specifically covered by the BCAPL rules must first look to the events' Administrative Authority for guidance before making a ruling. The tournament director or other designated event official with final protest authority is responsible for making rules interpretations in unusual situations.
- 5. If you have a specific issue concerning a referee's conduct that is not related to a judgment call or rules issue, you should contact the Administrative Authority or Head Referee of the event, or the BCAPL National Office.

#### 9-6 Soliciting Information

- 1. Referees may solicit information from any source to aid them in making their decisions. (AR p. 102)
- 2. If ruling on a situation or issue which occurred while a referee was not present, the referee will make their best effort to gather the appropriate information required to render a decision, and will make their decision based on that information. However, players are ultimately responsible for ensuring that they provide referees with all relevant information, and the referee is not responsible for information that is not offered or obtained. As in all other cases involving referees' decisions, after another shot has been taken no previous ruling may be changed or protested, even if it is later discovered that the referee had incomplete or incorrect information at the time of the ruling.

# 9-7 Suitability of Equipment

Referees will make their best effort to ensure that the tournament equipment is suitable for play and meets BCAPL requirements. During play, players may ask a referee to clean one or more balls, remove excess powder from the table bed or rails, or assist in any other way to keep the equipment playable.

#### 9-8 Penalizing Unsportsmanlike Conduct

Referees are obligated to ensure that players do not engage in any act or activity that, in the referee's judgment, is unsportsmanlike in nature. This includes, but is not limited to: actions that are embarrassing, disruptive, or detrimental to other players, spectators, referees, event officials, or the sport in general, or any act that makes a travesty of the game.

#### 9-9 Authority to Alter Rules

The Administrative Authority of an event may alter the BCAPL rules as necessary. If they choose to alter the rules in any way, the Administrative Authority must make a reasonable effort to ensure that:

- all players affected by the alteration are properly notified in a timely manner;
- b. the alterations are available to the affected players in writing;
- c. the alterations are properly detailed and complete;

d. if requested, the alterations are provided to the BCAPL National Office.

#### **RULES SECTION 10**

# APPLIED RULINGS

While great care has been taken to ensure that the BCAPL Rules are written as clearly and thoroughly as possible, situations will occasionally arise that do not perfectly fit within the framework of the rules. The human factor will also always be present, resulting in different people reaching different conclusions while reading the same language. The following material serves to describe the application of the rules to various situations. It is designed to illustrate and demonstrate the usage of the rules, and specifically intended to cover situations that otherwise might be open to question or differing opinions.

The Applied Rulings are presented in three formats. The first two, the brief descriptive note and the "situation-and-effect" style, are self-explanatory. The third is the "General Discussion". These are used for more in-depth rulings, and may be used in order to clarify the BCAPL's intent or reasoning behind the development of those rules. In some cases, there is even advice to players to help you avoid disputes. Notes and General Discussions and are not necessarily associated with the Situations that follow them. If a Situation requires further comment, a specific Discussion will follow the Situation.

The BCAPL recognizes that no set of rules will ever be perfect. Some issues may have been missed, or some rules or rulings may change over time for various reasons. The Official Rules and Applied Rulings will be reviewed continually, and adjustments will be made as necessary. New editions will be printed periodically with any changes included. If an issue should be considered important enough to require immediate attention, changes will be made and issued to League Operators and the membership via the BCAPL web site and by mail or e-mail. Please visit www.playbcapool.com and click on the "Downloads" link for access to new Applied Rulings issued after the publication of this document.

The Applied Rulings have been developed by the BCAPL National Office. They are to be taken as definitive, have the same effect as the rules, and are binding on players, referees and event officials during BCAPL events. Their application is specific to BCAPL play and is not intended to debate other interpretations, applications or practices outside of BCAPL play.

Shaded text highlights Applied Rulings that are significantly changed or new in the 2012 edition.

# APPLIED RULINGS: EQUIPMENT SPECIFICATIONS

**Mechanical Bridges** 

(also 1-3, Use of Equipment)

The design of a prosthetic device used by a physically challenged player falls under the

same guidelines as those provided for mechanical bridges. It is also permissible to have a device that is adjustable to various heights or permutations. However, the use of such a device is governed by Rule 1-3-e, and the device may not be elevated or supported by any other device or equipment.

## APPLIED RULINGS: DEFINITIONS AND DIAGRAMS

# Ball in Hand See AR 1.38, Ball in Hand Placement

#### Bank Shot; Carom Shot; Combination Shot; Kick Shot; Kiss Shot

Although the definitions for these shots refer to the "called ball", naturally these types of shots exist in games that are not call shot games. The references to the called ball in these definitions is specifically to support and emphasize the restrictions placed on these types of shots under Rule 1-16, Calling Ball and Pocket.

# Carom Shot; Kiss Shot (also see AR "Bank Shot")

The terms "carom" and "kiss" are sometimes used interchangeably, or described or interpreted differently by various per ons or authorities. The point of this ruling is specifically *not* to debate the distinct ons that may be commonly argued between the terms, or their application to other stuations such as defining procedures for calling shots. The terms are addressed in the definitions sufficiently, and clearly enough to impart their intent within the framework of these rules.

# Combination Shot (also applies to 1-16, Calling Ball and Pocket) (also see AR "Bank Shot")

General Discussion: On a combination shot, the called ball might not be the last ball in the series of balls struck or the first ball to be pocketed in the called pocket. In figure 10-1, the player may call the 12-ball in the corner pocket, intending to pocket it after the solid ball is pocketed first. It is still a combination shot as defined.

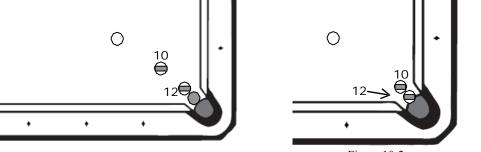


Figure 10-1 Figure 10-2 68

Figure 10-2 depicts a combination shot. This figure is included specifically to emphasize the provision of Rule 1-16-3 that a combination shot, no matter how obvious it may appear, *must* be called. If the shooter pockets the 12-ball in Figure 10-2 and does not call the shot, the inning is ended.

However, in Figure 10-3, if the shooter in an 8-Ball game, having stripes as their established group, addresses the 12-ball, the shot would be considered obvious, and any contact of the 12-ball with the solid ball would be an incidental kiss. Even if the solid ball falls in before, after, or at about the same time as the stripe, it will not be considered a combination shot.

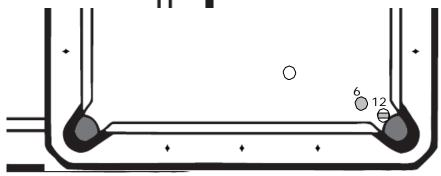


Figure 10-3 Figure 10-4

The number of balls left on the table or their position on the table is irrelevant to the requirement to call all combinations. In figure 10-2, it would not matter if the 10-ball and 12-ball were the last two stripes on the table. The requirement to call the 12-ball is still in effect.

In practice, you may protect yourself against any possible detrimental effect of Rule 1-16 by calling all shots that may have even a remote appearance of a combination, and communicating your intentions clearly to your opponent. If a shot is disputed after the fact, the referee's judgment will be final concerning whether the shot was a combination.

Figure 10-4 applies to Situation 1.

1. Situation: Player A has solids. Player A, without calling the shot, shoots the 6-ball into the 12, pocketing the 6-ball after the 12-ball.

Ruling: Player A's inning ends. Player B accepts the table in position.

<u>Discussion:</u> This type of shot is included in the definition of "Combination", and therefore must be called.

#### **Double Hit**

See AR 1.30, "Double Hit"

See Applied Ruling 1.9, Stopping Play

#### Illegal Break

Depending on specific game rules, it is possible to have an illegal break without a foul, or an illegal break and a separate foul on the same shot.

#### **Kick Shot**

See AR "Bank Shot"

## **Kiss Shot**

See AR "Bank Shot"

#### Legal Break

The requirements for a legal break generally apply only to the action of the balls on the table. Depending on specific game rules, it is possible to have a legal break and a separate foul on the same shot (e.g., violation of Rule 1-33-7-d.)

#### **Obvious Shot**

See Applied Ruling "Safety", and Applied Ruling 1-16, Calling Ball and Pocket.

#### Pocketed Ball Scratch

1. Situation: (a) an object ball (b) the cue ball, comes to rest touching both the bed of the table and one or more previously pocketed balls in a full pocket.

Ruling: (a) The referee will judge whether, if the supporting ball(s) in the full pocket were removed, the ball would fall into the pocket or remain on the bed. The ball will then be pocketed or placed as judged and play will continue. (b) scratch.

2. Situation: An object ball rebounds from a pocket because of a ball, piece of equipment, or other obstruction in the pocket, and (a) stops on the bed of the table; (b) lands on the floor.

<u>Ruling:</u> (a): the ball is not pocketed. Play continues based on the result of the shot. (b) foul, unless caused by equipment left by the opponent. (See AR 1-3, Use of Equipment, Situation 4.)

3. Situation: The cue ball rebounds from a pocket because of a ball, piece of equipment, or other obstruction in the pocket. and lands on the bed of the table.

APPLIED RULINGS

<u>Ruling:</u> (a): scratch, unless caused by equipment left by the opponent. (See AR 1-3, Use of Equipment, Situation 4.)

<u>Discussion</u>, <u>Situations 2 and 3</u>: While a referee, if available, may assist in clearing pockets, the player is ultimately responsible for ensuring that pockets are clear of their own equipment or pocketed balls.

<u>4. Situation:</u> A ball drops into a pocket and, without rebounding from the pocket, and then falls to the floor because of a flaw in the pocket or ball-return system.

Ruling: The ball is pocketed.

#### **Push Shot**

Do not confuse the term "Push Shot" with a double hit. They are not the same thing. A push shot occurs when, intentionally or unintentionally, the cue tip rests on the cue ball significantly longer than during a normal stroke, essentially resulting in the cue "shoving" the cue ball as opposed to "striking" it. Whether a push shot has occurred is at the sole judgment of the referee.

Safety (also "Obvious Shot")

<u>General Discussion:</u> The definition of "safety", and safety play in general, is affected by issues similar to the ones discussed in the Applied Ruling for "Combination". The most common issue is the possible conflict between the "undeclared" safety that results in a pocketed ball and whether or not the shot was obvious. By "undeclared" safety, we mean a shot in which the player does not intend to pocket a ball yet does not declare a safety, which many players frequently do when playing what they perceive as simple defensive shots.

There are no diagrams for this discussion because there are countless possibilities. The problem occurs when a player, successfully attempting to play defensively and leaving the cue ball in a difficult position, also *unintentionally* pockets a legal object ball on the same shot. The player had no idea the ball was going to be pocketed, and so did not declare a safety. Neither player wants to shoot from the resulting difficult position of the cue ball, so a dispute ensues about whether or not the pocketed ball could have been considered obvious.

In many situations like this, the unintentionally pocketed ball is the result of a shot that is defined as not obvious. Such shots do not apply to this discussion because they *must* be called, so the issue cannot arise. If no call is made before such a shot and a ball is pocketed, the shooter is prohibited from continuing by rule.

However, it is possible that a situation may arise in which the pocketed ball is the result of shot that falls under either subsection (d) or (e) of the definition of "Obvious Ball". In those situations, the referee is the sole judge of whether the shot was obvious, and therefore whether the shooter must continue (in the case of an "obvious shot" ruling), or whether the incoming player must accept the table in position (in the case of a "not

obvious" shot ruling.)

In this situation, the shooter's opponent may not necessarily use the provision of Rule 1-16-2 to argue that a shot was obvious under the framework of the safety rules simply because they did not question the shot before it occurred. That is not within the intent of the rule.

As with combinations, there is a simple way you can protect yourself from any possible detrimental effects of the safety rules: always call a safety if you do not want to shoot again, and always communicate your intentions clearly and verbally to your opponent. While it is not required by the rules to call a safety if you are playing defensively and not attempting to pocket a ball, and while it is true that many simple defensive shots are not actually "safety" shots as defined by the rules, there is no prohibition against declaring a safety even if you do not intend to pocket a ball. Then, if you do accidentally pocket a ball, there will be no dispute. Otherwise, it will be a judgment call by the referee.

Situation 1: Player A calls a ball and pocket, and at the same time calls a safety. Player A completes the shot as intended, pocketing the called ball.

Ruling: Player A's inning is ended. The safety takes precedence over the called shot, and is enforced according to the General Rules and specific game rules.

## APPLIED RULINGS: GENERAL RULES

#### 1-1 Player Responsibility

See Applied Ruling 1-45, Unsportsmanlike Conduct

#### 1-2 Acceptance of Provided Equipment

In the event of sub-standard equipment, play might not be stopped or delayed unless conditions are severe. Particularly in tournament play, or other circumstances when time is limited, a match may be required to begin or continue on equipment such as a dirty or unlevel table. The final decision whether to start or continue play is solely at the judgment of the referee or Administrative Authority. If play continues, the Administrative Authority should make their best effort to correct the problem as soon as possible.

1. Situation: Player A, preparing to shoot a ball along the cushions and across the mouth of a side pocket, either pushes on the tip of the cushion or manipulates the cloth at the tip of the cushion at the side pocket.

Ruling: Foul, regardless of whether or not Player A attempts a shot.

2. Situation: Player A, preparing to shoot, notices that the table spot is coming loose from the cloth and, being in the line of their shot, may affect the shot. Player A: (a) without consulting a referee or their opponent, removes the spot before shooting; (b) requests a

referee to remove or replace the spot.

<u>Ruling:</u> (a) - Foul, regardless of whether or not Player A attempts the shot; (b) the referee will, at a minimum, remove the spot, and replace it if possible in a manner that does not delay the game unnecessarily.

<u>Discussion:</u> If requested, the referee will immediately address and correct the condition if possible, subject to time restraints and equipment availability as determined by the Administrative Authority of the event.

It is not necessarily reasonable to expect that a player should be responsible for an in-depth knowledge of every detail of the provided equipment. Certain flaws or defects in the equipment may escape notice until they are likely to affect a specific situation. If it is reasonable to expect that the problem would be corrected if found before a game commenced, then it should be corrected during the course of a game, time and resources permitting.

However, players are still bound by the procedural requirement to gain the permission of a referee or event official before making an alteration. If a player performs any act altering the provided equipment without such permission, it is a foul.

#### 1-3 Use of Equipment

<u>Rule 1-3-1-c:</u> Instances have been documented in which chalk that appears to closely match the color of the cloth actually appears as a contrasting color when it comes off on the cloth. Chalk proven to cause this problem may be prohibited despite the initial appearance of compatibility.

1. Situation: Player A lays their cue on the table to help line up a shot, then uses a second cue, a mechanical bridge, or other equipment to assist as well

Ruling: Foul. Only a single cue, held in the hand or not, may be used.

2. Situation: Player A, attempting to gain additional reach, partially unscrews their jointed cue in order to lengthen it.

Ruling: Legal

3. Situation: Player A, preparing to shoot a jump shot, unscrews the extended butt from their jump-break cue and places it in a pocket. They then forget that the butt is in the pocket and leave it there after their inning. Player B shoots and a ball (a) rebounds from the pocket; (b) is pocketed despite the presence of the butt.

<u>Ruling:</u> (a) foul on Player A; (b) The result of the shot stands and the game continues.

Discussion: With the exception of chalk left on the rail, if equipment used by a

player and left at the table directly interferes with their opponent's shot, it is a foul on the player that left the equipment. If a player leaves equipment at the table and it is discovered before it interferes with the game, or if it interacts with the balls during a shot without causing a disadvantage to the opponent, it shall be removed without penalty, but a warning may be issued.

4. Situation: Player A shoots and a ball leaves the bed of the table, strikes a piece of Player B's personal chalk that they left on the rail, and falls back on the bed of the table.

Ruling: Foul.

<u>Discussion:</u> Personal chalk left on a rail is an exception to the responsibility principle of Rule 1-3-1 as applied in Situation 3 above. Personal chalk is considered a hazard for the shooter regardless of ownership.

5. <u>Situation:</u> Player A, with ball in hand, places the cue ball very close to two object balls that are near each other, one legal and one illegal. Player A then picks up the cue ball and re-places it in a different position before shooting toward the same object balls. Player B calls a foul for measuring.

<u>Ruling:</u> Whether Player A attempted a measurement is determined by the referee's judgment. The referee must carefully consider the position of the table and information gathered from the players concerning Player A's actions.

<u>6. Situation:</u> Player A uses markings, inlays or rings on their cue, their finger, or a piece of chalk to measure a gap between two balls or between a ball and a cushion.

Ruling: Foul. Violation of Rule 1-3-g.

7. Situation: Player A aligns a bank shot or kick shot by using their cue or hands to judge the distance between a ball and pocket, ball and cushion, or between balls.

<u>Ruling:</u> Legal under 1-3-f. The prohibition on measuring under Rule 1-3-g applies specifically to the items listed. However, in measuring for banks or kicks, the only device that may be used (in addition to your hands) is a single cue (Situation 1 applies).

8. Situation: Player A places a mark on their ferrule or other part of the cue in order to keep the cue aligned a certain way for every shot.

Ruling: Legal.

# 1-4 Cue Requirements;

#### 1-11 Time-Out

1. Situation: After a match begins, a player wishes to borrow or purchase a cue or other equipment for use in their match.

APPLIED RULINGS

<u>Ruling:</u> A match may not be delayed to borrow or buy equipment. A player may borrow equipment from someone in the immediate vicinity of the table, but may leave the area to borrow or purchase equipment only during an authorized time-out.

2. Situation: Player B questions the legality of Player A's cue and summons a referee (a) before Player A has used the cue to execute a shot; (b) after Player A has used the cue to execute a shot. In both cases (a) and (b), the referee determines that the cue is illegal.

Ruling: (a) No foul, but the cue must be removed from play; (b) Foul.

## 1-5 Starting Time of Match;

#### 1-11 Time-Out

"Present at the table" means in the immediate vicinity of the actual table or tables to which the match is assigned. While that may be taken to include the area immediately outside the rails, seating, or other barriers defining the players' area, not much leeway will be granted. For instance: just entering the doors of the room that are a considerable distance away and then hurrying to get to the assigned table does not constitute presence at the table.

If there is confusion over an administrative issue or if a player has been summoned by a Tournament Director or their representative, the presence of the player at the tournament desk may be sufficient. All cases involving presence at the table are decided at the sole discretion of the referee or Tournament Director.

#### 1-7 Beginning and End of Game or Match;

#### 1-38 Ball in Hand Placement

1. <u>Situation:</u> Player A, with ball in hand and preparing to break with the cue ball resting in the kitchen, adjusts the position of the cue ball very slightly with a motion of the cue that meets the definition of "Legal Stroke".

Ruling: Foul.

<u>Discussion:</u> Placement of the cue ball in preparation for a break shot is no different from placement any other time that you have ball in hand. Rule 1-38-1 applies. (For 8-Ball, also see Applied Ruling 2-3 Situation 1.)

# 1-8 No Practice Allowed During Match

1. Situation: During a match, Player A approaches an unused table on which there are some object balls and a cue ball. Player A then (a) assumes a normal stance and bridge and shoots the cue ball directly into a pocket; (b) without assuming a normal stance or forming a bridge, uses a forward stroke motion to tap an object ball, contacting the ball with the tip of the cue and rolling it a few inches.

Ruling: (a) and (b): Foul.

<u>Discussion:</u> Any forward stroke motion that includes the tip contacting any ball will be considered a shot, regardless of whether or not a shooting stance or bridge is used, or whether or not the ball contacted is a cue ball or an object ball. Simply put, if the act would be considered a stroke or shot during the course of a game, it will be considered a practice stroke or shot as well. Exceptions: see Situation 2.

2. Situation: Between games of a match, and on the same table as the match is being played on, it is Player A's turn to break. Player A uses a cue to push balls left over from the previous game down to the foot of the table, contacting the balls with the cue tip in a forward stroke motion.

<u>Ruling:</u> Legal, provided there is no indication that Player A is attempting to practice or gain knowledge about the table with the strokes. While not encouraged, moving balls to the opposite end of the table for racking is considered an exception to Rule 1-8.

<u>Team play:</u> In team play, the timing of a foul issued because of practice by a player not actually playing a game at the time of the offense is dependent on the arrival of the referee at the tables involved in the match. If the referee verifies that practice has occurred, they will proceed to the tables the match is being played on and suspend play on all tables regardless of the progress of any game (Rule 9-4-1-e applies). The penalties for the foul shall then immediately be applied to all tables.

If a table is between games when play is suspended, no penalty will be applied to that table. If all tables are between games, no penalty is applied on the first offense but a warning will be issued to the offending team's captain. For second and subsequent offenses, if all tables are between games when the penalty is applied then the offended team will be:

- a. awarded the option to break if it is not their turn to break;
- b. awarded ball in hand on the first shot after the break if it is their turn to break. The penalty is not applied if there is a foul on the break
- 1-9 Stopping Play;
- 1-10 Suspended Play
- 1-16 Calling Ball and Pocket
- 1-42 Non-Shooting Player Requirement

Also Definition: "Down on the Shot"

General Discussion: When requesting that a player at the table stop shooting, or when requesting information concerning what shot is being played, requests should be made as soon as possible. While Rules 1-9-1 and 1-16-2 specify that questions must be asked prior to a player being down on a shot, situations may arise in which it is not apparent what the shooter intends to do before they start to go down on the shot.

Remember that, by definition, "down on the shot" means having settled completely into a shooting position with a bridge established and pre-shot practice strokes, if any, imminent

or in progress. While the player's shooting style will be considered, simply leaning over the table and placing the bridge hand on the bed does not necessarily constitute being down a shot.

In particular, a normally quick shooter may not use their style as an excuse to short-circuit their opponent's right to obtain information. Players that choose to use a style that has little or no pre-shot routine, or a style that has no warm-up stroke motions, must take extra care to either communicate their intentions to their opponent or allow their opponent sufficient time to ask questions or summon a referee.

In no case may a shooter, regardless of their style of play, intentionally try to get down on a shot quickly in an attempt to prevent an opponent from asking a question or stopping play. It is also not permissible to lead the non-shooter to believe that you intend to play one shot, then quickly adjust and play a different shot without giving them time to request information or stop play. Either of those situations may be treated as Unsportsmanlike Conduct.

If a shooter has just leaned over the table to assume a shooting position but has not yet firmly established the position and started or prepared to start practice strokes, it is still permissible to stop play. At the same time, to help prevent that situation from occurring, when in the chair you must make a reasonable effort to remain alert and to anticipate situations in which you may want to stop play or request information, and do so before the shooter starts to go down on the shot.

If you wish to stop play in order to summon a referee, you must clearly let your opponent know and ensure that your opponent acknowledges your request. If, during your opponent's turn, you leave the table or area to summon a referee without first stopping play, your opponent may continue to shoot without penalty.

Thorough and clear communication is required of all players. If a dispute arises, or if players have persistent problems regarding this issue during a match, the referee will be the sole judge of what remedies or penalties shall be imposed, and both players may be subject to unsportsmanlike conduct warnings or penalties.

Violations involving shooting while play is stopped or suspended do not require that the stroke or shot take place on the table on which the suspension is in effect. A stroke or shot on any table at the event venue is illegal under Rules 1-9 and 1-10.

During extended stoppages or suspensions caused by unusual circumstances (e.g., loss of power or equipment failure,) referees or event officials may temporarily suspend Rule 1-8 at their discretion and allow players to practice during the delay.

1. Situation: Player A is completely down on the shot with a bridge established. As Player A is preparing to shoot, Player B requests a stoppage. Player A attempts to halt their shot, but contacts the cue ball. The resulting action of the balls would normally constitute a foul.

Ruling: Foul on Player B. Player A accepts the object balls in position.

Remember that, by definition, "down on the shot" means having settled completely into a shooting position with a bridge established and pre-shot practice strokes, if any, imminent 78

Discussion: This situation is an exception to the principle that a foul by one player can override an earlier foul in the same inning (see Applied Ruling 1-24 Situation 1). The result of Player A's action was directly caused by Player B's untimely interruption, and the shot that would have been a foul does not override the foul by Player B.

2. Situation: Player A calls a shot and Player B requests that play be stopped so a referee may be called. While waiting for a referee, Player A decides to play a different shot, and shoots without the permission of Player B or the referee.

Ruling: Foul on Player A. Even if the shot is changed, once play has stopped Player A must receive permission from either a referee or Player B to shoot.

#### 1-10 Suspended Play

See AR 1-9, Stopping Play

#### 1-11 Time-Out

See AR 1-4, Cue Requirements, and AR 1-5, Starting Time of Match.

#### 1-13 **Breaking Subsequent Games of a Match**

General Discussion: It is your responsibility to know when it is your turn to break. If the incorrect player breaks a game and the error is discovered before the game is completed, the game will be re-racked with the proper player breaking. If the error is not discovered until after the game is completed then the results of the game are final.

When the procedure for breaking subsequent games of a match calls for alternating breaks, if the incorrect player breaks a game and the error is discovered after the game is completed, the original order of the break in the following games shall remain as if no error had occurred.

The winner of the lag decides who breaks the first game of the match. In subsequent games, the break must follow the procedure required by either specific game rules or event regulations. You may not voluntarily pass the break to your opponent. Intentionally executing an illegal break in order to avoid breaking will be penalized as Unsportsmanlike Conduct.

To ensure play is not delayed, an undue amount of time shall not be spent attempting to put out a perfect rack if the apex ball will not stay exactly on the foot and the ball consistently shifts eligibile. position of the remaining balls to match the position of the settled apex ball.

#### 1-15 Shot Clock Procedures

(also see AR 9-4, Calling Fouls)

<u>General Discussion:</u> The shot clock procedures for BCAPL play are designed to ensure accelerated play if the Administrative Authority deems it necessary. Referees will observe matches and provide advice to the Administrative Authority, but they will not normally place a match on a shot clock on their own unless they have judged that a player is delaying a match in an unsportsmanlike manner.

Experience clearly shows that complaints from players are most always the result of a clash of styles between a speedy player and a deliberate player, which does not justify placing a match on a shot clock. Historically, when referees observe players accused of playing slowly, it is rare for the *average* shot time of the "slow" player to exceed 45 seconds. You are not encouraged to pursue relief from a referee unless circumstances are severe.

When a player is down on the shot at the ten-second mark, the pause in the shot clock is intended to allow the player to complete their normal shooting routine without fear of having a foul announcement made as they are preparing to execute the stroke. The pause is not intended to give the player an extended amount of time to continue studying the table. If the referee judges that a player is abusing the pause in order to gain an unfair advantage with respect to studying the table or making decisions, the referee may announce "ten" at their discretion and the shot clock will resume as provided for in Rule 1-16-3-c.

1. Situation: After having announced "ten" the timekeeper calls "foul" just as Player A is moving the cue forward on a shot, and the cue tip does not contact the cue ball before the foul is called. The player cannot stop the cue in time to keep the shot from occurring.

Ruling: Foul. Player B accepts the object balls in position.

# 1-16 Calling Ball and Pocket also applies to definition of "Obvious Shot"

(also see AR 1-9, Stopping Play, and AR "Combination Shot")

<u>Terms:</u> When the term "call" or "calling" is used in the rules or Applied Rulings, it refers to the act of a player explicitly communicating their intentions to their opponent, either verbally or by gesture, for the purpose of calling a shot defined as not obvious. Likewise, a reference to "not calling", "without calling" or 'did not call", indicates that the player did not explicitly communicate their intentions before a shot defined as not obvious.

<u>Referee's presence:</u> When a referee is at the table, they assume the duties and responsibilities of the non-shooting player, and any statement made by the shooter and heard by the referee, such as calling a shot, shall be considered sufficient notification to the non-shooting player. For shots other than those defined as not obvious, if a referee at

**OFFICIAL RULES OF THE BCA POOL LEAGUE** a table is satisfied that the intended shot is made, the referees judgment takes precedence over any doubt that the player in the chair may have.

Figure 10-5 applies to the following situations. Multiple shots are represented. In all cases, Player A is shooting and all object balls are legal balls.

1. Situation: Player A, with the cue ball at position C1, addresses the shot to pocket the 2-ball in pocket A. Both players consider the shot obvious. Player A misses the direct shot and the 2-ball travels four cushions around the table, returning to be pocketed in A.

Ruling: Legal. Player A's inning continues. Rule 1-16-7 applies.

<u>2. Situation:</u> Player A, with the cue ball at position C2, addresses the shot intending to play a combination shot and calls the 7-ball in pocket C. Player B acknowledges the call. The 3-ball misses the 7-ball entirely, but the cue ball follows behind and contacts the 7-ball, pocketing it in C.

<u>Ruling:</u> Legal. Player A's inning continues. The fact that the combination was not completed as intended is overridden by the fact that the called ball was made in the called pocket.

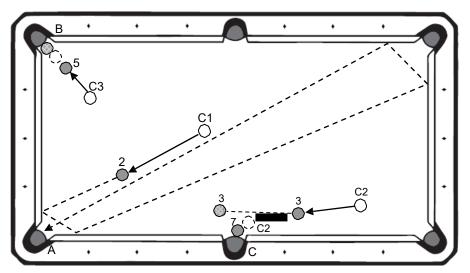


Figure 10-5

3. Situation: Player A, with the cue ball at position C3, addresses the shot to pocket the 5-ball in pocket B. Both players consider the shot obvious. The 5-ball rattles in the jaws of pocket B and stops, after which the cue ball follows behind it and pockets it into Pocket B.

<u>Ruling:</u> Legal. Player A's inning continues. Incidental contact under Rule 1-16-1.

Note: The rulings and principles for Situations 1 and 3 do not apply to Bank Pool, in

which the specific number of rails to be contacted must be designated in advance and incidental kisses are not permitted.

4. Situation: (Material moved to Rule 1-17-2.)

#### 1-19 Legal Shot

(also see 1-49, Balls Settling or Moving)

1. Situation: Player A mistakes an object ball for the cue ball and shoots with the object ball unintentionally acting as the cue ball.

Ruling: Foul. Player B accepts the object balls in position.

<u>2. Situation:</u> Player A shoots and the intended object ball rebounds from the pocket. Neither the cue ball nor any other ball contacts a cushion or is pocketed.

<u>Ruling:</u> the ball is not pocketed, but the shot is legal. For meeting the requirements of Rule 1-19-1-b, any ball that rebounds from a pocket is considered to have contacted a cushion.

3. Situation: Player A shoots and the intended object ball comes to rest within the mouth of a pocket but without contacting a cushion. The edge of the ball is past the nose of one or both cushions (Figure 10-6). Neither the cue ball nor any other ball contacts a cushion or is pocketed.

<u>Ruling:</u> Foul. The edge of a ball coming to rest past the nose of a cushion does not constitute contact with the cushion.

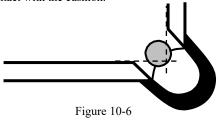


Figure 10-7 applies to Situation 4. The 3-ball near pocket A has been declared frozen to the cushion.

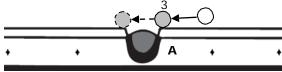


Figure 10-7

4. Situation: Player A, with the 3-ball as a legal object ball, contacts the 3-ball, driving it across the mouth of the side pocket and contacting the cushion on the other side. Neither the cue ball nor any other object ball contacts a cushion or is pocketed.

16-1.

Note: The rulings and principles for Situations 1 and 3 do not apply to Bank Pool, in

Ruling: Legal shot.

5. Situation: The case ball simultaneously contacts a cushion and an object ball trozen to that cushion. There are no other balls or cushions contacted and no ball is pocketed.

Ruling: Legal shot.

Figure 10-8 applies to Situation 6. Multiple shots are represented. The 1-ball, 4-ball and the 6-ball have been declared frozen to the cushion.

<u>6. Situation:</u> (a) Player A, with the 7-ball as a legal object ball, shoots at the 7. The cue ball contacts the 7-ball, and then contacts the 1-ball. Neither the 7-ball nor the 1-ball contacts any other cushion. The cue ball does not contact a cushion. (b) Player A, with the 4-ball as a legal object ball, shoots at the 4. The cue ball contacts the 4-ball, and then contacts the 6-ball. Neither the 4-ball nor the 6-ball contacts any other cushion. The cue ball does not contact a cushion.

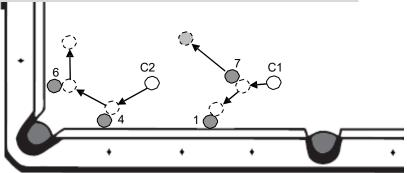
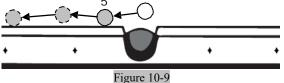


Figure 10-8

<u>Ruling:</u> (a) and (b) - Foul. Since the balls were declared frozen, the cue ball contacting them does not constitute cushion contact. Rule 1-19-5 applies.

Figure 10-9 applies to Situation 7. The 5-ball near pocket A has been declared frozen to the cushion.



<u>7. Situation:</u> Player A, with the 5-ball as a legal object ball, contacts the 5-ball, driving it away from the cushion. Then, because of an imperfection in the table or other reason, the 5-ball returns to the same cushion without contacting another ball. Neither the cue ball nor any other object ball contacts a cushion or is pocketed.

<u>Ruling:</u> Foul. To be legal, the 5-ball must contact a ball before returning to the cushion it was frozen to at the beginning of the shot.

## 1-20 Cue Ball Frozen to Object Ball or Cushion

#### 1-30 Double Hit

(also see Applied Ruling, "Double Hit", and Applied Ruling 9-2 Situations 1 and 2)

General Discussion: Figure 10-10 shows an example to demonstrate the effect of Rule 1-20-4.

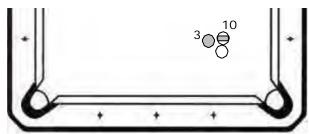


Figure 10-10

The cue ball is frozen to the 10-ball, with the 3-ball close by but not frozen to the cue ball. Under Rule 1-20-2, the shooter may shoot toward the 10-ball using any legal stroke, and by rule the contact between the cue ball and the 10-ball will be legal. However, if the shooter elects to use an angle that drives the cue ball toward the 3-ball, there is a possibility that a violation of Rule 1-30 may occur with respect to the cue ball and 3-ball, creating a double hit foul under Rule 1-30 regardless of the legality of the initial contact with the 10-ball.

This is only one of countless possibilities. Care should be taken anytime another object ball or cushion is near the frozen cue ball, as well as near the ball or cushion to which it is frozen.

When the cue ball is frozen cue to an object ball, a foul can still occur if the cue tip is kept in contact with the cue ball for longer than a normal stroke, resulting in a push shot.

# 1-23 Calling Fouls / Fouls Not Called

<u>General Discussion:</u> There is no requirement for a player that fouls to make their opponent aware of the foul. Also there is no <u>requirement</u> that an incoming player, before taking ball in hand, confirm that a shooter has fouled.

While the BCAPL hopes that good sportsmanship and good communication prevail, situations will inevitably arise in which there is a disagreement between players whether a foul was committed. In such a situation, if the incoming player takes ball in hand without consulting with their opponent, and then a referee cannot positively determine that the opponent did indeed foul, the incoming player has touched the cue ball with no basis to do so, and will be charged with a foul. However, the basis for the foul will be

Rule 1-33-7-a, and it will not be considered a deliberate foul under Rule 1-40-a.

If a foul occurs on the last shot of a game, or if scoring errors occur at the end of a game or in the game count, you must call the foul or note the error before the break shot of the next game has occurred. If the foul or errors in question occur in the last game of a match, they must be noted before both players have left the playing area.

#### 1-24 **Multiple Fouls**

1. Situation: Player A commits a foul during the shot. Player B approaches the table to take ball-in-hand and picks up the cue ball while the cue ball or any other ball on the table is still in motion.

Ruling: Foul on Player B under Rule 1-40(d).

Discussion: In general, if one or more fouls is committed by each player during the same shot, the last foul overrides the earlier fouls and is the only foul enforced. (Exception: see Applied Ruling 1-9 Situation 1).

#### 1-28 Jumped Balls;

#### 1-34 Jump and Massé Shots

When reading and applying the rules, take care not to confuse the terms "jumped ball" and "jump shot". Jumped balls are balls that leave the table in accordance with the definition as provided. On a jump shot, neither the cue ball nor the ball it jumps over are properly called "jumped balls".

#### **Double Hit** 1-30

#### 1-32 Miscues

Rule 1-30-2: The term "fine angle" used in Rule 1-30-2 is often referred to in various other ways, including the common terms "thinning", "feathering", "sharp cut" or "barely grazing". However, when attempting to avoid a foul by complying with the provisions of the rule, there is not necessarily a particular angle that will guarantee a legal shot in any given circumstance. Whether a shot of this type is legal is affected by several factors, and the referee's judgment is final. Please see the discussion at Applied Ruling 9-2 Situation 2 for additional information.

General Discussion, Rule 1-30 and 1-32 – Double Hits vs. Miscues. The general miscus of Rule 1-30 is to regulate double hits resulting from multiple tip contacts or continuous contact during the stroke, caused because of the cue ball's proximity to a nearby ball or General Discussion, Rule 1-30 and 1-32 - Double Hits vs. Miscues: The general intent of cushion.

In that situation, however, it is also possible that an unintentional miscue may happen, and a double hit foul will occur with the second contact being with the ferrule or the shaft, as opposed to the tip.

During a simple miscue, the ferrule or shaft also contacts the cue ball, but an

unintentional miscue is not penalized as a foul, even if the cue ball contacts the object ball after the miscue.

The difference between the two situations is that in the double hit, with the ferrule or shaft causing the second contact, the second contact with the cue ball comes *after* the cue ball has contacted the object ball. With a simple miscue that is not a foul, the contact with the ferrule or shaft comes *before* the cue ball contacts the object ball.

A simple miscue, with no associated double hit foul as described above, has no effect on a shot under the rules. If there is no associated double hit, and a called ball is pocketed despite a miscue, it is simply a lucky occurrence for the shooter.

When a miscue occurs and the cue ball contacts the intended object ball, the timing of whether contact with the ferrule or shaft occurs before or after the cue ball contacts the object ball, and therefore the decision on whether the shot is a simple miscue or a double hit foul, is at the sole judgment of the referee.

An unintentional miscue may result in an extreme deflection of the cue ball from its intended path because of contact with the ferrule or shaft of the cue. Such an unintentional deflection, in and of itself, is not a foul. However, after a miscue, any further intentional contact with the cue ball because of a sweeping or raking motion of the cue is a foul under Rule 1-40-b.

1. Situation: Player A, (a) while breaking, or (b) on a shot after the break, accidentally contacts the cue ball during a practice stroke, then immediately executes a shot while the cue ball is still in motion or after it has come to rest.

<u>Ruling:</u> (a) and (b): Foul under Rule 1-30, regardless of whether the second stroke was deliberate or impulsive.

#### 1-32 Miscues

See AR 1-30, Double Hit

## 1-33 Disturbed Balls (Cue Ball Fouls Only)

#### 1-40 Deliberate Foul

Also 1.7, Beginning and End of Game or Match Also see AR 1.48, Non-Player Interference

<u>General Discussion:</u> The term "cue ball fouls only", while a misnomer, is so commonly used that the BCAPL will continue its use. However, as the rule describes, it clearly does *not* mean that no fouls can occur if the cue ball is not involved. The term applies to fouls involving disturbed balls under Rule 1-33.

The term "outcome of the shot" is considered to mean only the action of the balls on the table as a result of the immediate shot, and is not related to the ending position of the table or any effect the ending position may have on the desires, strategy or intentions of the offended player.

The effect of the above statement is that, while extremely rare, it is possible that a foul may be committed under Rule 1-33 that results in the offended player being left in an undesirable position. However, the possibility of such an event is outweighed by the offended player (in most games) having ball in hand and the strategic advantages that are inherent with it.

If it can be determined that an offending player deliberately created a situation that was detrimental to the offended player by abusing the provisions of Rule 1-33, it may be considered unsportsmanlike conduct and the offended player may be awarded a remedy to counteract the undesirable position.

Whether a ball has passed through the area originally occupied by a disturbed ball is at the sole judgment of the referee.

Discussion, Rule 1-33-6: The "game winning ball" is designated by rule in 8-Ball, 9-Ball and 10-Ball. In One Pocket and Bank Pool, a ball is designated as the game-winning ball if it is the last ball on the table and the shooter needs only one more ball to win the game. There is never a specific game-winning ball in 14.1 Continuous.

1. Situation: Player A accidentally moves an object ball while establishing their bridge. Then, while standing up off the shot to resolve the situation, Player A again accidentally touches or moves the same object ball.

Ruling: The second or subsequent accidental touches on the same object ball are considered to be a single act. Player B may elect options in accordance with Rule 1-33-3. Only the original position or final position of the disturbed ball may be elected. Intermediate positions between accidental movements may not be elected.

2. Situation: Player A accidentally disturbs an object ball and, (a) while the disturbed ball is still in motion or (b) after it comes to rest, intentionally touches it or picks it up to replace it before Player B makes a decision on restoration.

Ruling: Foul under Rule 1-33-3. In (a) Player B may elect to have the ball restored or placed in its disturbed location. In (b) the disturbed ball must be restored.

Figure 10-11 applies to Situations 3-5. Player A is bridging over the 3-ball while shooting at the 10-ball and disturbs the 3-ball by accidentally contacting it with the cue during the forward stroke of the shot. Multiple outcomes are represented. The inset is detailed in Figure 10-11a.

3. Situation: The 3-ball touches the cue ball.

Ruling: Foul under Rule 1-33-7-c.

4. Situation: The 3-ball does not contact the cue ball but moves along the line of the shot and comes to rest as indicated in figure 10-11a. The cue ball moves along path C-1.

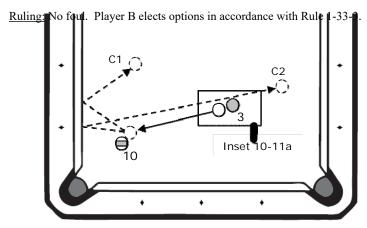


Figure 10-11

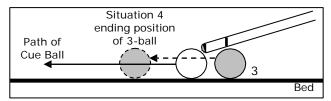


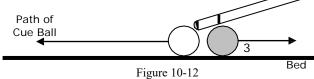
Figure 10-11a

<u>Discussion:</u> Be careful not to confuse the terms involving disturbed balls. A disturbed ball is not a ball set in motion as a result of the shot, and the area originally occupied by a ball set in motion as a result of the shot is not relevant. In this situation the cue ball is not a disturbed ball. The fact that the 3-ball passed through the area originally occupied by the cue ball is irrelevant.

<u>5. Situation:</u> The 3-ball does not contact the cue ball but moves along the line of the shot and comes to rest as indicated in figure 10-11a. The cue ball moves along path C-2.

<u>Ruling:</u> Foul. The cue ball passed through the area originally occupied by the disturbed 3-ball.

Figure 10-12 applies to Situation 6.



<u>6. Situation:</u> While Player A is shooting, during the backwards motion of the cue immediately prior to forward motion of the stroke, the cue accidentally contacts the 3-ball

and moves it away from the cue ball as indicated. The shot is then executed.

Ruling: No foul. Player B elects options in accordance with Rule 1-33-3.

<u>Discussion:</u> This situation is an exception to the strict interpretation of Rule 1-33-2 and 1-33-4. At the beginning of the shot, even if the cue ball is within the area originally occupied by the disturbed ball (1/4" or closer), the initial motion of the cue ball, away from the original position of the disturbed ball, is not to be construed as a ball set in motion passing through the area originally occupied by the disturbed ball. However, if the cue ball returns to that area later in the shot, Rule 1-33-4 then applies and the shot becomes a foul.

If the referee judges that the motion of the disturbed ball is intentional, it will be considered a deliberate foul under Rule 1-40-c.

7. Situation: Player A commits a foul, after which the cue ball is still on the table. Player B approaches the table and accidentally picks up an object ball, mistaking it for the cue ball. No other ball is disturbed.

Ruling: No foul on Player B. The object ball is restored and Player B continues with ball in hand.

8. Situation: Player A is down on a shot. After disturbing a single ball, Player A stands up off the shot. Player A does not communicate with Player B concerning the disturbed ball. Player B is (a) aware of the disturbed ball, but say says nothing; (b) not aware of the disturbed ball. With no action having been taken by either player concerning the disturbed ball, Player A now goes down on the shot a second time and shoots.

Ruling: (a) and (b): No foul - play continues.

Discussion: The shooter has no obligation to notify their opponent that a ball has been disturbed. In (a), if the shooter's opponent observes a disturbed ball and does not explicitly communicate their desire to restore the ball, it constitutes a decision to leave the disturbed ball where it came to rest. In (b), it is the responsibility of the shooter's opponent to be aware of all action on the table.

9. Situation: Player A disturbs a ball and Player B opts to have it restored. Without the assistance of a referee, both players discuss and agree on the position of the restored can.

As Player A is preparing to shoot, either Player A or Player B decides that the restored position is not accurate, and (a) requests that the position of the restored ball be changed; assistance of a referee, both players discuss and agree on the position of the restored ball. (b) moves the ball to a different position.

Ruling: (a) - The ball will remain in the first position agreed on by the players; (b) - foul on the player that moved the ball.

Discussion: Once players have agreed on a position for a restored ball, the decision is final.

<u>10. Situation:</u> Player A has disturbed the 7-ball before shooting, and Player B has made their decision regarding restoration. Player A then shoots, and a ball set in motion by the shot contacts the 7-ball.

Ruling: No effect – play continues.

<u>Discussion, Situations 9 and 10:</u> Once a decision has been made concerning whether to restore that ball then the position decided on is final and becomes the original position of that ball from that point forward. Any further intentional movement of the object ball is a deliberate foul under Rule 1-40-c. Particularly when restoring a ball without the assistance of a referee, players must ensure that they have reached a satisfactory agreement on the restored position.

<u>11. Situation:</u> Player A legally pockets the game winning ball and all of the balls on the table have stopped moving. Player A then disturbs more than one object ball.

Ruling: No effect - Player A wins the game.

<u>Discussion:</u> When the balls stopped moving, the game was over. Per Rule 1-7-2 and 1-33-1, a foul under Rule 1-33 can only occur during a game.

#### 1-34 Jump and Massé Shots

See AR 1-28, Jumped Balls

#### 1-36 Shooting with Ball in Hand Behind the Head String

The only relevant information concerning this rule is the position of the object or cue ball, as defined by Rule 1-35, when it makes contact with another ball or a cushion. That position is the *base* of the ball. The edges of the ball have no relevance.

Figure 10-13 applies to the situations that follow. Multiple cue ball positions and shots are represented. Cue ball position C2 and the 1-ball are above the head string (behind the line). The 3-ball is below the head string (out of the kitchen). The 5-ball is on the head string. In all situations, Player A has cue ball in hand behind the line and all object balls are legal object balls.

<u>1. Situation:</u> Player A shoots from position C1, contacting the 3-ball while the cue ball is still behind the line.

<u>Ruling:</u> Legal. The 3-ball is below the head string (out of the kitchen). The position of the cue ball when it strikes the 3-ball is not relevant.

2. Situation: Player A shoots from position C1, contacting the 5-ball.

Ruling: Legal. The 5-ball is on the head string, which is not part of the kitchen.



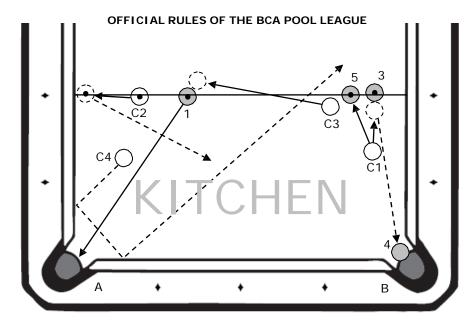


Figure 10-13

3. Situation: Player A calls the 4-ball in Pocket B, shoots from position C1, contacts the 3-ball, and then draws the cue ball back to pocket the 4-ball.

<u>Ruling:</u> Legal. The 4-ball was not the first ball contacted by the cue ball, and the first ball contacted was below the head string (out of the kitchen).

<u>4. Situation:</u> Player A calls the 4-ball in pocket B, and then shoots from position C2 with extreme spin. The cue ball contacts the side cushion at a point below the head string, and then pockets the 4-ball.

<u>Ruling:</u> Legal. The cue ball's contact with the first cushion was below the head string (out of the kitchen).

<u>5. Situation:</u> Player A calls the 1-ball in Pocket A, and then shoots from position C3, cutting the 1-ball into Pocket A. The cue ball is past the head string when it contacts the 1-ball.

Ruling: Foul. The 1-ball was behind the head string and was the first ball contacted by the cue ball. The cue ball did not contact a cushion at a point below the head string before contacting the 1-ball, nor was the cue ball's first contact with a ball below the head string. The fact that the cue ball crossed the head string before contacting the 1-ball is irrelevant.

6. Situation: Player A calls an object ball that is outside of the kitchen, then places the

cue ball in position C4 and kicks at the called ball by contacting a cushion behind the head string first.

<u>Ruling:</u> Foul. The cue ball's contact with the first cushion was behind the line (in the kitchen).

#### 1-38 Ball In Hand Placement

(also see AR 1-7, Beginning of Game or Match)

General Discussion: With cue ball in hand, the freedom to place the ball anywhere on the table does not include placement of the ball for the purpose of measuring a gap between balls, between a ball and a cushion, or in an attempt to determine whether a ball can be contacted before another ball. The provisions of Rule 1-3-1-g apply to ball in hand placement, and a foul may occur if any particular use, placement or motion of the cue ball, while in hand, violates that rule. It is not necessarily a defense against a foul for a player with ball in hand to use the cue ball in such a manner, and then claim that they were considering shooting from a particular position and changed their mind. Whether a foul has occurred in such a situation is at the sole judgment of the referee.

<u>Rule 1-38-3:</u> If the referee picks up the cue ball to give it to a player for ball in hand and disturbs one or more balls when doing so, they must be restored by the referee.

1. Situation: Player A, with ball in hand, drops the cue ball into a pocket or knocks it into a pocket before executing a stroke.

Ruling: Player A still has ball in hand.

#### 1-40 Deliberate Foul

(also see AR 1-45, Unsportsmanlike Conduct)

Rule 1-40-b: This rule does not apply to handing or moving the cue ball to the opponent after a foul has already been committed.

It is common for a player to want to end their inning without disturbing the lay of the table. However, the only way to end your inning without violating Rule 1-40-b is to attempt a legal stroke. Any other action, including refusing to shoot, is a violation of Rule 1-40-b.

1. Situation: Player A plays a shot that is legal in all respects. As the cue ball is slowing at the end of the shot, Player A lightly taps the rail with his hand in a gesture of desire for the cue ball to stop rolling.

<u>Ruling:</u> Legal, provided the referee judges that the tapping was not hard enough to interfere with the action or position of any ball on the table.

2. Situation: Player A disturbs a ball and, either while the disturbed ball is still in motion or after it has come to rest and before Player B has a chance to exercise the option to leave it in place, touches it or picks it up in order to restore its position.

Ruling: Foul, but not a deliberate foul under 1-40-d. The proper citation is Rule 1-33-3. See AR 1-33 Situation 2.

3. Situation: Playing on a table with a ball return system. Player A, either as the shooter or the non-shooting player, attempts to retrieve any ball by reaching into a pocket after the ball has been pocketed but before it has entered the ball return system.

Ruling: Deliberate foul under 1-40-d. Exception: legal if the pocketed ball is stationary but has remained in the pocket because of a defect in the pocket lining or ball return system.

#### 1-41 Coaching

It is common for Administrative Authorities to modify or relax coaching rules during doubles or team play. It is also common to have controversies caused by that situation. When coaching rules have been modified, you must be sure that you understand the modifications and that you take care not to violate them.

Billiards-related written reference material, or such material accessed through electronic means, may not be consulted during your match. Exceptions: Score sheets (including foul counts and any other necessary scoring information) and other match-related administrative material. The BCAPL Rule Book may also be consulted. However, a match may not be delayed unnecessarily to consult a rule book. If you have a rulesrelated question, summon a referee for assistance.

Players should advise their acquaintances that will be spectators not to make comments to them concerning the game during a match, other than to provide general encouragement. Spectators associated with the player put the player at risk of a coaching foul if they make certain specific comments about the progress of a game or specific events of the game.

#### **Non-Shooting Player Requirement**

(also see AR 1-9, Stopping Play, and AR 1-45, Unsportsmanlike Conduct)

The non-shooting player has certain rights with regard to inspecting the position of the table prior to their opponent being down on a shot. For example, checking whether the cue ball is frozen to an object ball, checking whether balls are frozen to a cushion, or whether a ball is in or out of the kitchen are permitted.

The non-shooting player may also inspect the position of the table for the express purpose of deciding whether to call a referee to watch a shot. However, they may not inspect the table simply to see whether an object ball has a clear path to a pocket or for any other reason that has no bearing on the need to call a referee.

#### 1-43 **Concession of Game**

This rule is a natural extension of Rule 1-44, Concession of Match, and is designed to enforce good and proper sportsmanship at the end of every game. It is also specifically designed to acknowledge that the game is frequently the subject of valid interests of

spectators and media who have a reasonable expectation of viewing a complete game.

The BCAPL requires all players to complete every game on the table, and to use extra care in choosing their words and actions toward the end of a game. If a dispute arises as to whether a concession has occurred, the referee's judgment will be final.

1. Situation: In a game of 8-Ball, the 8-ball is the only ball left on the table. Player A shoots, misses and scratches, leaving the 8-ball hanging on the lip of a pocket and giving up ball in hand to Player B. Player A takes their chair without saying anything. Player B approaches the table, retrieves the rack and moves the 8-Ball to the rack in preparation for racking the next game.

Ruling: Violation of Rule 1-43-4 by Player B. Loss of game.

2. Situation: In a game of 9-Ball, Player A breaks, makes the 9-ball and scratches. Then: (a) Player B, not realizing that Player A scratched, gathers the balls to the foot of the table in preparation for racking the next game; (b) Player A, not realizing that they scratched, gathers the balls to the foot of the table in preparation for racking the next game.

Ruling: (a) Loss of game for Player B; (b) loss of game for Player A. Both (a) and (b) are violations of Rule 1-43-4

#### 1-44 Concession of Match

1. Situation: Player A and B are both on the hill. Player A, having broken the final game of the match with a break cue and not pocketing a ball, retires to the chair. While Player B is at the table, Player A unscrews their break cue to put it away.

Ruling: No concession. The cue Player A unscrewed was not their playing cue.

#### 1-45 Unsportsmanlike Conduct;

also 1-1, Player Responsibility and 1-42, Non-Shooting Player Responsibility

<u>General Discussion:</u> Unless specifically stated otherwise, no act, failure to act, statement, or omission of information that would normally be legal under the rules is exempt from being penalized under Rule 1-45 if it is the judgment of a referee or other event official that it was committed in an unsportsmanlike manner.

The situation from the above discussion of Rule 1-44, Concession of Match, will serve to demonstrate the principle. Despite the specific wording of Rule 1-44 and the Applied Ruling that goes with it, if a referee judged that the timing, body language, relative positions of the players, or any other pertinent information relative to the unscrewing of the break cue gave the clear overall effect of an unsportsmanlike act, the player would still be subject to penalties under Rule 1-45.

Particular sensitivity will be applied to issues involving communication between players.

OFFICIAL RULES OF THE BCA POOL LEAGUE Attempts to manipulate the rules concerning communicating and acknowledging called enforce good and proper sportsmanship at the end of every game. It is also specifically designed to acknowledge that the game is frequently the subject of valid interests of 94

# APPLIED RULINGS

#### OFFICIAL RULES OF THE BCA POOL LEAGUE

shots, safeties, or other required information will receive special scrutiny. For instance, acknowledging a called shot or safety with a barely perceptible nod and then trying to claim later that you did not acknowledge the call will be considered unsportsmanlike conduct. It is incumbent on both players at all times to ensure that clear communication takes place.

#### **Team Penalties**

In team play, unsportsmanlike conduct violations committed by team members who are not involved in a game will be penalized as team fouls. Penalties, if applicable to play, will be applied to all tables.

Penalties for unsportsmanlike conduct violations committed by team members that are involved in a game may be applied to the player or the team, at the discretion of the referee.

#### **Multiple Violations**

General unsportsmanlike conduct warnings and penalties will be noted by event officials and records maintained throughout the event. Penalties specified by the rules as being cumulative during a match carry forward only through the match. However, repeated willful violations of the rules, or any current or previous pattern of misconduct, may be considered by event officials in determining penalties for unsportsmanlike conduct.

1. Situation: Player A, wanting to end their inning but not wanting to disturb the lay of the table, taps the cue ball with a legal stroke, moving it only slightly and not attempting to complete a legal shot.

Ruling: (a) foul on Player A. It is not Unsportsmanlike Conduct.

<u>Discussion:</u> The intentional commission of a foul, which frequently occurs when a player executes a foul shot that gives up ball in hand but still puts their opponent at a disadvantage, is an accepted practice. This is *not* a deliberate foul as addressed by Rules 1-40 and 1-45-4. A common example is a player, in an 8-Ball game, intentionally shooting at the opponents group in order to pocket the opponent's ball or move it into an unfavorable position. Even though the shooter gives up ball in hand, they hope that the resulting position of the table works in their favor. During this type of shot, the foul is contacting an illegal object ball first, but otherwise the shot is executed legally, using the cue ball and using a legal stroke.

However, if the shot were executed by contacting the object ball directly with the cue, the foul would be penalized under Rule 1.40, with a mandatory warning given (assuming only one ball was moved), and a loss of game being awarded on the second offense.

2. Situation: During a match, Player A asks Player B if it is legal to use a certain cue or Player B, knowing that the cue or equipment is illegal and that it

would be a foul to use it: (a) remains silent or responds "I don't know"; (b) gives a response that specifically or implicitly gives Player A permission to use the cue or leads Player A to believe that the cue is legal. Player A uses the cue to execute a shot.

<u>Ruling:</u> (a) foul on Player A; (b) unsportsmanlike conduct by Player B with loss of game for the first violation.

<u>Discussion:</u> Players are not required to assist their opponents in any way. In (a), Player A proceeds at their own peril, and should consult a referee if they desire further information.

In (b), it is willful unsportsmanlike conduct for Player B to trap Player A into a foul

During a match, players committing the willful act of providing incorrect or misleading information to their opponents are not protected by Rule 1-1-2 if their opponent commits a foul based on that information. In that instance, their opponents are relieved of their responsibility for knowledge of the correct information under Rule 1-1. The protection of Rule 1-1-2 is specifically reserved for event officials and referees.

If you have a question concerning the rules, you should always consult a referee or event official rather than your opponent.

#### 1-46 Spotting Balls;

#### 6-10 Illegally Pocketed Ball (14.1 Continuous)

1. Situation: In 14.1 Continuous, after racking fourteen balls to continue the game, the fifteenth ball is illegally pocketed before the rack is contacted by a ball.

<u>Procedure:</u> The fifteenth ball is spotted *without the use of a racking device*. If the 15th ball will not settle in a position that is frozen to the balls in the front row of the rack of fourteen balls, there is no consequence and the game will proceed.

#### 1-48 Non-Player Interference

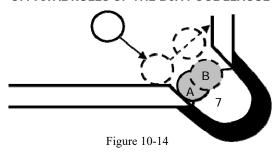
#### 1-49 Balls Settling or Moving

(also 1.33, Disturbed Balls)

When playing a shot after a position has been restored, you are not required to attempt the same shot.

Figure 10-14 applies to Situation 1. The 7-ball near the corner pocket is hanging on the lip of the pocket and either frozen to the jaw of the cushion (A) or not frozen to the cushion (B).

1. Situation: Player A, with the 7-ball as a legal object ball, shoots at the 7. The shot is considered obvious without contention. The cue ball passes extremely close to the 7-ball



but does not contact the 7-ball. Then, because of vibration or cushion compression, the 7-ball falls into the corner pocket.

Ruling: The requirements of Rule 1-19-1 have not been met, and the 7-ball is not legally pocketed. The 7-ball is considered to have fallen into the pocket by itself, and the provisions of Rule 1-49-4-b or 1-49-4-c apply, depending on the circumstances of the shot.

#### **APPLIED RULINGS: 8-BALL**

#### 2-2 8-Ball Rack

For the purposes of Rule 2-2-d, the common practice of alternating solids and stripes around the outside of the rack is permissible, provided the pattern is altered so there is a stripe in one rear corner and a solid in the other and that the position of any particular ball is not consistent between racks.

#### 2-3 Break Requirements

1. Situation: Player A, preparing to break and having placed the cue ball, accidentally or intentionally contacts the cue ball with a legal stroke motion. Regardless of the reason (accidental contact, miscue or any other reason) and regardless of how far the cue ball moves, four object balls are not driven to a rail and no ball is pocked.

Ruling: Illegal break under Rule 2-3-1. Player B may elect any option under Rule 2-3-3. If there is also a foul on the break, the illegal break takes precedence and is enforced instead of the foul.

#### 2.4 8-Ball Pocketed on the Break

1. Situation: Player A breaks and pockets the 8-ball. Before Player A elects an option under Rule 2-4, Player B approaches the table and: (a) picks up the cue ball; (b) gathers the balls to the foot of the table in preparation for a re-rack.

Ruling: (a) Foul on Player B. Player A will first make the choice to spot the 8-ball or re-rack. If Player A chooses to spot the 8-Ball, they will have ball in

hand anywhere on the table. (b) Loss of game for Player B under Rule 1-43-4.

<u>Discussion:</u> In Situation 1(a), although Player A must complete their election under Rule 2-4 in order to continue the game, the foul on Player B occurred after the break shot had been completed, and is therefore penalized appropriately.

#### 2.6 Establishing Groups

<u>General Discussion, 2-6-3:</u> If a game has ended and then the players realize they shot the wrong groups, the game is not replayed and the result stands.

1. Situation: With the table open, Player A calls a safety and pockets a stripe.

<u>Ruling:</u> Legal shot. Player A's inning ends. Player B accepts the table in position. The table is still open. Under Rule 2-6 groups cannot be established by a safety.

# 2-8 Safety Play2-10 Loss of Game(also definition of "Safety")

If following the advice in the Applied Ruling for "Safety," care should be taken when shooting the 8-ball. In 8-ball, any ball pocketed on a safety, whether intentional or not, is defined as an illegally pocketed ball. If you call a safety while shooting the 8-ball and it is pocketed it is a loss of game under Rule 2-10-a.

#### 2-9 Shooting the 8-Ball

The 8-ball becomes your legal object ball regardless of whether the last object ball of your group is legally pocketed, illegally pocketed, or jumped.

```
2-11
3-7
4-10
6-21 Stalemate
```

It is not necessary for the referee to observe the three attempts by each player prior to the balls arriving at their position.

If the players agree that the table is in a stalemate position, they may mutually declare a stalemate before each player has completed three innings and without informing a referee.

#### **APPLIED RULINGS: 9-BALL**

## 3-5 Continuing Play

Rule 3-5-1-c: If the 9-ball is illegally pocketed but not noticed by either player, and any

ball or re-rack. If Player A chooses to spot the 8-Ball, they will have ball in

shot is taken before it is noticed, the game will be re-played with the player who broke breaking again.

#### 3-7 Stalemate

See Applied Ruling 2-11

#### **APPLIED RULINGS: 10-BALL**

## 4-5 Continuing Play

Rule 4-5-1-b: If the 10-ball is illegally pocketed but not noticed by either player, and any shot is taken before it is noticed, the game will be re-played with the player who broke breaking again.

#### 4-10 Stalemate

See Applied Ruling 2-11

#### APPLIED RULINGS: ONE POCKET and BANK POOL

- 5-8 Scoring;
- 5-9 Foul Penalty;
- 7-10 Foul Penalty

If you illegally pocket a ball and foul on the same shot, you must spot a ball in addition to the ball that was pocketed on the shot. Therefore, two balls are spotted after such a shot (provided that you have a ball to spot – otherwise spotting is delayed).

#### **APPLIED RULINGS: 14.1 CONTINUOUS**

#### 6-8 Subsequent Racks

It is not possible to have ball in hand when the 14 previously pocketed balls are racked and the provisions of Rule 6-9 are applied, so Rule 1-36 never applies to the first shot after a subsequent rack is prepared. On the first shot after a subsequent rack is prepared, it is always legal to shoot at the 15<sup>th</sup> ball, regardless of the placements of the 15<sup>th</sup> ball and the cue ball.

#### 6-10 Illegally Pocketed Ball

See Applied Ruling 1-46, Spotting Balls

#### 6-21 Stalemate

See Applied Ruling 2-11.

#### APPLIED RULINGS: WHEELCHAIR RULES

Players who use a wheelchair or other equipment to assist mobility are not required to follow the restrictions of Rule 8 if they are playing in a non-wheelchair event.

# APPLIED RULINGS: REFEREES, EVENT OFFICIALS, AND ADMINISTRATIVE AUTHORITY

#### 9-1 Authority of the BCAPL Referee

General Discussion, 9-1-3-c: Although such measures are rare, referees are authorized to specifically direct players' actions, including requiring a player to occupy a specific spot, such as sitting in the player's chair, or requiring a player to refrain from engaging in other actions, such as conversing with their opponents or teammates other than when necessary. In addition to the other general encouragement concerning good sportsmanship that appears throughout this publication, here the BCAPL specifically encourages all players to take every possible action to prevent any dispute from reaching a point that requires such action.

Use of such measures is a referee's last resort, and occurs only when players are already engaging in unsportsmanlike conduct and are at peril of being penalized for that conduct. However, if the situation has reached that point and players then continue to disregard referees' instructions, referees are authorized to issue further warnings and advanced penalties without hesitation.

#### 9-2 Answering Players' Questions

<u>General Discussion:</u> It is common for referees to be asked questions when off-duty, or when on duty but not having been properly called to a table.

Should that occur, the referee will first ask the person if they or their team is involved in a match. If they are, the referee will advise the player to return to their match table and summon an on duty referee with responsibility for that table. If the person is not involved in a match, the referee will attempt to answer the question to the best of their ability, or refer the player to a more referee supervisor or the Administrative Authority.

After having been involved in a call dealing with a particular rules issue or judgment, some players will seek out other referees independently after the match in an attempt to find a different opinion. They may even do so while the match is still in progress because they are a teammate or friend of the person involved in the call.

Players who do so must realize that they are seeking an answer from a referee who was

# APPLIED RULINGS

#### OFFICIAL RULES OF THE BCA POOL LEAGUE

not involved in the match, who was not at the table to make the call, and who has no way of knowing what the players involved in the call may have told the referee who actually made the call.

By rule, judgment calls cannot be protested, and players in a match are offered protection from incorrect rule applications by the protest procedures established in Rule 9-5. It is unsportsmanlike conduct for any person to attempt to impeach any previous decision by trying to find a different ruling during or after the match by any method other than established protest procedures. If a person does receive a different response, it will not override or affect the prior ruling.

1. Situation: Player A, with the cue ball having been declared frozen to a legal object ball or cushion, asks a referee "What is the rule about the cue ball being frozen to the object ball (or cushion)" or any question to that effect.

<u>Procedure:</u> The referee shall inform Player A that they may shoot toward the frozen object ball, and as long as they use a legal stroke then the shot will be legal with respect to the cue ball and frozen object ball or cushion. They will also explain that fouls may be committed on the shot that are not related to the frozen cue ball.

<u>Discussion:</u> The type of shot described in this situation is specifically referred to in Rules 1-20-2 and 1-20-3, and therefore is required to be explained by the referee under Rule 9-2-1-b-1. By explaining to the player that fouls may occur on the shot that are not related to the frozen cue ball, the referee ensures that the player does not have the impression that the frozen cue ball exempts them from all fouls (foot off floor, intentional miscue, push shot, Rule 1.40 violations, etc.)

2. Situation: Same situation as above, but there is another object ball or cushion nearby. (See Figure 10-10, p. 83.) Player A, after hearing the above response from the referee, asks, "will I foul because of the other nearby ball (or cushion)?"

<u>Procedure:</u> The referee will state that it is possible that a double hit foul might occur because of the nearby ball or cushion, but that they cannot answer this specific question because it would constitute offering an opinion. They will only judge the result of the shot and make the call.

<u>Discussion:</u> Since the situation is specifically referred to by Rule 1-20-4, if asked the referee must make the shooter aware of the possibility of a double hit foul occurring because of the nearby ball. However, the referee has no way of knowing or predicting the actual outcome of the shot, and therefore advising the player would constitute offering an opinion, which is prohibited by Rule 9-2-1-b-1.

3. Situation: Player A, with the cue ball close to but not frozen to a legal object ball, asks the referee what angle is necessary to achieve the "fine angle" referred to in Rule 1-20-2, or about a specific angle at which they intend to shoot and if it will be legal.

<u>Procedure:</u> The referee will state they cannot answer this question because it would constitute offering an opinion. They will only judge the result of the shot and make the call. The referee has no way of knowing the actual result of the shot prior to its execution.

<u>Discussion</u>, <u>Situations 2-3:</u> When judging shots, some factors that cannot necessarily be predicted by the referee (actual tip placement on the cue ball, speed of stroke, etc.) may have an effect on the outcome of a shot. In addition, those factors frequently cannot be determined prior to the actual shot, either from information provided by the shooter before the shot or by the shooter's apparent intentions as displayed by their set-up for the shot. However, regardless of those unpredictable factors that may be present, it is well established that the legality of a shot can most always be accurately judged by carefully observing the resulting behavior of the balls.

While it is not the intent of the BCAPL to withhold any necessary rules information from players, that principle must be carefully balanced by the need to not have referees advise players on the actual execution of shots in a competitive environment (Situations 1 and 2 above excepted). There is also a likelihood, because of the unpredictable factors referred to above, that even if a referee were to advise a player, a foul could still occur regardless of information provided by the referee, no matter how accurate or well intentioned.

Finally, it is not within the scope of this document to address the training of referees, or to discuss an analysis of the physics involved in billiards, in order to provide information or benefit to players regarding how shots are judged and what methods referees use. Players who wish to explore such knowledge have a wealth of information available to them from various sources (e.g., the internet, instructional academies and independent instructors, BCAPL referee training, BCAPL referees who will provide such information when in non-competitive environments, etc.), and they should avail themselves of any opportunity in a non-competitive environment to improve their knowledge of such subjects.

# 9-4 Responsibility for Multiple Tables / Referee Presiding also 1-15, Shot Clock Procedures

<u>Discussion, Rule 9-3-4:</u> Placing a match on a shot clock does not constitute the match being presided over by a referee. If players desire a referee to watch the details of a particular shot, they must make a request as in any other match.

1. Situation: After having been called to the table to watch a shot and while the player is preparing to shoot, the referee observes the player accidentally knock a piece of chalk onto the bed of the table. The player is unaware that the chalk is on the bed.

<u>Procedure:</u> The referee shall not alert the player or move the chalk. To do so could potentially affect the course of the match outside of the provisions of the rules. While a match is in progress, the referee will take no action concerning equipment unless it is within the rules and they have been specifically asked to do so by a player.

#### 9-6 Soliciting Information

While referees are free to solicit information from any source, they are neither required nor specifically encouraged to consult spectators regarding judgment calls. If doing so, the referee should be certain that the spectator is trusted, knowledgeable, preferably trained as an observer or referee, and has no association whatsoever with any player or team member involved in the match.

Referees are neither required nor necessarily encouraged to consider video evidence. If a referee chooses to consider video evidence, no call will be overturned unless the video, in the judgment of the referee, provides clear and convincing evidence. In particular, the referee must be certain that the angle provided by the camera does not cause an illusion concerning the angles resulting from the contact of the balls, which may appear deceptive, particularly from low camera angles and certain camera positions.

PPLIED

## TABLE OF VIOLATIONS AND FOULS

This table is provided as a quick reference to find the basic entries concerning violations and fouls. It is not intended to be a comprehensive index. To ensure a complete understanding of how they are judged and enforced, you should be sure to study the associated definitions and Applied Rulings, if any, that are referenced in the basic entries.

Similar violations may have different penalties depending on the specific game. Be sure to check specific game rules for details.

| Foul                                     | Page                   | Rule                       |
|--|------------------------|----------------------------|
| Breaking out of order                    | 78                     | AR 1-13                    |
| Coaching                                 | 32,92                  | 1-41                       |
| Concession of game or match              | 32, 33, 93             | 1-43, 1-44                 |
| Deflecting or touching a ball in motion  | ,,                     | ,                          |
| accidental                               | 28, 85                 | 1-33                       |
| deliberate                               | 31, 91                 | 1-40                       |
| Deliberate Foul                          | 31, 53, 83, 88, 89, 94 | 1-40, 6-17                 |
| Deliberate trapping/wedging (One-Pocket) | 49                     | 5-12                       |
| Distracting / interfering with opponent  | 32, 92                 | 1-42                       |
| Disturbed ball: when it is a foul        | 28, 85                 | 1-33                       |
| Double Hit                               | 28, 83, 84             | 1-31                       |
| Foot not on floor                        | 27                     | 1-25                       |
| Illegal:                                 |                        |                            |
| ball in hand placement                   | 30, 91                 | 1-38                       |
| break                                    |                        |                            |
| 8-ball                                   | 37, 96                 | 2-3                        |
| 14.1 (opening break)                     | 50, 51                 | 6-3, 6-4, 6-5, 6-6         |
| Bank Pool                                | 55                     | 7-3                        |
| One Pocket                               | 47                     | 5-4                        |
| cue                                      | 3, 18, 73              | Equipment Specs, 1-4       |
| jump shot                                | 29, 49, 54, 56         | 1-34, 5-15, 6-19, 7-9      |
| lag                                      | 21                     | 1-12                       |
| marking                                  | 31                     | 1-39                       |
| modification of Equipment                | 18, 72                 | 1-2                        |
| play from behind head string             | 30, 89                 | 1-36                       |
| rack                                     | 22, 78                 | 1-14                       |
| shot                                     | 25, 81                 | 1-19                       |
| stroke                                   | 25                     | 1-18                       |
| use of equipment                         | 18, 73                 | 1-3                        |
| Jumped ball                              | 28                     | 1-28                       |
| No cushion                               | 25, 81                 | 1-19                       |
| Not present at table                     | 20, 21, 75             | 1-5, 1-11                  |
| Practicing during match                  | 20, 75                 | 1-8                        |
| Push shot                                | 28, 71                 | 1-29                       |
| Scratch                                  | 27, 70                 | 1-27                       |
| Shooting while ball in motion            | 27                     | 1-26                       |
| Shooting while play stopped or suspended | 21, 76                 | 1-9, 1-10                  |
| Shot clock violation                     | 22, 79                 | 1-15                       |
| Successive fouls                         | 26                     | 1-22                       |
| Three successive fouls                   | 26, 42, 46, 49, 53     | 1-22, 3-6, 4-9, 5-13, 6-18 |
| Unsportsmanlike Conduct                  | 33, 65, 93             | 1-45, 9-8                  |
| Wheelchair violations                    | 58, 99                 | 8-3                        |

#### **SECTION 10**

## TOURNAMENT RESULTS

## **BCA/BCAPL NATIONAL 8-BALL CHAMPIONSHIPS**

## Men's Open Singles

|      | Champion                       | Runner-Up            |
|------|--------------------------------|----------------------|
| 2011 | Mike Alonzo, TX                | Chris Byers, OR      |
| 2011 | Nunos Santos, PT               | Bryan Sanders, TX    |
| 2009 | Bruno Pires de Sousa, PT       | Mike Byrd, CA        |
| 2009 | Daniel Barnes, MI              | Samuel Kirby, IN     |
| 2007 | Gregory Kuhl, NV               | Dwayne Demas, AB     |
| 2007 | Derek Cumm, AZ                 | Justin Bergman, IL   |
| 2005 | Andy Quinn, MO                 | Jesus Mujica, CA     |
| 2003 | Ben Diggs, NE                  | Damian Pongpanik, UT |
| 2003 | Carlos Santos, BC              | Tyler Luce, WA       |
| 2003 | Bobby Pickle, TN               | Chad Duster, IA      |
| 2002 | Jamey Bowman, IL               | James Henson, VA     |
| 2001 | Marcos Aleman, MN              | Sam Cordova, CO      |
| 1999 | Clent McMullough, GA           | David Boone, NS      |
| 1998 | David Edwards, IN              | Glen Hopkinson, BC   |
| 1997 | Jim Engels, IL                 | Peter Laliberte, SK  |
| 1996 | Kevin Cardinal, AB             | Vince Chambers, ON   |
| 1995 | Steven Hayes, WI               | Bob Pyle, TX         |
| 1994 | Ron Wiseman, ON                | Ed Castanon, VA      |
| 1993 | Mike McClain, PA               | Jeremy Jones, TX     |
| 1992 | Allan Jones, IN                | James Hevener, CA    |
| 1991 | Paul Guernsey, TX              | Gene Rossi, PA       |
| 1990 | Jesus Rivera, CO               | Gilbert Martinez, NV |
| 1989 | Henry Granas, CO               | T.J. Davis, TX       |
| 1988 | Harry Sexton, MI               | Seco Varani, MN      |
| 1987 | Stan Fimple, NE                | Mike Fenne, NV       |
| 1986 | Jesus Rivera, CO               | Mickey Leon Stone    |
| 1985 | Steve Matlock, IA              | Stan Fimple, NE      |
| 1984 | Louie Lemke, TX                | Charles Shootman, CO |
| 1983 | Michael Sardelli, MI           | Tom Chapman, WI      |
| 1982 | Joe Sposit, MO                 | Gregg Fix, MN        |
| 1981 | Danny Diliberto, NY            | Nick Varner, KY      |
| 1980 | Nick Varner, KY                | Mike Massey, TN      |
| 1979 | Jimmy Reid, KY                 | Mark Wilson, MO      |
| 1978 | Mike Carella, KY               | Bob Williams, FL     |
| 1977 | Tom Kilburn, IN                | Dick Spitzer, SD     |
|      | 101111111111111111111111111111 | Bion Spiner, SB      |

## Women's Open Singles

|      | <u>Champion</u>          | Runner-Up          |
|------|--------------------------|--------------------|
| 2011 | Jennifer Graber, TX      | Tara Williams, TX  |
| 2010 | Gail Glazebrook, NY      | Josie Leroy, WA    |
| 2009 | Cristina De La Garza, TX | Helen Hayes, TX    |
| 2008 | Noel Campos, CA          | Mary Rakin, CA     |
| 2007 | Marissa Hallet, NM       | Betty Sessions, GA |

| 2006 | Lauren Ward, CA        | Caroline Pao, NY     |
|------|------------------------|----------------------|
| 2005 | Kawania Watson, TX     | Heather Pulford, TX  |
| 2004 | Debbie Snook, CO       | Katherine Friend, PA |
| 2003 | Jackie Broadhurst, CO  | Heather Shaddock, TX |
| 2002 | Terri Kelly, FL        | Laura Lo, CO         |
| 2001 | Sherri Hudson, TX      | Stacie Bourbeau, MA  |
| 2000 | Amanda Lampert, TX     | Sherry Dalton, NV    |
| 1999 | Christine Honeman, CO  | Lisa Marr, AR        |
| 1998 | Kim White, TX          | Angelina Paglia, AZ  |
| 1997 | Jennifer Wishinski, BC | Dena Leath, KS       |
| 1996 | Holly Sholes, OK       | Katrina Games, CO    |
| 1995 | Suzanne Bosselman, NH  | Laura Lo, CO         |
| 1994 | Wendy Hill, OK         | Windy Kopff, NV      |
| 1993 | Shelly Barnes, NM      | Bonita Johnson, ND   |
| 1992 | Brenda Plantz, CO      | Cindy Doty, WA       |
| 1991 | Suzi Quall, WI         | Chris Fields, TX     |
| 1990 | Linda Meyer, OK        | Janene Hague, MN     |
| 1989 | Sherry Lively, CA      | Christine Glass, MN  |
| 1988 | Timi Bloomberg, SD     | Kathy Miao, CA       |
| 1987 | Linda Hoffman, TX      | Janene Hague, MN     |
| 1986 | Linda Hoffman, TX      | Christine Glass, MN  |
| 1985 | Linda Hoffman, TX      | Diane Piercy, CA     |
| 1984 | Belinda Campos, NV     | Linda Hoffman, TX    |
| 1983 | Georgiana Casteel, MI  | Sherry Lively, CA    |
| 1982 | Linda Hoffman, MO      | Sherry Lively, CA    |
| 1981 | Belinda Campos, NV     | Sherry Lively, CA    |
| 1980 | Billie Billing, OH     | Gloria Walker, KY    |
| 1979 | Gloria Walker, KY      | Mary Kenniston, NV   |
| 1978 | Catherine Stephens, KY | Melodie Horn         |

## Men's Player Member Singles

|      | Champion                      | Runner-Up             |
|------|-------------------------------|-----------------------|
| 2010 | Dan Olson, SD                 | Justin Brandt, SD     |
| 2009 | David Broxson, FL             | Francis Crevier, QC   |
| 2008 | Ramesh Gokhul, UK             | Michel Couvrette, CA  |
| 2007 | Antonio Martinez Martinez, ES | Antonio Rodriguez, NY |
| 2006 | Tommy D'Alfonso, NY           | Andrew Breen, NY      |

#### Women's Player Member Singles

|      | <u>Champion</u>     | Runner-Up          |
|------|---------------------|--------------------|
| 2010 | Stacy Lantz, FL     | Aubrey James, PA   |
| 2009 | Buffy Jolie, TN     | Patty West, CA     |
| 2008 | Sunny Griffin, NV   | Mary Anne Marr, MI |
| 2007 | Suzanne Osborne, WA | Kristen Malone, GA |
| 2006 | Joy Helton, OH      | Jennifer Pass, MD  |

## Men's Master Singles

|      | Champion              | Runner-Up               |
|------|-----------------------|-------------------------|
| 2011 | Garvey Shognosh, ON   | Gustavo Correa, TX      |
| 2010 | Manuel Gama, PT       | Bruno Sousa, PT         |
| 2009 | Danny Petralba, CA    | Vince Chambers, ON      |
| 2008 | Justin Bergman, IL    | Jeff Boucher, MT        |
| 2007 | Donald Blake Todd, TN | Francisco Jose Diaz, ES |
| 2006 | Michael Hill, UK      | Karl Boyes, UK          |
| 2005 | Rich Cunningham, MO   | Glenn Atwell, WA        |
| 2004 | Tom McClusky, IL      | James Davis Sr., TX     |
| 2003 | Brian Groce, IN       | Tyler Edey, AB          |
| 2002 | Jessie Bowman, IL     | Rigoberto Pena, CA      |
| 2001 | Lee Heuwagon, MN      | Dave Martin, AB         |
| 2000 | Walter Glass, NV      | Rene Rendon, TX         |
| 1999 | T.J. Davis, TX        | Tony Sulsar, TX         |
| 1998 | Jon Kucharo, IA       | Rene Rendon, TX         |
| 1997 | Kevin Cardinal, AB    | Derek McMaster, MN      |
| 1996 | Bernie Mikkelsen, AB  | Don McCaughey, IA       |
| 1995 | Bob Vanover, TX       | David Rhodes, MB        |
| 1994 | Jeremy Jones, TX      | Dave Black, CO          |
| 1993 | Walter Glass, NV      | Jerry Prado, NV         |
| 1992 | David Gutierrez, TX   | Marv Rapp, IL           |
|      |                       |                         |

#### Women's Master Singles

|      | Champion              | Runner-Up           |
|------|-----------------------|---------------------|
| 2011 | Jana Montour, AB      | Amanda Lampert, TX  |
| 2010 | Gari Jo Bloomberg, SD | Ming Ng, TX         |
| 2009 | Mary Rakin, CA        | Tina Pawloski, CA   |
| 2008 | Iris Ranola, PHI      | Kyu Yi, TX          |
| 2007 | Stacie Bourbeau, MA   | Jaclyn Fitchner, OR |
| 2006 | Rebecca Wagner, IL    | Amy Latzko, IL      |
| 2005 | Kimberlee Hole, WA    | Laura Lo, CO        |
| 2004 | Tammie Jones, IN      | Kelly Fisher, NJ    |
| 2003 | Jeannie Seaver, FL    | Tammie Jones, IN    |
| 2002 | Pamela Bell, WI       | Tara Davis, MI      |
| 2001 | Kim Shaw, DE          | Natasha Thomas, AB  |
| 2000 | Tammie Jones, IN      | Melanie Koger, NM   |
| 1999 | Tammie Jones, LA      | Sarah Ellerbee, UK  |
| 1998 | Kristi Carter, OK     | Julie Mason, KS     |
| 1997 | Holly Sholes, OK      | Debra Aarens, NV    |
| 1996 | Pamela Bell, WI       | Cindy Doty, WA      |
| 1995 | Lori Buendorf, MN     | Julie Mason, KS     |
| 1994 | Julie Mason, TX       | Karen Wroldson, MA  |
| 1993 | Kathy Holman, TX      | Timi Bloomberg, SD  |
| 1992 | Linda Stepanski, WI   | Ellen Sellers, NM   |

## Men's Grand Master Singles

|      | <u>Champion</u>     | Runner-Up             |
|------|---------------------|-----------------------|
| 2011 | Tony Robles, NY     | Shaun Wilkie, MD      |
| 2010 | Chris Melling, UK   | Shane Van Boening, SD |
| 2009 | Simon Pickering, BC | Shane Van Boening, SD |

| 2007 | Jason Kirkwood, MI         | Edwin Montal, AB   |
|------|----------------------------|--------------------|
| 2006 | Darren Appleton, UK        | Jason Kirkwood, MI |
| 2005 | David Alcaide Bermudez, ES | Jesse Bowman, IL   |

## Women's Grand Master Singles

|      | Champion              | Runner-Up           |
|------|-----------------------|---------------------|
| 2011 | Vivian Villarreal, TX | Brittany Bryant, ON |
| 2010 | Vivian Villarreal, TX | Kelly Fisher, NC    |
| 2009 | Yu Ram Cha, Korea     | Julia Gabriel, MO   |
| 2008 | Kelly Fisher, NC      | Bonnie Plowman, CO  |
| 2007 | Kristi Carter, NC     | Romana Dokovic, NY  |
| 2006 | Tammie Jones, IN      | Pamela Patton, WI   |
| 2005 | Joanne Ashton, AB     | Tammie Jones, IN    |

## Men's Senior Singles

|      | Champion             | Runner-Up              |
|------|----------------------|------------------------|
| 2011 | William Skinner, CO  | Bill McCoy, PA         |
| 2010 | Tom McGonagle, MA    | Shane Harvey, TX       |
| 2009 | Doc Rice, AZ         | Edward Borrego, CO     |
| 2008 | Timothy Joseph, ID   | Carl Sampson, NS       |
| 2007 | Carl Coffee, CO      | Patrick Schumacher, OR |
| 2006 | Horace Aughtry, PA   | William Hyde, TX       |
| 2005 | Gary Anderson, NE    | Bruce Patton, IL       |
| 2004 | Richard Magaro, PA   | David Datillo, CA      |
| 2003 | Lupe Rosas, MI       | Robert Gawthrop, MD    |
| 2002 | Jose Luis Cejudo, CA | Gary Wright, IL        |
| 2001 | Bobby Legg, MD       | Bob Strachan, AB       |
| 2000 | Joe Zaragoza, TX     | Gordon Peterson, IA    |
| 1999 | David Dattilo CA     | Judex James, , IL      |
| 1998 | Allen Stum, PA       | Joe Espindola, TX      |
| 1997 | Fred Guarino, NV     | Jim Norris, NC         |
| 1996 | Ken Boam. AB         | Bernard Rogoff, NV     |
| 1995 | John Abruzzo, IL     | Pete Lewis, IA         |
| 1994 | Bob Vanover, TX      | David Datillo, CA      |
| 1993 | John Gureckis, MA    | Bob Vanover, TX        |
| 1992 | Seco Varani, MN      | Fred Guarino, NV       |
| 1991 | Bob Vanover, TX      | Beau Zimmerman, PA     |
| 1990 | Jerry Priest, MO     | Bernard Rogoff, NV     |
| 1989 | Jerry Priest, MO     | Bob Vanover, TX        |
| 1988 | Seco Varani, MN      | Bob Keating, PA        |
| 1987 | Jerry Priest, MO     | Bob Keating, PA        |
| 1986 | Stanley Coscia, FL   | Harold Schnormeier     |
|      |                      |                        |

## Women's Senior Singles

|      | <u>Champion</u>       | Runner-Up            |
|------|-----------------------|----------------------|
| 2011 | Shawn Modelo, CA      | Lois Schmitt, AZ     |
| 2010 | Debbie Snook, CO      | Kim Anderson, ID     |
| 2009 | Sharon Russeau, MI    | Pamela Fletcher, NV  |
| 2008 | Holly Robinson, CA    | Cheryl Pritchard, NC |
| 2007 | Tommie Ann Keyser, MD | Nancy Kuhn, PA       |

| 2008 | Castee iK.Irk.twhod J.WTI | EvanyHAlb,oWdALA       |
|------|---------------------------|------------------------|
| 2005 | Varla Parks, CA           | Rosie Jensen, WA       |
| 2004 | Maryann McConnell, BC     | Barbara Hamilton, IL   |
| 2003 | Gisele Maurice, ON        | Becky Mowdy, WA        |
| 2002 | Varla Parks, CA           | Nancy St. Bernard, MI  |
| 2001 | Lauren Ward, CA           | Nancy Henkhaus, OK     |
| 2000 | Madelyn Roberts, AZ       | Caroline Jensen, WA    |
| 1999 | Marney Dupay, WA          | Clara Silvas, WA       |
| 1998 | Karen Wold, MN            | Linda Dick, WA         |
| 1997 | Jean Bartholomew, OR      | Lorraine Lilley, NV    |
| 1996 | Jean Bartholomew, OR      | Diane Piercy, CA       |
| 1995 | Lynn Reed, WI             | Sandra Chamberlain, OK |
| 1994 | Karen Wold, MN            | Penni Adrian, NM       |
| 1993 | Diane Piercy, CA          | Jean Bloomberg, SD     |
| 1992 | Lynn Reed, WI             | Charlene Edwards, CO   |
| 1991 | Karen Wold, MN            | Lynn Reed, WI          |
| 1990 | Jeri Engh, WI             | Op Wheeler,            |
| 1989 | Fern Reedy, MO            | Jean Bloomberg, SD     |
|      |                           |                        |

#### **Super Senior Singles**

|                                      | <u>Champion</u>   | Runner-Up  |
|--------------------------------------|---|--|
| 2011                                 | Bob Green, TX   | Bill Dunsmore, FL  |
| 2010                                 | Bob Oliver, AR  | Don Harp, CA   |
| 2009                                 | Jim Henry, TX   | Dago Huber, WY   |
| 2008                                 | Donald Harp, CA   | Randy Goettlicher, TX  |
| 2007                                 | Rodney Thompson, AZ   | Ellahue O'Rear, AR   |
| 2006                                 | Ellahue O'Rear, AR  | Donald Harp, CA  |
| 2005                                 | Louis Roybal, NM  | Clyde Bowles, WA   |
| 2004                                 | Clyde Bowles, WA  | Seco Varani, MN  |
| 2003                                 | Wally Schmidt, NV   | Chuck Dusbabek, CO   |
| 2002                                 | Don Harp, CA  | Clyde Bowles, WA   |
| 2001                                 | Wayne Fate, MI  | Monte Beghtol, MI  |
| 2006<br>2005<br>2004<br>2003<br>2002 | Ellahue O'Rear, AR<br>Louis Roybal, NM<br>Clyde Bowles, WA<br>Wally Schmidt, NV<br>Don Harp, CA | Donald Harp, CA<br>Clyde Bowles, WA<br>Seco Varani, MN<br>Chuck Dusbabek, CO<br>Clyde Bowles, WA |

#### **Open Scotch Doubles**

| ~1    |       |
|-------|-------|
| Cham  | nion  |
| Chain | PIUII |

|      | <u>Champion</u>                      |
|------|--------------------------------------|
| 2011 | Bernie Store/Jessie Renteria, AZ     |
| 2010 | Kim Sanders/Brian Sanders, TX        |
| 2009 | Dawn Fital/Kenneth Brisbon, MI       |
| 2008 | Susan Williams/Michael Williams, AZ  |
| 2007 | Stefanie Nakagawa/Butch Barba, CA    |
| 2006 | Caroline Pao/William Reuben, NY      |
| 2005 | Kristin Werner, MO/Lars Vardaman, II |
| 2004 | Phyllis Fernandez/Harold Prine, WA   |
| 2003 | Dawn Spencer/Ronald O'Meara, IA      |
| 2002 | Joyce Wheeler/David Holmes, IA       |
| 2001 | Gloria McClellan/Greg Cairns, AB     |
| 2000 | Andrea Wilson/Larry Wilson, MI       |
| 1999 | Kathy Homan/James Cornell, MI        |
| 1998 | Olivia Jackson/Brett Smith, AZ       |
| 1997 | Julie Schultz/Jeff Sergent, IL       |
| 1996 | Joanne Honeycutt/Alex Pernas, NV     |
|      |                                      |

1993 Ramona Biddle/Louis Roybal, NM 1992 Janey Finn/Pete Lewis, IA 1991 Bonnie Coats/Mark Coates, OK

#### **Master Scotch Doubles**

#### Champion

- 2011 Dana Aft/John Maikke, GA
- 2010 Veronica Menard/Francis Crevier, QC
- Elisabeth Ford/Marc Vidal-Claremunt, NY 2009
- 2008 Jessica Frideres/Chad Vilmont, IA
- 2007 Marylou Waak/Anthony Vincent, WI
- 2006
- Amy Latzko/Ike Runnels, IL Amy Latzko, Jeff Sergent, IL 2005
- 2004 Rhonda Pierce/John Gabriel, OK
- Cathy Vanover/Paul Guernsey, TX 2003
- 2002 Linda Meyer, OK/Cliff Brown, KS
- Angelina Paglia/Scott Frost, AZ 2001
- 2000 Kathy Moon/Jeff Sergent, IL
- 1999
- Cathy Vanover/TJ Davis, TX
- 1998 Cindy Doty/David Rhodes, WA
- J. Hager Jr./J Walter, TX 1997
- 1996 June Hager-Walter/Paul Guernsey, TX

#### Men's/Mixed Open Teams

## Women's Open Teams

|      | Champion                        | Champion                    |
|------|---------------------------------|-----------------------------|
| 2011 | Off Constantly II, IL           | T's Bar, CO                 |
| 2010 | Who Needs a Billiard Coach?, MN | We've Got the Runs, TX      |
| 2009 | Hustlin, IL                     | Kiss of Death, NY           |
| 2008 | Hustlin, MI                     | Kitty's Bad Cats, AZ        |
| 2007 | Money Shot, IL                  | Thirsty Whale, OH           |
| 2006 | Strateagery, CO                 | Cuetees, NV                 |
| 2005 | Chicago So Don't Ask, IL        | Hot Sa-Aus, TX              |
| 2004 | Smooth Operation, CA            | City Light Gate Keepers, WA |
| 2003 | Woody's Wizards, BC             | California Cue-T's, CA      |
| 2002 | Spain I, ES                     | Island Girls, NF            |
| 2001 | Wood Slivers, BC                | Chicaros Ladies, TX         |
| 2000 | Spain Team I, ES                | Pappy's, AZ                 |
| 1999 | Ritchie's of Chicago, IL        | Brass Bell, VA              |
| 1998 | Main Event Chalk Talk, MN       | Dealers Choice, NV          |
| 1997 | Vancouver Canadians, BC         | Not Bad For Girls, BC       |
| 1996 | Tips and Taps, ND               | Rum Runner #2, NV           |
| 1995 | Vegas Bound Strokers, NM        | Rough Riders, WI            |
| 1994 | Crown Billiards, MN             | The Lady Killers, OK        |
| 1993 | Stinky's Dream Team, AB         | Lucky Ladys, PA             |
| 1992 | Lassiters, IA                   | Lucky Ladies, TX            |
| 1991 | Players, TX                     | Cue-T's, WI                 |
| 1990 | Black Sticks, TX                | 8-Ball Express, SD          |
| 1989 | Black Sticks, TX                | 8-Ball Express, SD          |
| 1988 | Mongo Murph's, ON               | Great American Girls, CA    |
| 1987 | Jackson All Stars, TX           | Lefty's +, CA               |
| 1996 | MaMawger/Bob Vanover, TX        | Leisure Club, AZ            |

| OFFICIAL RULES OF THE BCA POOL LEAGUE  |  |  |
|--|--|--|
| Stanlite Aonold STeXen Hayes, WI<br>Green Acres, TX<br>Mike's Lounge, PA   | Gold Nugget, TX<br>North Star, CA<br>Richard's, MI   |  |
| The Wizards, CO<br>Tam O'Shanter, CO   | Richard's, MI<br>Burt's Girls, CO  |  |
| Tam O'Shanter, CO<br>Tam O'Shanter, CO   | Burt's Girls, CO<br>Wheel Inn, MT  |  |
| Men's/Mixed Advanced Teams   | Women's Advanced/Master Teams  |  |
| <u>Champion</u><br>Riverside Gators, PA  | <u>Champion</u><br>Domin8ers, IL   |  |
| Men's/Mixed Master Teams   | Women's Master Teams   |  |
| Champion Flip Flops, OK Portugal Masters, PT The Stooges Metro, MN Metro, MN Pour House, IL Young Guns, IL Table Shakers, TX The Greene Machine, AB Ritchie's of Chicago, IL Pour House, WI Billiard Street Mavericks, MN Ten Mex Tornados, TX The Machine, AB Pour House, IL Cue Can Do, IL The Dream Team, AB Hall of Fame Billiards, IL Hall of Fame Billiards, IL Hall of Fame Billiards, IL The Crunch Bunch, TX Black Stix. TX | Champion No event Magoo's Masters, OK NPL Chix, WA Never Mistresses, IL New York Dolls, NY Slightly Competitive, CO Mile High Masters, CO Back for More, AB Can-Am Road Runners, MI Mudhoney, NY Fox Force Five, BC Sherlock Holmes— It's Even Better, AB JDD's Klipsch, CO Ya Whatever, AB Chix With Stix, WI Galtier Midwest Masters, MN JDD's-Justice, CO Rusty's Lucky Ladies, TX No event before 1994   |  |
|  | Btanhite Nonogh'STeXen Hayes, WI Green Acres, TX Mike's Lounge, PA The Wizards, CO Tam O'Shanter, CO Tam O'Shanter, CO Tam O'Shanter, CO Tam O'Shanter, CO  Men's/Mixed Advanced Teams  Champion Riverside Gators, PA  Men's/Mixed Master Teams  Champion Flip Flops, OK Portugal Masters, PT The Stooges Metro, MN Metro, MN Pour House, IL Young Guns, IL Table Shakers, TX The Greene Machine, AB Ritchie's of Chicago, IL Pour House, WI Billiard Street Mavericks, MN Ten Mex Tornados, TX The Machine, AB Pour House, IL Cue Can Do, IL The Dream Team, AB Hall of Fame Billiards, IL Hall of Fame Billiards, IL |  |

## Men's/Mixed Trophy Teams

## Women's Trophy Teams

|      | Champion                  | Champion               |
|------|---------------------------|------------------------|
| 2011 | Dub Club, ID              | Group Therapy, TX      |
| 2010 | Rack Pack, MI             | Pocket Aces, CA        |
| 2009 | GJ Boys, MI               | Pine Street Ladies, CA |
| 2008 | 5 \$ticks Will Travel, MI | Toucan Stroke, FL      |
| 2007 | Blues Crew II, GA         | Tou Can Play, FL       |
| 2006 | Harms Way, IL             | Sharkbait, ON          |
| 2005 | Wild Kats, AB             | Worm Burners, MN       |
| 2004 | Thelma's Rebels, WV       | Texas Angels, TX       |
| 2003 | The Blues Crew, GA        | Twisted Sisters, TX    |
| 2002 | OBYB, BC                  | Teachers#5, MO         |
| 2001 | Snooker John's #2, MO     | Attitude Adjusters, IN |
| 2000 | Over the Hill Gang, MO    | Hot Tamales, GA        |

| 1998 | Last Chance, IL   | Finders Keepers, IL  |
|------|-------------------|----------------------|
| 1997 | Slims Phil, TX    | Westford Whips, ON   |
| 1996 | K&S Billiards, IL | Texas Draw, TX       |
| 1995 | Demmas III, IL    | Battlin' Bitches, IL |

## 9-Ball Challenge

|      | <u>Champion</u>    | Runner-Up             |
|------|--------------------|-----------------------|
| 2011 | Chip Compton, OK   | Jason Kirkwood, MI    |
| 2010 | Chris Melling, UK  | Brian Gregg, IN       |
| 2009 | Tyler Edey, AB     | Mitch Ellerman, AZ    |
| 2008 | Tyler Edey, AB     | Demitrius Jelatis, MN |
| 2007 | Beau Runningen, MN | Tyler Edey, AB        |

## Open Artistic Pool

| <u>Champion</u>               | Runner-Up         |
|-------------------------------|-------------------|
| 2011(I) Kenny Tran, KY        | Danny Gokhul, GB  |
| 2011(II)Monica Snitily, NY    | Wendell Moser, TX |
| 2010(I) Darrell, Stephens, AB | Mark Ford, MD     |
| 2010(II)Buddy Eick, OK        | Tim Tomjun, MN    |
| 2009(I) Jason Kane, NY        | Nik Bolin, IL     |
| 2009(II)Buddy Eick, OK        | Butch Barba, CA   |
| 2008 Jason Kane, NY           | Josh Ulrich, CA   |
| 2007 Rusty Jackson, CA        | Buddy Eick, OK    |

## Men's Artistic Pool

|      | <u>Champion</u>    | Runner-Up          |
|------|--------------------|--------------------|
| 2006 | Craig Powers, WI   | Terrence Zagar, WI |
| 2005 | Buddy Eick, OK     | Shayne Marrow, WV  |
| 2004 | Hani Kamany, CA    | Nate Bryant, GA    |
| 2003 | Mark Dimick, OK    | Jeremy Seaman, MI  |
| 2002 | Mark Dimick, OK    | Jason Budrow, NY   |
| 2001 | Jason Kane, NY     | Buddy Eick, OK     |
| 2000 | Mark Dimick, OK    | Milt Highlands, PA |
| 1999 | Jason Kane, NY     | Jason Budrow, NY   |
| 1998 | Jason Kane, NY     | Chris Flavin, AR   |
| 1997 | Ben Alloggio, TX   | John James, AR     |
| 1996 | Paul Blanchard, LA | Mark Dimick, OK    |
| 1995 | Mark Dimick, OK    | Dan Henley, WA     |
| 1994 | Joe Shirley, TX    | Rob Lundrign, NF   |
| 1993 | Craig Powers, WI   | Mark Dimick, OK    |

## Women's Artistic Pool

|      | <u>Champion</u>       | Runner-Up           |
|------|-----------------------|---------------------|
| 2006 | Victoria Rose, BC     | Connie Jerome, MI   |
| 2005 | Susie Miller, CA      | Linda Carter, WA    |
| 2004 | Judy Malm, AZ         | Karen Lincoln, KS   |
| 2003 | Jackie Broadhurst, CO | Marissa Hallett, NM |
| 2002 | Martha Hartsell, OR   | Susie Miller, CA    |
| 2001 | Jennifer Barretta, NY | Ginger Alloggio, TX |
| 1999 | Eights and Aces, IL   | The Edge, ON        |

## Men's Speed Pool I

|      | Champion                   | Runner-Up                  |
|------|----------------------------|----------------------------|
| 2008 | Alfredo Correia, ES        | Tony Heffner, IA           |
| 2007 | Francisco Diaz Pizarro, ES | Scott Tollefson, CO        |
| 2006 | Scott Tollefson, CO        | James Davis Jr., TX        |
| 2005 | David Alcaide Bermudez, ES | Shayne Marrow, WV          |
| 2004 | Josh Silva, AB             | Samuel Prieto, ES          |
| 2003 | Jason Kane, NY             | Josh Harris                |
| 2002 | Francisco Diaz Pizarro, ES | Jason Kane, NY             |
| 2001 | Dave Martin, AB            | Francisco Diaz Pizarro, ES |
| 2000 | Francisco Diaz Pizarro, ES | Jason Kane, NY             |

## Women's Speed Pool I

|      | <u>Champion</u>    | Runner-Up              |
|------|--------------------|------------------------|
| 2007 | Regan Hoko, AB     | Marcia Hanifee, MD     |
| 2006 | Lori Buendorf, CA  | Jacqueline Herrera, IL |
| 2005 | Tracy Cantrell, OH | Susie Miller, CA       |
| 2004 | Kelly Fisher, NJ   | Bev Ashton, AB         |
| 2003 | Dee McGrath, IL    | Marissa Hallett        |
| 2002 | Bev Ashton, AB     | Pam Bell, WI           |
| 2001 | Candie Madsen, ID  | Lauren Ward, CA        |
| 2000 | Romana Dokovic, NY | Dolores Granados, ES   |

## Men's Speed Pool II

| <u>Champion</u>           | <u>Runner-Up</u>   |
|---------------------------|--|
| Jason Kane, NY            | Jarrod Frideres, IA  |
| Jason Kane, NY            | Mike Banks, MO   |
| Ivan Nunez Perez, ES      | Antonio Martinez Martinez, ES  |
| Jason Kane, NY            | James Davis Jr., TX  |
| Jason Kane, NY            | Alfredo Correia, PO  |
| Scott Tollefson, CO       | Tyler Edey, AB   |
| Alaine Boutin, BC         | Dave Martin, AB  |
| Samir Kaddur Mohammud, ML | Robert Winter, CO  |
| Jason Kane, NY            | Francisco Diaz Pizarro, ES   |
|                           | Jason Kane, NY Jason Kane, NY Ivan Nunez Perez, ES Jason Kane, NY Jason Kane, NY Scott Tollefson, CO Alaine Boutin, BC Samir Kaddur Mohammud, ML |

## Women's Speed Pool II

|      | Champion              | Runner-Up             |
|------|-----------------------|-----------------------|
| 2008 | Jessica Frideres, IA  | Cha Calishar, IA      |
| 2007 | Lauren Whelan, NY     | Linda Ikefuji         |
| 2006 | Results not available | Connie Jerome, MI     |
| 2005 | Results not available | Linda Carter, WA      |
| 2004 | Results not available | Results not available |
| 2003 | Laura Lo, CO          | Gloria McClellan, BC  |
| 2002 | Susie Miller, CA      | Gloria McClellan, BC  |
| 2001 | Results not available | Laura Lo, CO          |
| 2000 | Ellie Chang, NY       | Dolores Granados, ES  |

## **BCAPL NATIONAL 9-BALL CHAMPIONSHIP**

#### Men's Open Singles

|      | <u>Champion</u>    | Runner-Up           |
|------|--------------------|---------------------|
| 2011 | Michael Miller, PA | Jordan Grubb, WV    |
| 2006 | Brian White, SC    | Billy Peay, KY      |
| 2005 | Lance Salazar, CA  | Stan Tourangeau, BC |
| 2004 | Dickie Renk, CA    | Larry Wilson, BC    |

#### Women's Open Singles

|      | <u>Champion</u>    | Runner-Up              |
|------|--------------------|------------------------|
| 2011 | Sandra Badger, AB  | Michele Li, NJ         |
| 2006 | Diana Minor, FL    | Jacqueline Herrera, IL |
| 2005 | Sammy Diep, CO     | Connie Williams, OK    |
| 2004 | Rebecca Wagner, IL | Lori Buendorf, CA      |

#### Men's/Mixed Teams

|      | Champion               | Runner-Up         |
|------|------------------------|-------------------|
| 2011 | Abracadabra, OR        | Curse of Zeno, FL |
| 2006 | Regency Nightmares, OK | Smokin Chicos, ON |
| 2005 | The Corporation, TX    | Hit and Run, CA   |
| 2004 | Jerry's, NV            | Greenfields, CO   |

#### Women's Teams

|      | Champion                 | Runner-Up                      |
|------|--------------------------|--------------------------------|
| 2011 | Finders Keepers, IL      | Vegas Billiard Buzz, NV        |
| 2006 | Thirsty Whale Ladies, OH | The Young and the Restless, WI |
| 2005 | The Missing Chink, NV    | Happy Bunnies, CA              |
| 2004 | Poultry Power, IL        | Midway Bar and Grill, OR       |

No events in 2007-2010

#### **Open Scotch Doubles**

|      | Champion                             |
|------|--------------------------------------|
|      | Runner-Up                            |
| 2006 | Kelly Dyer/Tim Chambers, OH          |
|      | Angie Voorhees/Michael Dunklin, IL   |
| 2005 | Elizabeth Cole, WA/Glen Atwell, OR   |
|      | Sammy Diep/Chisolm Woodson, CO       |
| 2004 | Orietta Strickland/Bert Kinister, TX |
|      | Anita McMahon/David McMahon, ON      |

## U.S. OPEN ONE POCKET CHAMPIONSHIP

|      | Champion    | Runner-Up     |
|------|-------------|---------------|
| 2011 | Efren Reyes | Chris Gentile |
| 2007 | Tony Chohan | Gabe Owen     |
| 2006 | Nick Vita   | Shawn Putnam  |
| 2005 | Scott Frost | Gabe Owen     |

2004 Cliff Joyner

Shannon Daulton

| 2000 | Efren Reyes   | Larry Nevel    |
|------|---------------|----------------|
| 1999 | Cliff Joyner  | Larry Nevel    |
| 1998 | Jeremy Jones  | Jeff Carter    |
| 1997 | Leil Gay      | Jayme Goodwin  |
| 1996 | Jayme Goodwin | Jose Parica    |
| 1994 | Cliff Joyner  | Bill Incardona |

No event in 1995, 2001-2003, 2008-2010

#### U.S. OPEN BANK POOL CHAMPIONSHIP

|      | Champion        | Runner-Up      |
|------|-----------------|----------------|
| 2007 | John Brumback   | Jason Miller   |
| 2006 | John Brumback   | Gerald Reichle |
| 2005 | Shannon Daulton | Brandon Shuff  |
| 2004 | Shannon Daulton | Marco Marquez  |

## U.S. OPEN 10 BALL CHAMPIONSHIP

|      | <u>Champion</u>   | Runner-Up              |
|------|-------------------|------------------------|
| 2011 | Shane Van Boening | David Alcaide Bermudez |
| 2010 | Lee Van Corteza   | Lo Li-Wen              |
| 2007 | Huidji See        | Louis Ulrich           |
| 2006 | Will Bilbrey      | Adam Smith             |
| 2005 | David Dattilo     | Danny Medina           |
| 2004 | Cliff Joyner      | Scott Tollefson        |

No event in 2008-2009

## U.S. OPEN 14.1 CHAMPIONSHIP

|      | <u>Champion</u> | Runner-Up |
|------|-----------------|-----------|
| 2007 | Rafael Martinez | Gahe Owen |

## **DERBY CITY CLASSIC**

#### 9-Ball

|      | <u>Champion</u>   | Runner-Up            |
|------|-------------------|----------------------|
| 2012 | Shane Van Boening | Stevie Moore         |
| 2011 | Dennis Orcollo    | Shane Van Boening    |
| 2010 | Efren Reyes       | Rodney Morris        |
| 2009 | Shane Van Boening | Lee Vann Corteza     |
| 2008 | Ralf Souquet      | Francisco Bustamanto |
| 2007 | Niels Feijen      | Rodolfo Luat         |
| 2006 | Ralf Souquet      | Rodolfo Luat         |
| 2005 | Efren Reyes       | James Barakas        |
| 2004 | Ralf Souquet      | Efren Reyes          |
| 2003 | Shannon Daulton   | Max Eberle           |
| 2002 | Mika Immonen      | Buddy Hall           |
| 2001 | Shannon Daulton   | Mika Immonen         |
| 2000 | George San Souci  | Dee Adkins           |
| 1999 | Troy Frank        | Efren Reyes          |
|      |                   |                      |

## One Pocket

| 2012 | Champion<br>Champion | Runner-Up       |
|------|----------------------|-----------------|
|      | Shane Van Boening    | Joseph Gray     |
| 2011 | Shane Van Boening    | Earl Strickland |
| 2010 | Scott Frost          | Sylver Ochoa    |
| 2009 | John Schmidt         | Scott Frost     |
| 2008 | Gabe Owen            | Larry Nevel     |
| 2007 | Efren Reyes          | Cliff Joyner    |
| 2006 | Efren Reyes          | Jason Miller    |
| 2005 | Efren Reyes          | Corey Deuel     |
| 2004 | Efren Reyes          | Marco Marquez   |
| 2003 | Jose Parica          | Larry Nevel     |
| 2002 | Cliff Joyner         | Jose Parica     |
| 2001 | Buddy Hall           | John Hager, Jr. |
| 2000 | Nick Varner          | Rafael Martinez |
| 1999 | Efren Reyes          | Tang Hoa        |

#### 9-Ball Banks

|      | Champion        | Runner-Up         |
|------|-----------------|-------------------|
| 2012 | John Morra      | Shane Van Boening |
| 2011 | Alex Pagulayan  | Ronato Alcano     |
| 2010 | John Brumback   | Efren Reyes       |
| 2009 | John Brumback   | Rodolfo Luat      |
| 2008 | Larry Price     | Sylver Ochoa      |
| 2007 | Stevie Moore    | Efren Reyes       |
| 2006 | Jason Miller    | Jason Kirkwood    |
| 2005 | David Matlock   | John Brumback     |
| 2004 | Jason Miller    | John Brumback     |
| 2003 | Danny Harriman  | Steve McAninch    |
| 2002 | Larry Price     | Louis D'Marco     |
| 2001 | Jose Parica     | Glen Rogers       |
| 2000 | Shannon Daulton | Whitey Stephenson |
| 1999 | Nick Varner     | Tony Coleman      |

## Master of the Table

|      | <u>Champion</u>      | Runner-Up         |
|------|----------------------|-------------------|
| 2012 | Shane Van Boening    | John Morra        |
| 2011 | Shane Van Boening    | Alex Pagulayan    |
| 2010 | Efren Reyes          | John Brumback     |
| 2009 | John Brumback        | Johnathan Pinegar |
| 2008 | Francisco Bustamante | Gabe Owen         |
| 2007 | Efren Reyes          | Rodolfo Luat      |
| 2006 | Jason Miller         | Efren Reyes       |
| 2005 | Efren Reyes          | David Matlock     |
| 2004 | Efren Reyes          | Ralf Souquet      |
| 2003 | Larry Nevel          | Jose Parica       |
| 2002 | Jose Parica          | Dee Adkins        |
| 2001 | Shannon Daulton      | Jose Parica       |
| 2000 | Dee Adkins           | Shannon Daulton   |
| 1999 | Efren Reyes          | Nick Varner       |
|      |                      |                   |

## **U.S. OPEN 9-BALL CHAMPIONSHIP**

| 2011 | Darren Appleton   | 1993 | Earl Strickland |
|------|-------------------|------|-----------------|
| 2010 | Darren Appleton   | 1992 | Tommy Kennedy   |
| 2009 | Mika Immonen      | 1991 | Buddy Hall      |
| 2008 | Mika Immonen      | 1990 | Nick Varner     |
| 2007 | Shane Van Boening | 1989 | Nick Varner     |
| 2006 | John Schmidt      | 1988 | Mike Lebron     |
| 2005 | Alex Pagulayan    | 1987 | Earl Strickland |
| 2004 | Gabe Owen         | 1986 | David Howard    |
| 2003 | Jeremy Jones      | 1985 | Jimmy Reid      |
| 2002 | Ralf Souquet      | 1984 | Earl Strickland |
| 2001 | Corey Deuel       | 1983 | Mike Sigel      |
| 2000 | Earl Strickland   | 1982 | David Howard    |
| 1999 | Johnny Archer     | 1981 | Allen Hopkins   |
| 1998 | Buddy Hall        | 1980 | Mike Sigel      |
| 1997 | Earl Strickland   | 1979 | Louie Roberts   |
| 1996 | Rodney Morris     | 1978 | Steve Mizerak   |
| 1995 | Reed Pierce       | 1977 | Allen Hopkins   |
| 1994 | Efren Reyes       | 1976 | Mike Sigel      |
|      |                   |      |                 |

## BCA OPEN / enjoypool.com / generationpool.com 9-BALL CHAMPIONSHIPS

#### Men's

|      | Champion         | Runner-Up            |
|------|------------------|----------------------|
| 2008 | Jeremy Jones     | Ronnie Wiseman       |
| 2007 | Dennis Orcollo   | Shane Van Boening    |
| 2006 | Ralf Souquet     | Johnny Archer        |
| 2005 | Thorsten Hohmann | Johnny Archer        |
| 2004 | Tony Robles      | Santos Sambajon      |
| 2003 | Ralf Souquet     | Francisco Bustamante |
| 2002 | Charlie Williams | Tony Robles          |
| 2001 | Corey Deuel      | Jose Parica          |
| 2000 | Johnny Archer    | George San Souci     |
| 1999 | George San Souci | Jeremy Jones         |

#### Women's

|      | Champion         | Runner-Up        |
|------|------------------|------------------|
| 2008 | Xiaoting Pan     | Ga Young Kim     |
| 2007 | Karen Corr       | Allison Fisher   |
| 2006 | Jasmin Ouschan   | Allison Fisher   |
| 2005 | Allison Fisher   | Karen Corr       |
| 2004 | Karen Corr       | Allison Fisher   |
| 2003 | Karen Corr       | Allison Fisher   |
| 2002 | Karen Corr       | Vivian Villareal |
| 2001 | Jeanette Lee     | Karen Corr       |
| 2000 | Gerda Hofstatter | Allison Fisher   |
| 1999 | Allison Fisher   | Gerda Hofstatter |
|      |                  |                  |